JSC OGK-2 ANNUAL REPORT

2018

This 2018 annual report (hereinafter referred to as the "Annual Report") has been prepared using information available to Joint Stock Company "Second Wholesale Power Market Generating Company" (hereinafter, OGK-2, or the Company) at the moment of its preparation. Some statements included in this Annual Report of the Company are statements including forecasts for future events.

Words such as "plans", "will be", "expected", "will take place", "estimates", "will total", "will occur", and the like are forecasting by nature. Investors should not fully rely on the estimates and forecasts as they imply a risk of contradiction to reality. For this reason, the Company warns that the actual results or course of any events may significantly differ from forecast statements included in this annual report.

Except as otherwise set forth in the applicable laws, the Company does not undertake to revise or confirm any expectations and estimates or publish updates and changes of forecast statements of the annual report resulting from any subsequent events or availability of new information.

Information about the Company's management staff is provided pursuant to Federal Law No. 152-FZ *On Personal Data* dated July 27, 2006.

Table of Contents

	RESS BY CHAIRMANOF THE BOARD OF DIRECTORS OF JSC OGK- CTOR GENERAL OF GAZPROM ENERGOHOLDING LLC	2 ,
ADDR	RESS BY THE MANAGING DIRECTOR OF JSC OGK-2	7
1. IN	FORMATION ABOUT THE COMPANY	8
1.1.	Business Model	15
1.2.	Key Events	17
1.3.	Organizational Structure	19
1.4.	Industry Overview	23
1.5.	Competitive Overview	30
2. DI	EVELOPMENT PRIORITIES	39
2.1.	Company's Mission and Development Priorities	39
2.2.	Facility Modernization Prospects for 2022 to 2031	4:
2.3.	Project Efficiency	42
2.4.	Key Performance Indicators	43
2.5.	Investment Program	45
2.6.	Innovative Development	45
2.7.	Information Technology	49
3. C	OMPANY'S PERFORMANCE	50
3.1.	Operating indicators	50
3.2.	Financial results (IFRS)	57
3.3.	Financial results (RAS)	64
4. SI	USTAINABLE DEVELOPMENT	67
4.1.	Corporate values	67
4.2.	Stakeholders	68
4.3.	Approaches to Sustainable Development Management	70
4.4.	Environmental Protection	73
4.5.	Human Capital	76
4.6.	Social Partnership	83
4.7.	Supply Chain	82
4.8.	Relations with Suppliers	84
5. RI	SK MANAGEMENT	86
5.1.	Corporate Risk Management System	86
5.2.	OGK-2 Risks and Their Importance	89
6. C	ORPORATE GOVERNANCE	95
6.1.	Principles of Corporate Governance	96
6.2.	OGK-2 Corporate Governance Improvements in 2018 and Plans for 2019	98

JSC OGK-2 ANNUAL REPORT | 2018

6.3.	Accessment of Compliance with the Cornerate Covernance Principles	98
	Assessment of Compliance with the Corporate Governance Principles	
6.4.	Corporate Governance Structure	100
6.5.	Remuneration and Incentives	126
6.6.	Conflict of Interest Prevention and Settlement Policy	129
6.7.	Anticorruption Policy	130
7. SH	AREHOLDER VALUE GENERATION	131
LIST C	OF ANNEXES	140

Address by Chairman of the Board of Directors of JSC OGK-2, Director General of Gazprom Energoholding LLC

Dear shareholders,

In June 2018, the Board of Directors of JSC Gazprom approved the Electric Power Industry Strategy for 2018–2027. The Strategy sets forth the key goal for the industry, which is to keep the profits growing stably while reliably providing power to consumers. To accomplish this, the Group's companies will continue to pursue their comprehensive efforts, which include further modernization of equipment coupled with the decommissioning of inefficient capacities.

2018 saw record-breaking financial indicators from JSC OGK-2. The Company's net profit exceeded 11 billion rubles, which is a 67% increase YoY. This was mostly attributable to the attained reduction in operating costs, which was partly thanks to improving the operational efficiency by optimizing the "older" capacities. 23.4% of power was generated in 2018 by the units commissioned under Capacity Supply Agreements, an increase from 16.4% of 2017.

It is JSC OGK-2 that shall meet the investment obligations of Group Gazprom Energoholding under the CSA Program. The construction of the first unit at the Program's last facility, Groznenskaya TPP, was completed in 2018. The power plant will be fully launched in 2019 as the second unit is commissioned. When constructing the station, emphasis was made on implementing process systems and kits from Russian manufacturers. Those include relay protection and automation systems, dry fan cooling towers, flue-gas stacks with emission monitoring systems, gas preparation and chemical water treatment facilities, various electrotechnical elements of power distribution packages, etc. Involvement of, and support from, Russian manufacturers helped reduce the costs of investment projects as well as the operating costs.

Groznenskaya TPP will cover the power deficit in the Chechen Republic and significantly reduce the power deficit at maximum load to stabilize the operations in the South East part of the Southern United Power System (UPS).

The Company seeks to further modernize its equipment and to improving its operational efficiency.

Fitch and RAEX ranked the Company as one of Russia's major electric power companies, which confirmed its favorable standings as of 2018.

The Company continues to take every effort to reduce environmental impact. Prioritizing the use of state-of-the-art equipment helped JSC OGK-2 considerably improve its environmental performance.

Dear shareholders!

Gazprom Energoholding Group seeks sustainable and efficient development of JSC OGK-2 in the interests of all shareholders. I am sure that the managers' and the Board of Directors' joint shareholder-supported efforts will further contribute to the Company's success and rising margin of profits.

Denis Fedorov

Chairman of the OGK-2 Board of Directors Director General of Gazprom Energoholding LLC, the managing organization of JSC OGK-2

Address by the Managing Director of JSC OGK-2

Dear shareholders,

We are glad to present the Company's 2018 Annual Report.

The Company's managers seek to turn the entire staff's efforts into an ever more impactful factor of production performance and further development.

The Company's last year was marked by significant progress in the attainment of all strategic goals. What the Company has always sought are highly reliable power-plant operations, search for, and furtherance of, new points of growth, better capitalization and profitability. The steps the Company takes are to improve its investment attractiveness and to ensure long-term sustainable growth.

Decent results are already at hand, but it does not stop there. What was achieved over the reporting year now enables us to implement new promising projects that will define the Company's future and help consolidate its ranking as one of Russia's major power-generating companies.

Systematic development and better corporate governance, as well as constructive feedback from shareholders have always been in the focus of the Company.

We are currently taking every effort to further develop and implement digital technologies. Pursuant to the digitalization plans, the Company trains its staff to improve the power plant performance and reliability, to enhance the occupational safety, and to get higher-quality repair scheduling and procedures in place.

Most of all, the managers seek to reinforce the attained financial and operating performance, to pursue the Company's technological furtherance, and to make it even more attractive for investors.

Artyom Semikolenov,

Managing Director of JSC OGK-2

1. Information About the Company

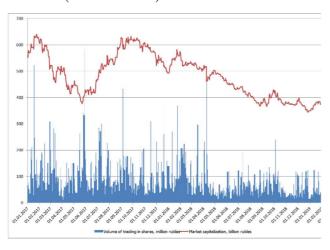
OGK-2 is one of Russia's largest power generating companies.

Its installed electric capacity totals 18,828 MW;

Installed heat capacity totals 3,934 Gcal/h;

It produces 6% of the total power produced by Russia's thermal power plants;

OGK-2 Share Trade Dynamics at MICEX (ticker OGKB)



As at December 31, 2018:

market capitalization of 43.83 billion rubles;

dividend yield (DY) of 3.8%;

P/E - 4.2; EPS - 0.08;

EV / EBITDA - 2.8

Competitive Advantages:

- one of Russia's largest thermal power generating companies;
- has a range of generating equipment that features a high degree of relevance (thus ensuring reliable power supply), a wide power control range, and high-speed load setting and resetting, which maximizes the capacity of these power plants and improves adherence to the consumption schedule;
- the power plant equipment enables the Company to provide reliability services. Besides, the Company operates power plants running on different fuels;
- some of the OGK-2 power plans are the backbone plants in the free-exchange zones;
- there is room for power plant efficiency enhancements;
- ability to diversify the fuel balance and optimize it to better suit the fuel market situation.

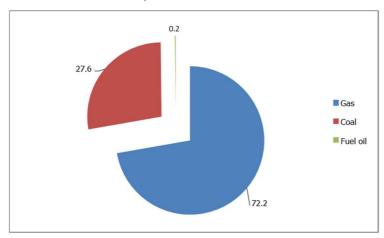
Development Prospects:

- the Company has stable revenue from its Capacity Supply Agreements (CSA).
- the Company continually upgrades its equipment and makes its electricity generation ever more reliable and efficient, which is partly due to participation in the National Modernization Program approved by the Government of the Russian Federation on March 3, 2019.

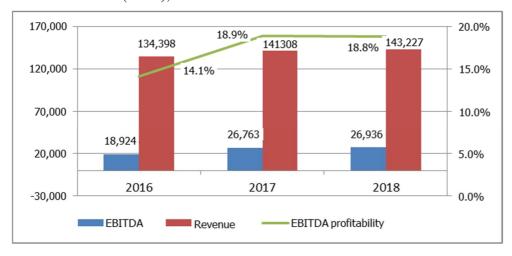
- the Company is expanding its geographical footprint under the program to construct and commission new facilities in the Chechen Republic, with the Groznenskaya TPP Unit 2 to be commissioned in July 2019.
- coast optimization as a part of the Program to Improve Operating Efficiency and Reduce Expenses;
- parametric optimization of the generating equipment.

Key Performance Indicators

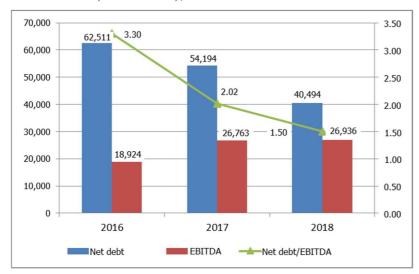
Fuel balance in 2018, %



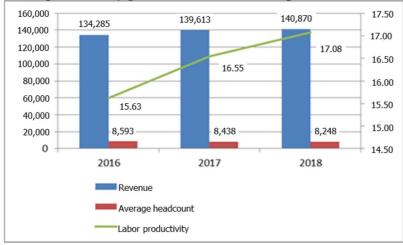
Financial results (IFRS), million rubles



Debt burden (under IFRS), million rubles



Labor productivity per RAS, million rubles/pers.



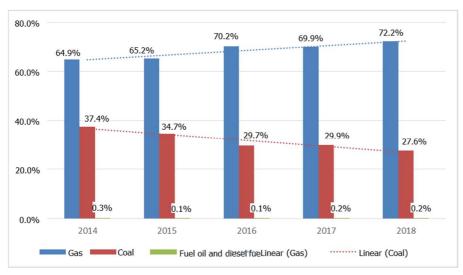
Topical Spreads

1. Breaking the Records

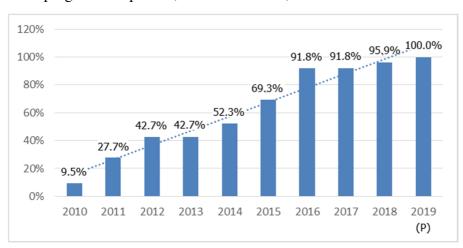
Since 2010, the Company has commissioned 4,220 MW in new capacities under its New Facilities Construction and Commissioning Programs as part of the Capacity Supply Agreements ("the CSA"). The last facility to be commissioned under the CSA program is the 180-MW second unit at Groznenskaya TPP being constructed by the Gazprom Group; the unit is to be commissioned in 2019.

Completing the major modernization program improved the performance of power plants, manifesting as reduced fuel consumption and specific emissions; this raised the stable revenues from CSA facilities, which guarantees return on investments and enhances the Company's capitalization.

Fuel Balance



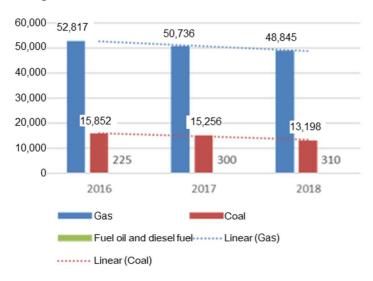
CSA program completion, cumulative total, %



Period of capacity supply under CSA to newly constructed and modernized facilities

	Generating							•			Years									
Power Plant	Facility	2010	2011	2012	2013	2014	2015	2016	2017	2018	2019	2020	2021	2022	2023	2024	2025	2026	2027	2028
Ryazanskaya GRES	CCGT-420																			
Ryazanskaya GRES	STU-330																			
Kirishskaya GRES	CCGT -800																			
Adlerskaya TPP	CCGT -180																			
Adlerskaya TPP	CCGT -180																			
Cherepovetskaya GRES	CCGT -420																			
Serovskaya GRES	CCGT -420																			
Novocherkasskaya GRES	CCGT -330																			
Troitskaya GRES	CCGT -660																			
Groznenskaya TPP	CCGT -180																			
			Validity	of CSA o	capacity	rates								Reporti	ng period	I				

Fuel expenses, million rubles



2. New Technologies for New Opportunities

As part of the CSA program, 6 CCGTs have been installed, which have an efficiency of 50% (cf. 35% efficiency of autonomous steam-turbine units and 28% efficiency of gas-turbine units).

Combined-cycle gas-turbine units considerable reduce fuel consumption per unit of electricity output, from 360 tons of reference fuel in standard steam turbines to 235 trf, which reduces the harmful atmospheric emissions.

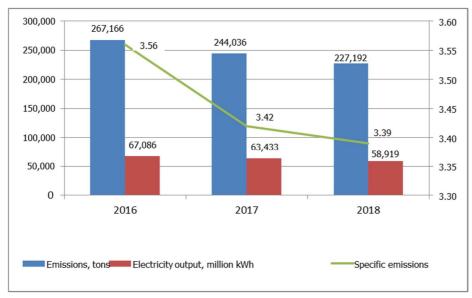
3. Prioritizing Sustainable Development

The activities of OGK-2 are directly linked to the use of natural resource and have an environmental impact. This is why the Company does its best to minimize the environmental damage it causes and allocates considerable funding for the activities in this field.

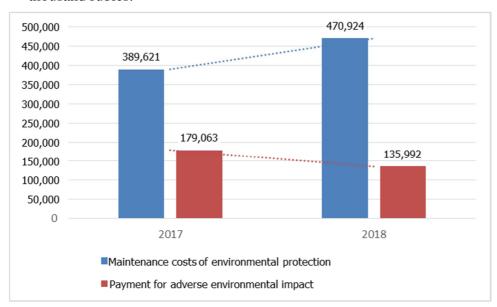
The management of OGK-2 are aware of their responsibility for the environment, the environmental risks, and the health of people residing in the TPP areas. The OGK-2 Sustainable Development Strategy is based on the principles of environmental safety and parity of economic, social, and environmental values.

In 2018, gross atmospheric emissions dropped by 6.9%, while total waste generation dropped by 20.3%.

Emission of pollutants into the atmosphere



Maintenance costs of environmental protection and payment for negative environmental impact, thousand rubles.



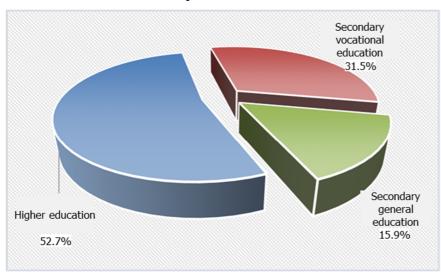
4. A Common Achievement! Caring for People and Social Partnership

The policy of JSC OGK-2 in the field of personnel management is designed in accordance with its main objective, namely the formation and the maintenance of a stable status of a "preferred employer" that attracts committed and highly efficient people.

The Company is carrying out an engagement study that involves about 7000 employees. The study produced a 54% engagement index.

Professional orientation of pupils for boosting the prestige of the energy worker profession is another important area of social work. The Company emphasizes the staff's sports. The OGK-2 General Sports Events Plan covered more than 100 competitions at various levels and for various sports, from inter-shop competitions at the branch level to the tournaments arranged by the Ministry of Energy of the Russian Federation.

Personnel Education Level, pers.



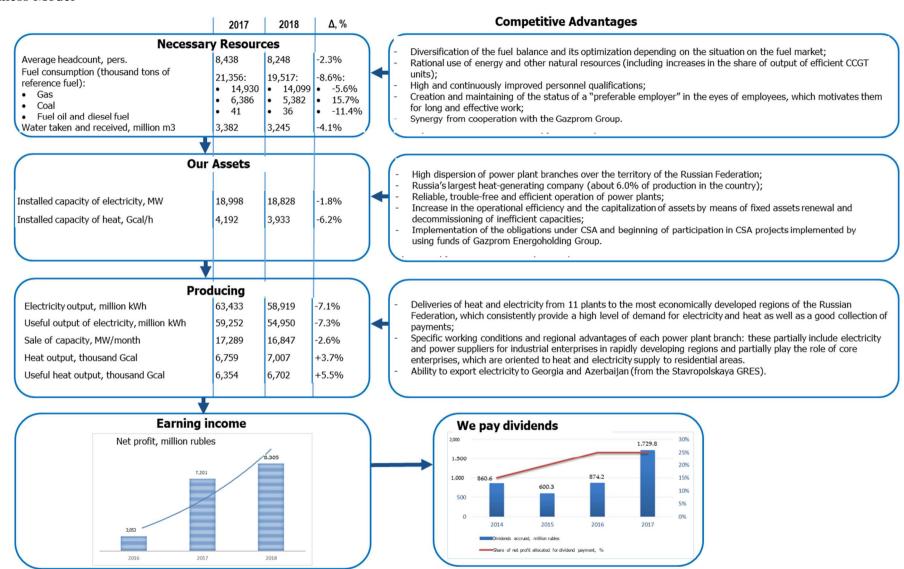
1.1. Business Model

OGK-2 is one of the Russian Federation's largest power generating companies. At the end of 2018, its industrial facilities included power plants in different regions of the country with the total electrical installed capacity of 18,828 MW and the total heat installed capacity of 3,934 Gcal/h. JSC OGK-2 supplies over 6% of the electricity output and about 0.5% of the thermal energy output in Russia.

The main activity of JSC OGK-2 is the production and sale of electric energy and capacity with the supply thereof to the wholesale market as well as the production of thermal energy and its sale to end users. In this framework, JSC OGK-2 provides for operation of power plants and conducts timely and quality repair of power equipment, technical revamping, and reconstruction of power facilities.

OGK-2's progress in constructing and commissioning new generating facilities under the CSA is now 95.9%; this effort has contributed to greater dividend payments.

Business Model



1.2. Key Events

	Historical Events
2005	Establishing JSC OGK-2 as a wholly owned subsidiary of JSC RAO UES of Russia.
2006	JSC Serovskaya GRES, JSC Stavropolskaya GRES, JSC Pskovskaya GRES, JSC Troitskaya GRES, and JSC Surgutskaya GRES-1
	became branches of JSC OGK-2.
2007	Share dilution (IPO).
2008	Completion of the reorganization of JSC RAO UES of Russia, distribution of shares of JSC OGK-2 among the shareholders of JSC RAO
	UES of Russia.
2010	Establishment of the Adlerskaya TPP branch.
2011	Merger of JSC "OGK-6" and JSC "OGK-2".
2015	Establishment of the Groznenskaya TPP branch, launch of a new line of business – offer of infrastructural capacities of power plants for
	developing small and medium-sized businesses.

	2018
February	Fitch Ratings CIS Ltd. raised the long-term foreign and local currency IDR of OGK-2 to BB+ with a Stable outlook, whereas the
rebluary	local-currency senior unsecured rating was raised from BB to BB+.
February	For the first time, the Cherepovetskaya GRES Unit 2 was involved in general primary frequency regulation using solid fuels.
	Novocherkasskaya GRES Unit 6 overhauled. The overhaul affected the turbine, the boiler, the generator, and the startup pump.
March	Two additional steam boilers added to the startup boiler set of the Ryazanskaya GRES under the Technical Retrofitting and
	Renovation Program. Each produces as much as 25 tons an hour.
April	The system operator raised the limit power supply of the Troitskaya GRES Unit 10 to the design value of 660 MW.
Mov	Power Unit 4 of the Cherepovetskaya GRES upgraded. The upgrade raised the electric power of the CCGT by 30 MW to 450 MW as
May	of May 1, 2018.
	June 1, the Cherepovetskaya GRES were visited on a business visit by Envoy Extraordinary and Minister Plenipotentiary of the
June	Russian President in the Northwestern Federal District, Mr. Aleksandr Beglov, as well as by the Governor of Vologda Oblast, Mr.
	Oleg Kuvshinnikov.
	June 14, the 10th Conference of Young Specialists and Innovators of OGK2 ended in the town of Kirishi, Leningrad Oblast. In the
June	contest organized as part of the conference, Mr. Aleksey Popov, Adlerskaya TPP, was awarded the first prize for his project of Icons
	and Posters in the Interfaces of ACS in Electrical Engineering.

JSC OGK-2 ANNUAL REPORT | 2018

June	In St. Petersburg, they awarded the winners of JSC Gazprom's Corporate PR and Media Services Contest (Rus: PRЕМИЯ). Kirishskaya GRES' Environmental Lifehacks project was awarded the 3rd prize as the Best Environmental Project.
August	Decision was made that two of the Pskovskaya GRES power units take part in long-term Competitive Capacity Outtake (CCO) from January 1, 2022 to December 31, 2024.
October	The Serovskaya GRES completed its efforts to upgrade the Unit 9 CCGT to raise its power by 30 MW. This raised the installed capacity of the power plant to 450 MW.
December	Groznenskaya TPP Unit 1 commissioned on December 19 in Grozny.

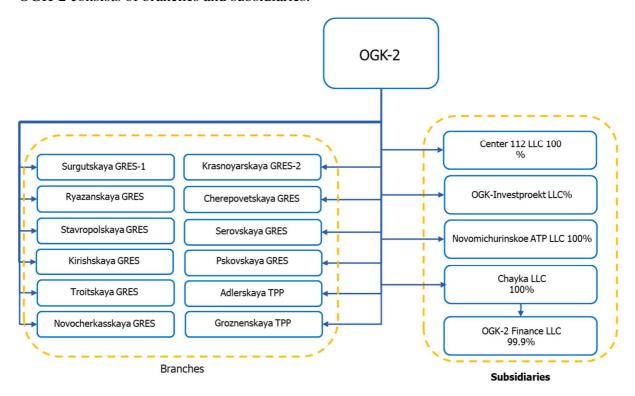
	Events After the Reporting Date
January 17, 2019	RAeX raised the Company's debt instrument rating to ruAA.
February 6, 2019	OGK-2 Board of Directors decided to establish the Svobodnenskaya TPP.

	Future Development
2019	180-MW Grozenskaya TPP Unit 2 commissioned under the CSA.

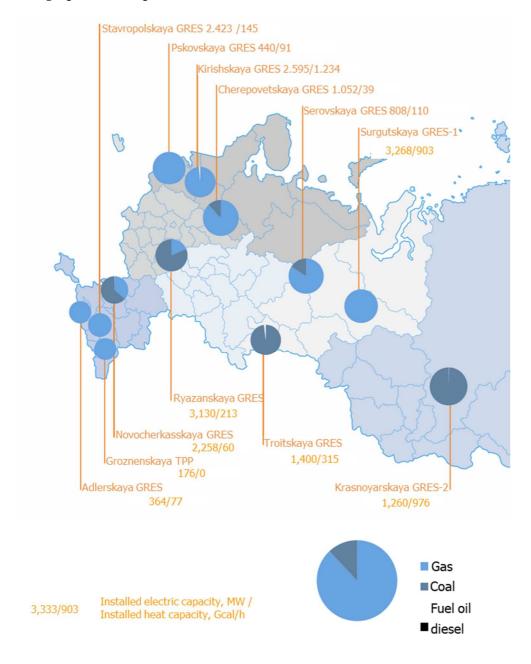
Organizational Structure 1.3.

Structure of OGK-2

OGK-2 consists of branches and subsidiaries.



Geographical Footprint



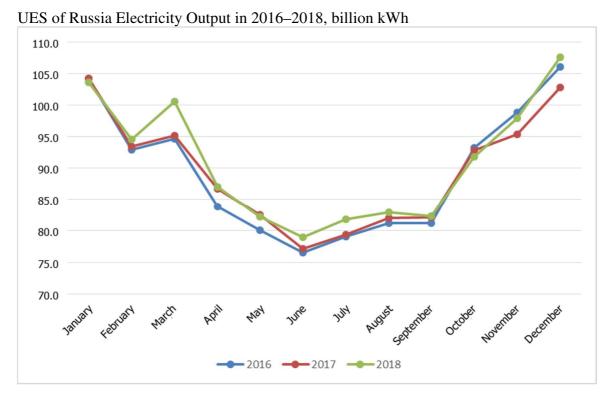
1.4. **Industry Overview**

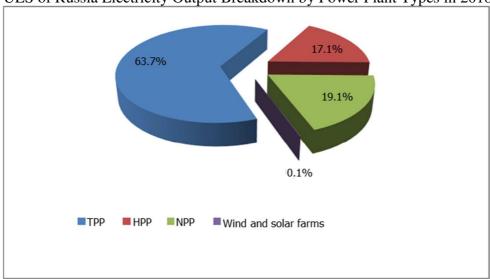
Electricity Generation and Consumption

In 2018, the Russian Federation consumed 1,055.6 billion kWh, a 1.5% increase YoY. The consumption was mainly affected by the 2.9% increase in the industrial production index, as well as a 0.6°C drop in the annual average temperature as compared to 2017, which changed the total consumption by 5.0 billion kWh. The highest increase in electricity consumption was noted at steel- and woodworks, as well as gas and railway transport infrastructures.

UES of Russia Electricity Consumption in 2016–2018, billion kWh 105 100 95 90 85 80 75 70 2017

The power plants of the UES of Russia produced 1,070.9 billion kWh in 2018, a 1.6% increase YoY.



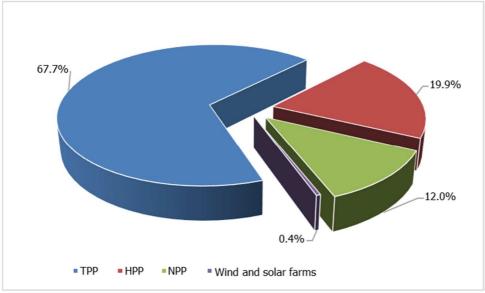


UES of Russia Electricity Output Breakdown by Power Plant Types in 2018, %

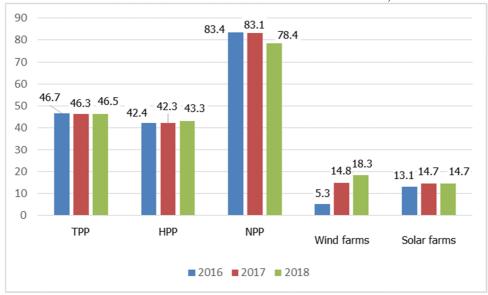
Installed capacity

As of year-end 2018, the installed power-plant capacity of the UES of Russia totaled 243,243.2 MW, a 1.4% increase YoY. The increase was mainly attained by commissioning new generating equipment for a total of 4,792 MW (including 22 thermal plants), as well as uprating the existing equipment by 294.8 MW. Decommissioned capacities totaled 1,950.4 MW.

Installed capacity breakdown as of December 31, 2018, %



For 4,411 hours or 50.36% of the calendar time of 2018, the power plants of the UES of Russia used their full installed capacity (this generalization is referred to as the Installed Capacity Load Factor, or ICLF).



General ICLF of the UES of Russia and UPS in 2016–2018, %

Electricity Market Regulation and Structure

The product of the Company's branches is mainly sold in the wholesale electricity and capacity market. Besides, the Company supplies electric and thermal energy, heat carriers, and other related products to the retail market where it is purchased by local consumers and industrial enterprises (including public-utility companies). Retail electricity markets are the sphere of circulation of electrical energy outside the wholesale market with the participation of electricity consumers.

Wholesale Electricity and Capacity Market

The Wholesale Electricity and Capacity Market ("the wholesale market") is the sphere of circulation of electrical energy within the framework of the Unified Energy System of Russia, which involves large producers and large buyers of electricity classified as the wholesale-market actors.

The wholesale electricity and capacity market operates in regions combined into multiple price zones: Price Zone 1 (Europe and the Urals) and Price Zone 2 (Siberia). Territories of the Russian Federation wherein the operation of a competitive market is not possible for one reason or another are regarded as non-pricing zones. All OGK-2 power plants belong to the former except the Krasnoyarskaya GRES-2, which belongs to the latter.

In order to ensure reliable and uninterrupted supply of electricity, the wholesale market trades generating capacities, which is a special commodity, purchasing which entitles the wholesale market participants to demand preparedness of the generating equipment for the production of electric energy of the established quality in amounts such participants may need, with due consideration of the necessary backup.

The functioning of the wholesale market commercial infrastructure is ensured by the Non-Profit Partnership Market Council for Arrangement of the Effective System of Electricity and Capacity Retail and Wholesale Trade ("the NP Market Council"), established in accordance with Federal Law No. 35-FZ dated March 26, 2003 *On Electric Power Industry*.

Responsibility for the arrangement of purchases and sales of electricity in the wholesale market (trade system of the wholesale market) is borne by Joint Stock Company Trade System Administrator of the Wholesale Electricity Market (OJSC ATS).

ISC OGK-2 ANNUAL REPORT

A system of settlements between the WEM players is provided by Joint Stock Company "Center of Financial Settlements" (JSC "CFS").

The wholesale-market infrastructural operators include Joint Stock Company System Operator of the Unified Energy System (JSC SO UES) and the Public Joint Stock Company Federal Grid Company of the Unified Energy System (PJSC FGC UES).

Electricity and capacity sales in the wholesale market use both regulated prices (tariffs) and non-regulated prices.

Electricity Market

Electricity trading in the wholesale market is implemented by means of the following mechanisms:

Regulated pricing:

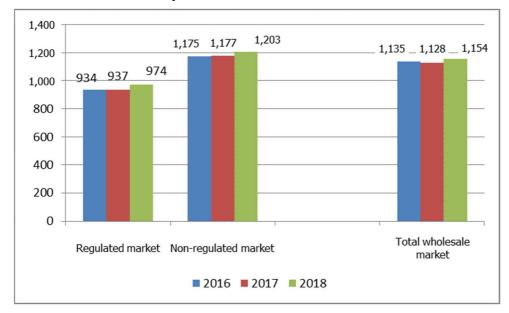
• **Regulated Contracts (RC):** the trade of electricity at regulated prices (rates) on the basis of regulated electricity and capacity purchase and sale contracts.

Free pricing:

- The day-ahead market (DAM): electricity trade at free (non-regulated) prices determined through the competitive selection of bid prices from wholesale-market participants as submitted twenty-four hours before the commencement of the relevant supply.
- Balancing Market (BM): electricity trade at free (non-regulated) prices determined through competitive selection of bids of suppliers and participants with regulated consumption carried out at least one hour prior to electricity supply for the purposes of forming a balanced electricity output and consumption mode. Free Bilateral Contracts (FBC): trade in electricity at free (non-regulated) prices on the basis of free bilateral purchase and sale contracts.
- Free bilateral contracts (FBC): trade in electricity at free (non-regulated) prices on the basis of free bilateral purchase and sale contracts.

Electricity Prices in the Wholesale Market

In general, OGK-2's nonregulated DAM prices rose by 2.2 p.p. in 2018 compared to 2017.



Actual OGK-2 Electricity Sale Prices in Wholesale-Market Sectors in 2016-2018, rub/MWh

Capacity Market

Capacity trading in the wholesale market is implemented with the use of the following mechanisms:

Free pricing:

Competitive capacity outtake (CCO): capacity traded at free (non-regulated) prices and is determined through competitive outtake of bid prices to sell capacity. Capacity purchase and sale contracts are made with respect to the volumes taken out as a result of the competitive capacity outtake.

Based on the price parameters approved by the Government of the Russian Federation in October 2015, long-term competitive capacity outtake for 2017 to 2019 was carried out in December 2015. CCO for until 2020 was carried out in October 2016; CCO for until 2021 was carried out in September 2017.

To properly consider the planned procedure for raising funds to upgrade thermal power plant facilities, the Russian Government moved the deadline for CCO for until 2022 from September 15, 2018 to December 15, 2018; the new deadline was approved in September 2018. In December 2018, the deadline was further moved to May 1, 2019. In January 2019, the Russian Government defined a new CCO procedure: since 2019, CCO will be carried out for six-year periods rather than four years. The CCO deadline is 45 days after publishing the list of selected projects to upgrade the generating facilities of thermal power plants.

CCO-Based Capacity Prices for 2017–2021, rub/MW per month, no indexing

• Free capacity purchase and sale contracts (FCC) enable capacity trading at free (unregulated) prices under capacity purchase and sale contracts provided that FCC-sold capacity is taken out as a part of CCO. In 2018, OGK-2018 had a monthly average FCC volume of 3,002 MW.



• Capacity supply agreements (CSA) are concluded by suppliers in respect of generation plants that are included in the List of Generating Facilities for CSA approved by the Government of the Russian Federation, Decree dated August 11, 2010 No. 1334-r.

On the one hand, CSAs guarantee the obligations of suppliers to fulfill the approved investment program, and on the other hand, they guarantee the payment of capacity of new (renovated) generating facilities.

The term for supplying capacity under a CSA is 10 years. The CSA capacity price is determined in the agreement based on the parameters approved by the Government of the Russian Federation.

CSA capacity supply periods for newly constructed/upgraded or commissioned facilities, given the actual onset of capacity supply

Power Plant Generating Facility	Generating										Years									
		2010	2011	2012	2013	2014	2015	2016	2017	2018	2019	2020	2021	2022	2023	2024	2025	2026	2027	2028
Ryazanskaya GRES	CCGT-420																			
Ryazanskaya GRES	STU-330																			
Kirishskaya GRES	CCGT -800																			
Adlerskaya TPP	CCGT -180																			
Adlerskaya TPP	CCGT -180																			
Cherepovetskaya GRES	CCGT -420																			
Serovskaya GRES	CCGT -420																			
Novocherkasskaya GRES	CCGT -330																			
Troitskaya GRES	CCGT -660																			
Groznenskaya TPP	CCGT -180																			
			Validity	of CSA o	capacity r	ates								Reporti	ng period					

Regulated pricing:

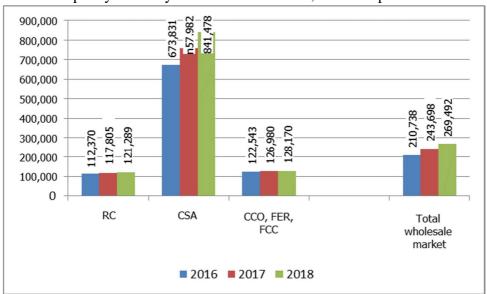
• **Forced capacity supply agreements** are made with suppliers that were not selected under CCO procedures provided that these facilities must be kept running.

ISC OGK-2 ANNUAL REPORT

The forced-capacity pricing is provided by the FAS of Russia. The procedure for determining prices for "forced generators" implies that part of costs is defined by using a method of economically justified costs with all other costs to be included in the tariff by setting a rate for those costs.

In 2018, OGK-2 supplied capacity in the forced mode from Units 1 to 4 of the Novocherkasskaya GRES to ensure reliable power supply, and from Units 1 to 3 of the Cherepovetskaya GRES to ensure reliable heat supply. In 2019, forced capacity supply also involves the above-mentioned power units of the Novocherkasskaya and Cherepovetskaya GRES.

In 2018, the weighted average price of OGK-2's capacity supplied in the wholesale market rose by 10.6% YoY: the RC tariffs rose by 3.0% due to annual indexing; the CSA pricing rose by 11.0% due to CSA price increase for some facilities, as starting from the 7th year, the CSA capacity price is summed with the total costs of the generating facility incurred after the capacity supply agreement expires, see Clause 11 of the Government Decree No. 238 dated April 13, 2010.



OGK-2 Capacity Price Dynamics in 2016–2018, rub/MW per month

Market for System Reliability Ensuring Services

Government of the Russian Federation defines the types of services that ensure system reliability, the service rules and pricing mechanisms, as well as the procedure for the selection of service providers. JSC SO UES is responsible for selecting the actors and coordinating the efforts of the system service market participants.

In 2018, rated primary frequency regulation services were provided by the Stavropolskaya GRES, the Surgutskaya GRES, the Serovskaya GRES, and the Cherepovetskaya GRES; automated secondary frequency regulation and active capacity exchange services were provided by the Stavropolskaya GRES and the Surgutskaya GRES-1.

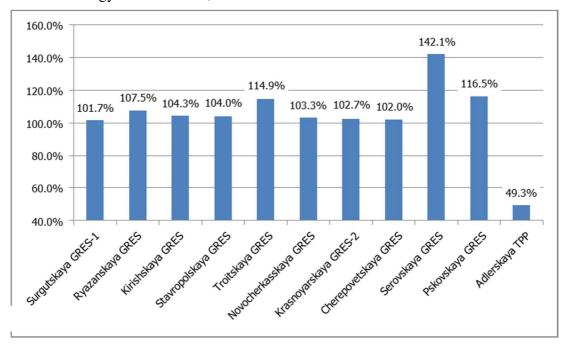
In 2018, OGK-2 derived 83 million rubles (excluding VAT) in revenue from its participation in the system service market.

Heat Tariffs

OGK-2 mainly supplies heat to industrial users, wholesale resellers, and public utilities.

Thermal energy tariffs for 2018 were set in the context of indexing the tariffs for public utilities in the Russian regions where the Company's branches are present. Exceptions are the Pskovskaya GRES, which had its heat generation and supply tariffs increased by 115.9% since June 7, 2018; the Troitskaya GRES (a 165.6% rise in tariffs for consumers in the GRES village); and the Serovskaya GRES (a 176.1% increase). For the Adlerskaya TPP, tariffs dropped in 2018 thanks to a pentuple reduction in rates for heat transmission over the third-party networks operated by STE. The OGK-2 average tariff drop YoY was 1.6%.

2018 Heat Energy Increase YoY, %



Heat Tariffs in 2016–2018, rubles per Gcal (excluding VAT)

	2016	2017	2018	Change 2017-2018,%
Average for OGK-2	780	789	776	-1.6

Industry Forecast for Until 2024¹

Forecast of the Ministry of Economic Development

Given the forecast economic development, the country is expected to produce 1,129.0 million kWh of electric energy in 2021 and to consume up to 1,118.1 billion kWh domestically, an increase of 3.1% against 2017. Given the strong correlation of domestic energy demand and the temperature factor, production and consumption might fluctuate within 0.3 to 0.6 % per year depending on the temperature deviations from multiyear means.

Regulated tariffs of grid operators are expected to increase by 3.0% annually on average in 2019–2020 for all consumers except the population (other), with a 3.0% indexation being

¹ According to the Forecast of Socioeconomic Development of the Russian Federation for Until 2024 by the Ministry of Economic Development: http://economy.gov.ru/wps/wcm/connect/60223a2f-38c5-4685-96f4-6c6476ea3593. also according to the Ministry of Energy Order No. 121 dated February 28, 2018 On the Approval of the UES Development Roadmap for 2018–2024https://minenergo.gov.ru/node/11323

ISC OGK-2 ANNUAL REPORT

implemented every July. To reduce the volume of cross-subsidizing in the grid complex, grid-operator tariffs for the population are expected to be indexed by 5.0% annually.

The major systemic problems that hinder the development of the electric power industry are:

- high depreciation of fixed assets;
- cross-subsidizing across different consumer groups;
- no competitive heat market.

Dynamics of Electricity Generation per the Forecast of Socioeconomic Development of the Russian Federation for Until 2024

% YoY	2019	2020	2021	2022	2023	2024	Change 2024 against 2017, %
Supply of electricity, gas, and steam; air conditioning	1.0	1.9	2.3	2.4	2.4	2.5	15.0
Production of electricity	0.	0.7	1.0	0.	1.0	1.1	6.3

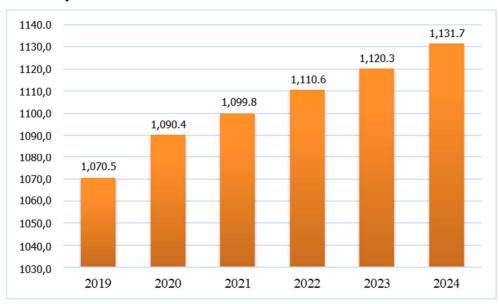
UES Development Roadmap for 2018–2024

The UES Development Roadmap for 2018–2024 ("the DR") was approved by the Ministry of Energy Order No. 121 dated February 28, 2018. The DR predicts 1,110 billion kWh of electricity to be produced in 2021, whereas the consumption should total 1,099 billion kWh as of year-end 2021, which is 60 billion kWh more than in 2017; the annual average growth is 1.4%. Somewhat higher growth rates are expected for 2019–2020, as the Western and Central Power Districts of the Republic of Sakha (Yakutia) joined the UES of Russia in early 2019.

DR Forecast of Electricity Generation, billion kWh

Year	2019	2020	2021	2022	2023	2024
Production of electricity	1,082.2	1,100.1	1,110.4	1,120.1	1,129.9	1,141.2

Electricity Demand in the UES of Russia for Until 2024, billion kWh



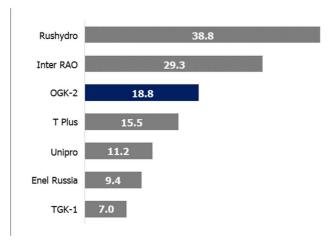
Investments to advance the UES of Russia are projected to total 2,304.3 billion rubles: 1,667.5 billion for the generating facilities of power plants; 636.8 billion rubles for grid facilities rated at 220 kV or more.

The wholesale market is expected to see an 11% rise in non-regulated prices in 2019 due to commissioning the Leningradskaya NPP-2 Unit 1, the Novovoronezhskayha NPP-2 Unit 2, the second stage of the Zaramagskiye HPP, and a number of RES facilities under CSA of a total installed capacity of 867 MW. In 2020 and 2021, the price increase will be on part with general inflation: 3.0% and 3.9%, respectively.

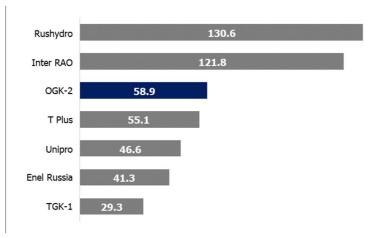
1.5. Competitive Overview

In the electricity and capacity market, OGK-2 mainly competes against companies that own large generating facilities in Russia.

Installed capacity of the major generating companies that operate power plants in the regions where OGK-2 is present (data valid as of December 31, 2018, GW)^{2,3}



Electricity output of the major generating companies that operate power plants in the regions where OGK-2 is present (data given for 2018, billion kWh)^{4,5}



² Source: open-source corporate data and OGK-2 data. By generation facilities in Russia

³ Gazprom Energoholding Group owns the controlling interest in JSC TGK-1 and OGK-2

⁴ Source: open-source corporate data and OGK-2 data. By generation facilities in Russia

⁵ Gazprom Energoholding Group owns the controlling interest in JSC TGK-1 and OGK-2.

JSC OGK-2 ANNUAL REPORT

2018

Competition in the electric power industry is limited by the price zones where power plants are located. OGK-2 branches mainly have to compete against power plants located in the same zone or in the HVL-connected adjacent regions.

Basic Competitive Advantages and Electricity Demand Projections: Breakdown by Regions

Sales region	OGK-2 Branch	Major Competitors	Competitive advantages	Electricity demand projection based on the UES Development Roadmap for Until 2024.	
North- Western UPS	Kirishskaya GRES	Severo-Zapadnaya CHPP (JSC Inter RAO — Elektrogeneratsiya), Leningradskaya NPP (JSC Concern Rosenergoatom), plants of JSC TGK-1	• Primary frequency and capacity regulator in the Northwestern UPS (in winter, the total regulation capacity of the power plants is below the regulation range of the Kirishskaya GRES; as such, the former does not meet the regulation needs of the central UPS section)	No major changes expected for the Northwestern UPS competition	
	Pskovskaya GRES	Severo-Zapadnaya CHPP (JSC Inter RAO — Elektrogeneratsiya), Leningradskaya NPP (JSC Concern Rosenergoatom), plants of JSC TGK-1	electricity generation depends on demand, especially in Belarus and the Baltic States		
Central UPS	Ryazanskaya GRES	Kashirskaya GRES, Kostromskaya GRES, Cherepetskaya GRES (JSC Inter RAO — Elektrogeneratsiya), Shaturskaya GRES and Smolenskaya GRES (JSC Unipro), Konakovskaya GRES (JSC Enel Russia). Besides, 500-kV grids receive energy from the Novovoronezhskaya/Kalininskaya/Smolenskaya NPPs (JSC Concern Rosenergoatom) as well as from the Volzhskaya HPP (JSC RusHydro), and the Srednyaya Volga and Ural UPS	 one of the top-five largest power plants in Russia in terms of installed capacity. one of the main suppliers in the balancing electricity market in the region; uses 2 types of fuel: brown coal for the 1st stage and mainly natural gas for the 2nd stage 	No major changes expected for the Central UPS competition	
	Cherepovetska ya GRES	Plants connected to the area by 500 kV PL, namely: Kostromskaya GRES (JSC Inter RAO — Elektrogeneratsiya) and Konakovskaya GRES (JSC Enel Russia) as well as Kalininskaya NPP (750 kV PL, basic schedule) (JSC Concern Rosenergoatom)	 can use both coal and gas to generate electricity, which enables varying the fuel energy balance for better reliability; efficient combined-cycle equipment of the newly commissioned unit (CCGT-420) that features low fuel consumption 		
Southern UPS	Novocherkass kaya GRES	Rostovskaya NPP (JSC Concern Rosenergoatom), Nevinnomysskaya GRES (JSC Enel Russia)	 is the backbone facility of the Kuban free-exchange zone (FEZ), as its output covers >15% of the electricity consumed in the Southern UPS; partial participation in the balancing market; 	The Southern UPS is expected to see increased demand for electricity, mainly contributed to by a number of major investment	

Sales region	OGK-2 Branch	Major Competitors	Competitive advantages	Electricity demand projection based on the UES Development Roadmap for Until 2024.
			• uses 2 types of fuel: coal and natural gas. More competitive when coal-fired. When gas-fired, fuel costs are above the market price indicators	projects, which includes innovative high-tech steelworks
	Stavropolskay a GRES	Nevinnomysskaya GRES (JSC Enel Russia), Krasnodarskaya CHPP (LUKOIL-Kubanenergo LLC)	 a key player in maintaining the system reliability of the Southern UPS; a wide power control range, and high-speed loading and unloading, which ensures that the power plant is in the best capacity to adhere to the consumption schedule 	
	Adlerskaya TPP	Sochinskaya TPP (Inter RAO — Elektrogeneratsiya), Nevinnomysskaya GRES (JSC Enel Russia), Krasnodarskaya CHPP (LUKOIL-Kubanenergo LLC)	 reliably provides electricity and heat to sports and touristic venues in Sochi. The Adlerskaya TPP is part of the government-approved Program for Construction of Sports Venues and Sochi's Development as an Alpine Resort; cutting-edge gas-turbine generators for outstanding efficiency; a wide power control range, and high-speed loading and unloading, which ensures that the power plant is in the best capacity to adhere to the consumption schedule 	
	Groznenskaya TPP	North-Caucasus HPP of JSC Rushydro: Dagestan Branch, Kabardino-Bakaria Branch, Karachay- Cherkess Branch, and North Ossetian Branch	largest power plant in the region, highly efficient thanks to cutting-edge gas-turbine equipment; the gas turbines of the Groznenskaya TPP are highly maneuverable and may cover peak loads when the local HPP lack water	
Ural UPS	Surgutskaya GRES-1	Nizhnevartovskaya GRES (Inter RAO – Elektrogeneratsiya), Surgutskaya GRES-2 (JSC Unipro) and Nyaganskaya GRES (JSC Forum)	 uses petroleum gas of the Priobskoye deposit as the main and backup fuel; mainly supplies electricity to the oil and gas companies in Tyumen Oblast 	No major changes expected for the Ural UPS competition However, competition might be boosted in the context of selecting upgrade projects under competitive capacity outtake (CCOUP)
	Troitskaya GRES	Reftinskaya GRES (JSC Unipro), Yuzhno- Uralskaya GRES (Inter RAO – Elektrogeneratsiya), Kurganskaya CHPP (JSC Fortum)	• uses coal to diversify the fuel balance in Price Zone 1 and to enhance the system reliability shall gas supplies be cut.	

Sales region	OGK-2 Branch	Major Competitors	Competitive advantages	Electricity demand projection based on the UES Development Roadmap for Until 2024.
	Serovskaya GRES	Bogoslovskaya CHPP (Bogoslovsk Aluminum Smelter, OK RUSAL). There are two major power plants in the adjacent areas: Yayvinskaya GRES (JSC Unipro) and Nizhneturinskaya GRES (JSC T PLUS)	 located in the Serovo-Bogoslovsk Area, which contains energy-intensive steel, aluminum, and ferroalloys production facilities; efficient combined-cycle equipment that features low fuel consumption was commissioned in 2015 	
Siberian UPS	Krasnoyarskay a GRES -2	Beryozovskaya GRES (JSC Unipro), Sayano-Shushinskaya HPP, Boguchanskaya HPP (JSC RusHydro), Krasnoyarskaya HPP (JSC EuroSibEnergo), Belovskaya and Tom-Usinskaya GRES (JSC Kuzbassenergo, Nazarovskaya GRES (Siberian Generating Company LLC)	• load is seasonal, as it depends on such factors as water level in reservoirs, or air temperature. While the Sayano-Shushenskaya HPP was closed for repairs, the Krasnoyarskaya GRES-2 nearly hit its load limits	the Siberian UPS is projected to see increased demand for electricity, mainly due to a number of major investment projects: commissioning the Taishet Aluminum Smelter and raising the aluminum output of the Boguchany Aluminum Smelter

OGK-2 Power Plant Share: Breakdown by Regional Power Systems

OGK-2 FOWEI I	Sales Regions / United Power System (UPS)	Breakdown by Regional Power Sys Market Share, % ⁶				Stellis
Branches		Share UPS in t electric	erms of	UPS in	in the terms of ity, %	Comments on Changes in Market Share
Kirishskaya GRES	North- Western UPS	3.24	3.88	10.87	10.41	Increased share in electricity output is attributable to the initiatives of the System Operator to adjust the fuel balance in the Northwestern UPS, which involved the equipment in the procedure to optimize the active generating equipment.
Pskovskaya GRES		0.72	0.13	1.84	1.79	Lower share in electricity output is attributable to the System Operator's initiatives taken to adjust the fuel balance in the North-Western UPS.
Ryazanskaya GRES	Central UPS	1.28	0.76	5.90	5.97	Lower share in electricity output is attributable to the System Operator's initiatives taken to adjust the fuel balance in the Central UPS. Increased share of installed capacity is attributable to decommissioning some facilities in the Central UPS.
Cherepovetskaya GRES		1.18	1.35	1.98	2.04	Increased share of installed capacity is attributable to decommissioning some facilities in the Central UPS, as well as to raising the CCGT capacity to 450 MW.
Novocherkasskay a GRES	Southern UPS	10.89	9.25	10.48	9.56	Decrease in the electricity output is due to the current balance situation in the Southern UPS. Lower share of installed capacity is attributable to the Central UPS commissioning 1.9 GW of effective installed capacity, including the Rostovskaya NPP, JSC Concern Rosenergoatom.
Stavropolskaya GRES		10.33	8.30	11.25	10.29	Decrease in the electricity output is due to the current balance situation in the Southern UPS. Lower share of installed capacity is attributable to commissioning 1.9 GW of effective installed capacity, including the Rostovskaya NPP, JSC Concern Rosenergoatom.
Groznenskaya TPP		-	-	-	-	Wholesale-market electric and capacity supply scheduled to begin in 2019.
Adlerskaya TPP		1.94	2.36	1.69	1.56	Increased share in electricity output is attributable to raising the equipment loads upon the System Operator's initiatives taken to adjust the fuel balance in the North-Western UPS.
Troitskaya GRES	Ural UPS	0.64	0.54	2.66	2.41	Somewhat lower share in the electricity output of the Ural UPS due to the fuel balance situation.
Serovskaya GRES		1.15	1.07	1.60	0.79	Lower share of installed capacity due to decommissioning Units 5 to 8 from January 1, 2018 onwards.
Surgutskaya GRES-1		7.77	7.07	6.20	6.12	Drop in the electricity output is due to the current balance situation in the Ural UPS.

⁶ Based on SO UES data.

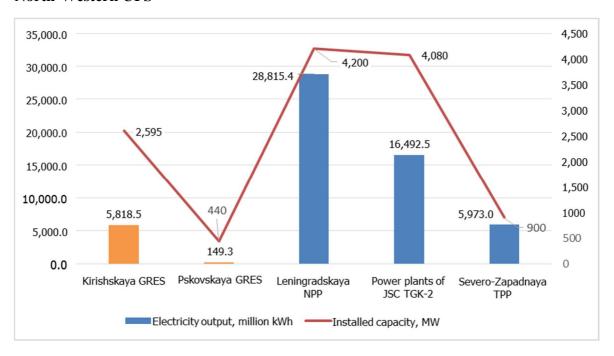
	Sales Regions / United Power System	Market Share, % ⁶				
Branches		Share in the UPS in terms of electricity, %		Share in the UPS in terms of capacity, %		Comments on Changes in Market Share
	(UPS)	2017	2018	2017	2018	
Krasnoyarskaya GRES -2	Siberian UPS	2.57	2.14	2.43	2.43	Lower share in the electricity output is attributable to changes in fuel balance in the Siberian UPS, namely increased HPP output.

Installed Capacity and Electricity Output of OGK-2 Plants in Comparison to Major Competitors as of December $31, 2018^7$



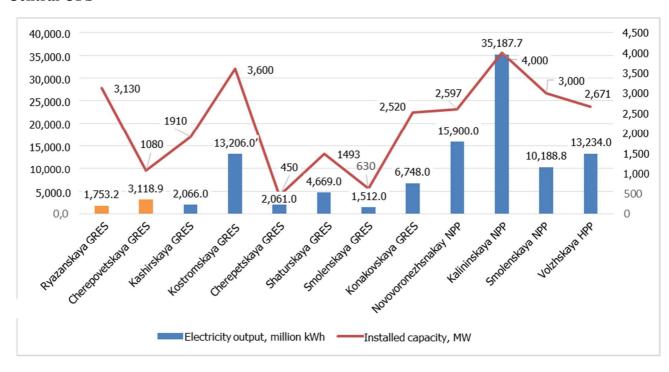
- OGK-2 plants
- Competitors' plants

North-Western UPS

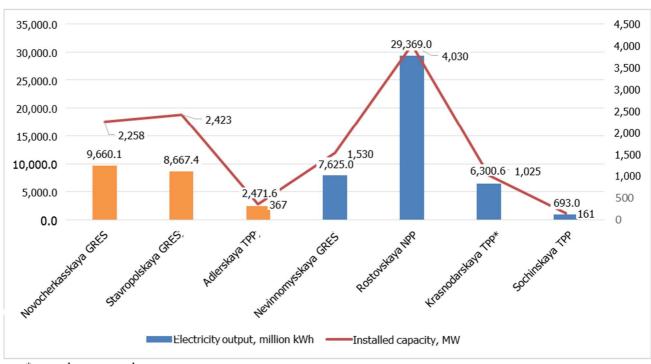


⁷ Source: OGK-2, corporate data

Central UPS

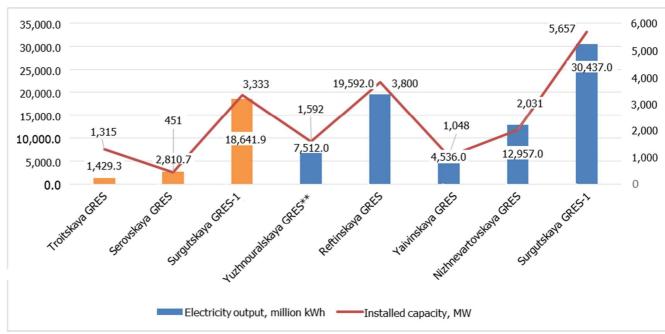


Southern UPS



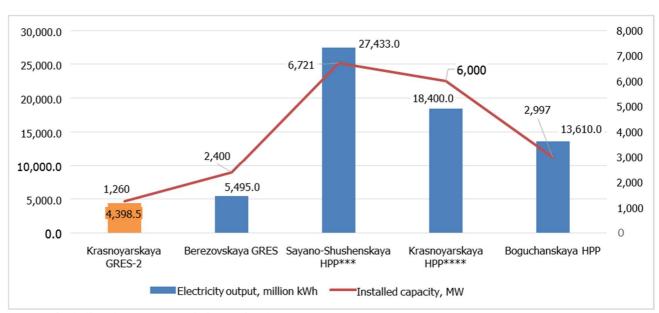
^{*} annual average value

Ural UPS



^{**} including the Yuzhno-Uralskaya GRES-2

Siberian UPS



^{***} including the counterregulating Maiynskaya HPP

^{****} annual average output

2. Development Priorities

2.1. Company's Mission and Development Priorities

Today, OGK-2 prioritizes its efficiency and performance to make its businesses more valuable and enhance its economic potential to give room for upgrading the generating facilities.

OGK-2 Mission

- We see our company as a major heating and electricity business exerting significant economic influence on society.
- We act as a reliable partner in the energy markets and strive to establish long-term, mutually beneficial cooperation.
- We use R&D results to implement new technologies for the generation of energy for households, businesses and the country.
- We provide for the professional and creative development of our people integrating our efforts with talent to ensure the Company's leadership in the market.
- We look after our shareholders' interests by increasing the Company's profitability and capitalization.
- We are committed to environmental excellence and endeavor to minimize adverse effects on the environment.
- We strive to ensure long-term business growth and build up JSC "OGK-2" into a leading energy company.

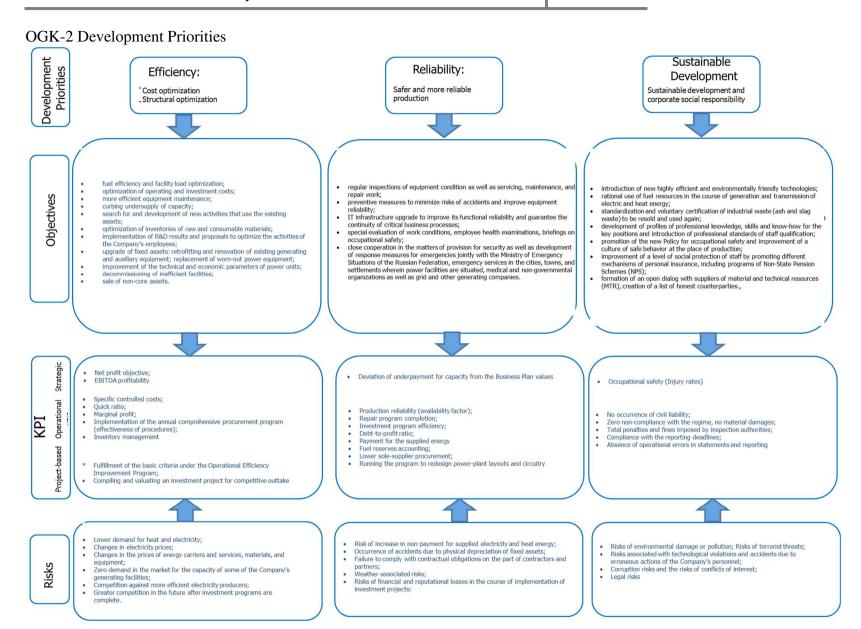
The Company's strategic goal is to have stably growing profits while remaining a reliable energy supplier.

Given the strategic objectives, the Company's characteristics, the market situation, and the risks, the main development objectives of OGK-2 are formulated with an emphasis of greater profitability, efficiency, and competitiveness. The strategic priorities of the Company's development fall into four main focus areas:

- 1. Optimizing the structure of production capacities;
- 2. Optimization of costs and increase in efficiency in order to adapt to changing market conditions:
 - 3. Safer and more reliable production;
 - 4. Sustainable development and corporate social responsibility.

To solve these problems, the Company has a system of Key Performance Indicators (KPI) in place that sets specific targets and motivates the management to achieve them.

The OGK-2 Risk Management System is used as a basis for monitoring the possible negative impacts on the Company's development priorities to further adjust its objectives and KPIs.



Changes in the Strategic Development Priorities in the Reporting Year

The main factors that affected the Company's development priorities were:

- The completion and commissioning of the main CSA facilities, which resulted in a significant reduction in the construction and capital costs.
- Lesser required fundraising for financing the investment program as a result of reduced investment costs and increased EBITDA, which in its turn was caused by greater revenue from the newly commissioned facilities.
- Search for additional ways to improve the Company's economic efficiency.

As a result, greater emphasis was made on specific controlled costs. The Company now gives higher priority to performance and efficiency, i.e. to lowering the production costs and more efficient procurement. High priority was given to the need for more control over the accounts receivable. Emphasis was made on the problems of selling heat and electricity.

With regard to the sale of heat and electricity, the main areas of the Company's future operations are:

- modernization of the primary generating equipment, which shall make use of guaranteed return on investments;
- optimization of fuel balance and equipment parameters to reduce the electricity and heat production costs, thus reducing the cost of the product;
- Reduction in the negative financial impact of payment-related non-compliance on the part of electricity and heat consumers in the wholesale and retail markets.

As a result of these changes, the Company's KPI system was adjusted in 2018; the adjustments are described in the corresponding clause.

The primary foci of the Company's efficiency improvements in 2018 were:

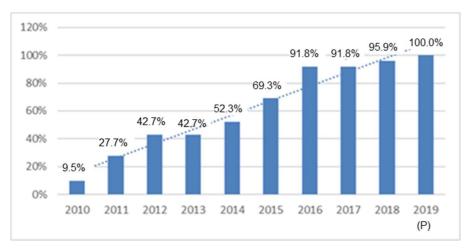
- optimization of inefficient equipment;
- improving the net profits by flexible response to changes in the electricity market situation;
- reducing the production costs by a variety of actions, including efficient use of opportunities to diversify the fuel balance and to improve the agreements with coal suppliers.

Today, the main external factor to directly affect the Company's strategic development priorities is the TPP Generating Facility Upgrade Program targeted at incentivizing the upgrades of the country's generating facilities.

2.2. Facility Modernization Prospects for 2022 to 2031

One of the main objectives of reforming Russia's electric power industry in the 2000s consisted in raising significant funds to construct new generating facilities and upgrade the existing ones. This was mainly attained by means of Capacity Supply Agreements (CSA). Since the CSA program started in 2010, OGK-2 commissioned 4,220 MW of new capacities under the CSA. The last facility to be commissioned under the CSA program is the 180-MW second unit at Groznenskaya TPP being constructed by the Gazprom Group.

CSA program completion, cumulative total, %



January 25, 2019 the Government of the Russian Federation approved the Ministry of Energy's TPP Upgrade Program. This project is expected to upgrade generating facilities for a total of 39 GW, which is about 16% of the UES installed capacity.

The project is expected to complete in 2031. The investors will have access to a long-term market, as it is planned to conclude 16-year capacity supply agreements. The Ministry of Energy expects the upgrade program to raise 1.9 trillion rubles in private investment over 10 years. First competitive outtakes took place on April 1 and 2, 2019, for a total 11 GW; the capacity supply is scheduled to begin in 2022 to 2024.

2.3. Project Efficiency

The Company has completed its Operational Efficiency Improvement Program for 2018 and defined the fundamental principles of such programs for 2019 onwards.

The Program seeks to fully utilize the Company's capacities in the core businesses and covers the following:

- Improving the operational and investment efficiency;
- Organizational and structural actions to improve business efficiency;
- Technological independence.

The effect of implementing the Board-of-Directors-approved Program totaled 679.3 million rubles as of year-end 2018.

Program-Enabled EBITDA Growth, million rubles

	2017		20	2019	
	Planned	Actual	Planned	Actual	Planned
EBITDA Growth Enabled by the Program Activities, million rubles	293.3	357.8	611.3	679.3	238.9

In order to control implementation of the Operating Efficiency Improvement Program, JSC OGK-2 has developed a system of action monitoring and introduced incentives and motivation mechanisms. Best practices are promoted.

One priority for 2019 consists in furthering the Company's Operating Efficiency Improvement Program; one of the main focus areas is defined as improving the efficiency of equipment support, reducing power undersupply, and improving the techno-economic indicators of power unit operations.

2.4. **Key Performance Indicators**

The OGK-2 KPI system is in place to attain the Company's strategic goals and to help the management and the staff focus on the key indicators to improve managerial performance and give the Company an objective system for incentivizing the top managers.

Key Performance Indicators (KPI) are approved by the Company's Board of Directors for the reporting year and are calculated on the basis of the Company's Business Plan and Investment Program, which shall specify the target range and the multipliers. KPIs reflect the most important indicators of the Company's efficiency and performance in the short term. The Board of Directors approved the methods for calculating, and the list of, KPI for 2018 in March 2018; the KPI targets for 2018 were approved in May 2018.

The KPI System is subject to continuous improvement with new indicators being added as required by the Company's control and governance bodies. The KPI Matrix for 2018 contains 7 quarterly and 24 yearly indicators designed to improve the Company's performance in terms of:

- production safety and performance;
- investment;
- sales;
- financial and economic indicators;
- procurements;
- economic security.

The indicators are decomposed on the basis of top management KPI. The indicators are cascaded to middle managers in such way as to boost the performance of the Company's units, as well as individual performance.

JSC OGK-2 ANNUAL REPORT | 2018

List of key performance indicators and responsibility matrix for 2018

Inclustries and five (the coursence of field accidents and accidents resulting in absenteeism); Deciation of under payment for capacity from the Business Plan values; Production of under payment for capacity from the Business Plan values; Production reliability (availability factor); Repair program completors; Production reliability (availability factor); Repair program completors; Production reliability (availability factor); Repair program completors; Production reliability (availability factor); Production reliability (availability factor); Repair program completors; Production reliability (availability factor); Production reliability (availability factor); Repair program efficancy; Production reliability (availability factor); Production and france (availability factor); Production and france (availability factor); Production of the availability factor (availability for the damage caused to private individuals and legal entitles as well as to the state as a result of commission of an illegal reliability factor (availability factor); Production of the availability factor (availability factor); Production of the availability factor); Production of the availability factor (availability factor); Production of the availability factor (availability factor); Production of the availability factor); Production of the availability factor (availability factor); Production of debt and evanilability factor); Production of debt and evanilabil	Annual KPI Strategic	Business, the managers of which are responsible for the KPIs
- Decision of underpayment for capacity from the Business Plan values; - ESITOA porticability - Cestification reliability (availability factor); - Require program completon; - Require program completon; - The rate of debit and earnings before interest expense, taxes, depreciation, and ameritzation; - Specific controlled costs; - Qualit action - Manginal profit; - Qualit action - Supplied energy, - Fuel reserves accounting; - Implementation of the annual comprehensive procurement program (effectiveness of bidding procedures); - Inventory management; - Lower soft-supplied procurement; - Lower soft-supplied procurement; - Absence of instances of occurrence of cell biddly for the damage caused to private individuals and legal entities as well as to the state as a result of commission of an illegal controlled controlle	- Net profit target;	All
ESTION profitability Production reliability (availability factor); Production reliability (availability factor); Production reliability (availability factor); Production reliability (availability factor); Production reliability factor); Production and finance Peapar program competency Production Production The read of delta and earnings before interest expense, taxes, depreciation, and amortization; Specific controlled costs; Quick rates (Quick rates) Payment for supplied energy; Full reserves accounting; Implementation of the annual comprehensive procurement program (effectiveness of bidding procedures); Interest programs and comprehensive procurement program (effectiveness of bidding procedures); Interest programs and comprehensive procurement; Absence of instances of occurrence of viol liability for the damage caused to private individuals and legal entities as well as to the state as a result of commission of an illegal intervention in the secure facilities of the Company branches; Zero non-compliance with the region and alze failures to trusty detect facts and precordates; Compliance with the reporting decidies; Absence of operational entities are countring and tax reporting. Project-based - Production in the accounting and tax reporting. Project-based - Compiling and valuating an investment project to upgrade the generating equipment for competitive outsials; Production in East consists in the receivant project to upgrade the generating equipment for competitive outsials; Production in East costs in the receivant program to redesing power-part healing proteories; Project-based - Compiling and valuating an investment project to upgrade the generating equipment for competitive outsials; Production in East costs in the receivant program of the production in East of deciding power-part healing proteories; Production in East of deciding power-part healing proteories; Production in East of deciding power-part healing proteories; Production in East of deciding powers - Production in the sales of electric pow	- Industrial safety (the occurrence of fatal accidents and accidents resulting in absenteeism);	All
Operational Production reliability (availability factor); Repair program completion; The rate of debt and earnings before interest expense, taxes, depreciation, and amortization; Specific controlled coasts; Quick clasts; Reginal profit: Peyment for supplied energy; Full receives accounting; Implementation of the annual comprehensive procurement program (effectiveness of bidding procedures); Inventory management; Lover soft-supplied procurement; Abbrance of instances of occurrence of coli liability for the diamage caused to private individuals and legal entities as well as to the state as a result of commission of an illegal instruments in the expected formation of the approach of the company branches; Zero non-compliance with the regime and zero failures to timely debect facts and preconditions of material demange; Total peratises and fines imposed by inspection authorities, including tax inspectorates; Compliance with the regime and zero failures to timely debect facts and preconditions of material demange; Abstrace of operational emors in accounting and tax reporting. Project-based All Project-based Intelligent of the basic orbries under the Operational Efficiency Improvement Program as approved by the Board of Directors; All Reporting and valuating an investment project to suppose the generaling equipment for competitive outside; Project-based The proposed propose-plant heating networks; Proposition of RBD costs in the responsibility of the Director for Regional Development, who does not belong in top management; Project-based The propose of debt and earnings before interest expense, taxes, depreciation, and amortization; Project-based The propose completion; Project-based The propose of operation of the Director for Regional Development, who does not belong in top management; Project-based The propose completion; Project-based The propose of debt and earnings before interest expense, taxes, depreciation, and amortization; The project meaning of the propose proper plant entering program (effectiveness of b	- Deviation of underpayment for capacity from the Business Plan values;	All
Production reliability (availability factory); Repair program completory. Production reliability (availability factory); Repair program completory. The ratio of debt and earnings before interest expense, taxes, depreciation, and annotization; Specific controlled costs; Quick ratio; Marginal profit; Payment for supplied energy; First reserves accounting: Innertory management; Innertory management; Innertory management; Innertory management; Interestives a construction of the annual comprehensive procurement program (effectiveness of bidding procedures); Innertory management; Innertory management; Interestive a reserve a scounting; Innertory management; Interestive a reserve a scounting of the company branches; Interestive in the secured facilities of the Company branches; Interestive in the secured facilities of the Company branches; Interestive in the secured facilities of the Company branches; Interestive in the secured facilities of the Company branches; Interestive in the secured facilities of the Company branches; Interestive in the secured facilities of the Company branches; Interestive in the secured facilities of the Company branches; Interestive in the secured facilities of the Company branches; Interestive in the secured facilities of the Company branches; Interestive in the secured facilities of the Company branches; Interestive in the secured facilities of the Company branches; Interestive in the secured facilities of the Company branches; Interestive in the secured facilities of the Company branches; Interestive in the secured facilities of the Company branches; Interestive in the secured facilities of the Company branches; Interestive in the secured facilities of the Company branches; Interestive in the secured facilities of the Company branches; Interestive in the secured facilities of the Director for Regional Development, who does not belong in top management Interestive in the secured facilities of the Director for Regional Development, who does not belong in top management Interestive in the	- EBITDA profitability	All
Repair program completion; Investment program efficiency; In Investment program efficiency; Investment program (effectiveness of bioding procedures); Inventory management; Investment program (effectiveness of bioding procedures); Inperior (effectiveness of courtered of effective for the definition of the annual comprehensive procurement program (effectiveness of bioding procedures); Inperior (effect	Operational	
Interstance program efficiency. The ratio of dobt and earnings before interest expense, taxes, depreciation, and amortization; Specific controlled costs; Quick ratio; Marginal profit; Payment for supplied energy; Full reserves accounting; Implementation of the annual comprehensive procurement program (effectiveness of bidding procedures); Inventory management; Lower side-supplier procurement; Lower side-supplier sid	- Production reliability (availability factor);	
- The natio of debt and earnings before interest expense, bases, depreciation, and amoritations; - Specific controlled costs; - Quick ratio; - Misripal profit; - Payment for supplied energy; - Fuel reserves accounting; - Implementation of the annual comprehensive procurement program (effectiveness of bidding procedures); - Implementation of the annual comprehensive procurement program (effectiveness of bidding procedures); - Implementation of the annual comprehensive procurement; - Absence of instances of occurrence of civil liability for the damage caused to private individuals and legal entities as well as to the state as a result of commission of an illegal interestion in the secured facilities of the Company branches, - Zero non-compliance with the require and zero fallures to timely detect facts and preconditions of material damage; - Total penalties and fines imposed by inspection authorities, including tax inspectorates; - Absence of operational errors in accounting and tax reporting Project-based - Project-based - Project-based - Project-based - Running the program to redesign power-plant heating networks; - Running the program to redesign power-plant heating networks; - Running the program to redesign power-plant heating networks; - Running the program to redesign power-plant heating networks; - Project-based - Operational - Repair program completion; - Project-based - Operational - Repair program completion; - Production reliability of the Director for Regional Development, who does not belong in top management - Development is the responsibility of the Director for Regional Development, who does not belong in top management - Development of debt and earnings before interest expense, taxes, depreciation, and amoritation) The ratio of debt and earnings before interest expense, taxes, depreciation, and amoritation; - The ratio of debt and earnings before interest expense, taxes, depreciation, and amoritation; - Region from from the sales of electric power; - Implementation of the annual comprehens	- Repair program completion;	Production
Specific controlled coats; Quick ratio; Quick ratio; Narginal profit; Payment for supplied energy; Field reserves accounting; Implementation of the annual comprehensive procurement program (effectiveness of bidding procedures); Inventory management; Absence of instances of occurrence of chil liability for the damage caused to private individuals and legal entities as well as to the state as a result of commission of an illegal intervention in the secured facilities of the Company hardenses. Zero non-compliance with the regime and zero failures to timely detect facts and precorditions of material damage; Zero non-compliance with the regime and zero failures to timely detect facts and precorditions of material damage; Zero non-compliance with the regime and zero failures to timely detect facts and precorditions of material damage; Zero non-compliance with the regime and zero failures to timely detect facts and precorditions of material damage; Absence of operational errors in accounting and tax reporting. Project-based Production and valuating an investment project to upgrade the generating equipment for competitive outtake; Production far and valuating an investment project to upgrade the generating equipment for competitive outtake; Proportion of R&D code in the responsibility of the Director for Regional Development, who does not belong in top management Production fractional Running the program to redesign power-plant healing networks; Production fractional Production fractional Repear program completion; Production reliability (waliability factor): Production reliability (waliability factor): Production reliability (waliability factor): Production reliability (waliability factor): Production fraction of the annual comprehensive procurement program (effectivenees of bidding procedures): Projection of instances of occurrence of crit liability for the damage caused to private individuals and legal entities as well as to the state as a result of commission of an illegal increase.	- Investment program efficiency;	
Absence of preatonal errors in accounting and valuating and responsibility of the Director for Regional Efficiency Improvement Program as approved by the Board of Directors; All project of the basic criteria under the Operational Efficiency Improvement Program as approved by the Board of Directors; Compliance with the responsibility of the Director for Regional Development, who does not belong in top management **Development** Diversional Regional Cooks in the responsibility of the Director for Regional Development, who does not belong in top management **Development** Alsonics of instances of occurrence of civil liability for the damage caused to private individuals and legal entities as well as to the state as a result of commission of an illegal instances of recurrence of civil liability for the damage caused to private individuals and legal entities as well as to the state as a result of commission of an illegal instances of occurrence of civil liability for the damage caused to private individuals and legal entities as a result of commission of an illegal instances of occurrence of civil liability for the damage caused to private individuals and legal entities as a result of commission of an illegal instances of occurrence of civil liability for the damage caused to private individuals and legal entities as a result of commission of an illegal instances of occurrence of civil liability for the damage caused to private individuals and legal entities as a result of commission of an illegal instance. **Development** Development** **Development** Development** Development** Development** **Development** Development** Developmen	- The ratio of debt and earnings before interest expense, taxes, depreciation, and amortization;	
Marginal profit; Payment for supplied energy; Fuel reserves accounting; Implementation of the annual comprehensive procurement program (effectiveness of bidding procedures); Implementation of the annual comprehensive procurement program (effectiveness of bidding procedures); Inventory management; Procurement; Absence of instances of courserce of end liability for the damage caused to private individuals and legal entities as well as to the state as a result of commission of an illegal intervention in the secured facilities of the Company branches; Zero non-compliance with the regime and zero failures to trinely detect facts and preconditions of material damage; Total penalties and fines imposed by inspection authorities, including tax inspectionates; Compliance with the regime and zero failures to trinely detect facts and preconditions of material damage; Total penalties and fines imposed by inspection authorities, including tax inspectionates; Compliance with the regime and zero failures to trinely detect facts and preconditions of material damage; Total penalties and fines imposed by inspection authorities, including tax inspectionates; Compliance with the regime and zero failures to trinely detect facts and preconditions of material damage; Project-based Project-bas	- Specific controlled costs;	Economics and finance
Payment for supplied energy; Fuel reserves accounting; Fuel reserves accounting: Implementation of the annual comprehensive procurement program (effectiveness of bidding procedures); Inventory management; Lower sole-supplier procurement; Absence of instances of occurrence of civil liability for the clamage caused to private individuals and legal entities as well as to the state as a result of commission of an illegal intervention in the secured facilities of the Company branches; Compliance with the regime and zero failures to timely detect facts and preconditions of material damage; Compliance with the regime and zero failures to timely detect facts and preconditions of material damage; Compliance with the regime and zero failures to timely detect facts and preconditions of material damage; Compliance with the regime and zero failures to timely detect facts and preconditions of material damage; Compliance with the regime and zero failures to timely detect facts and preconditions of material damage; Compliance with the regime and zero failures to timely detect facts and preconditions of material damage; Compliance with the regime and zero failures to timely detect facts and preconditions of material damage; Compliance with the regime and zero failures to timely detect facts and preconditions of material damage; Absence of operational errors in accounting and tax reporting. Applications of the basic criteria under the Operational Efficiency Improvement Program as approved by the Board of Directors; All Fulfillment of the basic criteria under the Operational Efficiency Improvement Program as approved by the Board of Directors; All Fulfillment of the basic criteria under the Operational Efficiency Improvement Program of RRD cods in the revenue Proportion of RRD cods in the revenue Production, Energy Markets, Development, Production, Energy Markets, Development Production reliability (availability factor); Production reliability (availability factor); Production reliability (availability factor); Production	- Quick ratio;	
Payment for supplementage energy; Fivel reserves accounting; Implementation of the annual comprehensive procurement program (effectiveness of bidding procedures); Invertory management; Absence of instances of courrence of civil liability for the damage caused to private individuals and legal entities as well as to the state as a result of commission of an illegal intervention in the secured facilities of the Company branches; Zero non-compliance with the regrime and zero failures to timely detect facts and preconditions of material damage; Zero non-compliance with the regrime and zero failures to timely detect facts and preconditions of material damage; Total penalties and fines imposed by inspection authorities, including tax inspectorates; Compliance with the reporting deadlines; Absence of penalties and fines imposed by inspection authorities, including tax inspectorates; Compliance with the reporting deadlines; Absence of penalties and fines imposed by inspection authorities, including tax inspectorates; Compliance with the reporting deadlines; Absence of penalties and fines imposed by inspection authorities, including tax inspectorates; All project-based Project-bas	- Marginal profit;	Francisco de la constanta
Implementation of the annual comprehensive procurement program (effectiveness of bidding procedures); Inventory management; Lower sole-supplier procurement; Absence of instances of occurrence of civil liability for the damage caused to private individuals and legal entities as well as to the state as a result of commission of an illegal intervention in the secured facilities of the Company branches; Zero non-compliance with the regime and zero failures to timely detect facts and preconditions of material damage; Total penalties and fines imposed by inspection authorities, including tax inspectorates; Compliance with the reporting deadlines; Absence of operational errors in accounting and tax reporting. Project-based Project-based Fulfillment of the basic criteria under the Operational Efficiency Improvement Program as approved by the Board of Directors; All Compling and valuating an investment project to upgrade the generating equipment for competitive outtake; Production of Relo costs in the revenue Development of Relo costs in the revenue Development is the responsibility of the Director for Regional Development, who does not belong in top management Quarterly KPIS Operational Operational Production reliability (variability factor); Production reliability (variability factor); Production for the annual comprehensive procurement program (effectiveness of bidding procedures); Absence of indiances of occurrence of civil liability for the damage caused to private individuals and legal entities as well as to the state as a result of commission of an illegal intervention in the secured facilities of the Company branches;	- Payment for supplied energy;	Energy markets
Inventory management; Lower sole-supplier procurement; Lower sole-supplier sole-supplie	- Fuel reserves accounting;	
Lower sole-supplier procurement; - Absence of instances of occurrence of civil liability for the damage caused to private individuals and legal entities as well as to the state as a result of commission of an illegal intervention in the secured facilities of the Company branches; - Zero non-compliance with the regime and zero failures to timely detect facts and preconditions of material damage; - Total penalties and fines imposed by inspection authorities, including tax inspectorates; - Compliance with the regime and zero failures to timely detect facts and preconditions of material damage; - Total penalties and fines imposed by inspection authorities, including tax inspectorates; - Compliance with the reporting deadlines; - Absence of potentional errors in accounting and tax reporting. - Project-based - Fulfillment of the basic criteria under the Operational Efficiency Improvement Program as approved by the Board of Directors; - Running the program to redesign power-plant heating networks; - Running the program to redesign power-plant heating networks; - Production of R&D costs in the revenue - Proportion of R&D costs in the revenue - Proportion of R&D costs in the revenue - Production of R&D costs in the responsibility of the Director for Regional Development, who does not belong in top management - Quarterly KPTs - Operational - Repair program completion; - Production reliability (availability factor); - The ratio of debt and earnings before interest expense, taxes, depreciation, and amortization; - Energy markets - Implementation of the annual comprehensive procurement program (effectiveness of bidding procedures); - Accounting - Company branches; - Compliance to currence of civil lability for the damage caused to private individuals and legal entities as well as to the state as a result of commission of an illegal intervention in the secured facilities of the Company branches;	- Implementation of the annual comprehensive procurement program (effectiveness of bidding procedures);	
Absence of instances of occurrence of civil liability for the damage caused to private individuals and legal entities as well as to the state as a result of commission of an illegal intervention in the secured facilities of the Company branches; Zero non-compliance with the regime and zero failures to timely detect facts and preconditions of material damage; Total penalties and fines imposed by inspection authorities, including tax inspectorates; Compliance with the reporting deadlines; Absence of operational errors in accounting and tax reporting. Project-based Fulfillment of the basic criteria under the Operational Efficiency Improvement Program as approved by the Board of Directors; Running the program to redesign power-plant heating networks; Proportion of R&D costs in the revenue * Development is the responsibility of the Director for Regional Development, who does not belong in top management Quarterly KPTs Operational Repair program completion; Production fielibility (availability factor); The ratio of debt and earnings before interest expense, taxes, depreciation, and amortization; Economics and finance Marginal income from the sales of electric power; Implementation of the annual comprehensive procurement program (effectiveness of bidding procedures); Absence of instances of occurrence of civil liability for the Company branches;	- Inventory management;	Procurement
intervention in the secured facilities of the Company branches; Zero non-compliance with the regime and zero failures to timely detect facts and preconditions of material damage; Total penalties and fines imposed by inspection authorities, including tax inspectorates; Compliance with the regoring deadlines; Absence of operational errors in accounting and tax reporting. Project-based Fulfillment of the basic criteria under the Operational Efficiency Improvement Program as approved by the Board of Directors; Compliang and valuating an investment project to upgrade the generating equipment for competitive outtake; Production Running the program to redesign power-plant heating networks; Production, Energy Markets, Development Production, Energy Markets, Development Production of R&D costs in the revenue Development is the responsibility of the Director for Regional Development, who does not belong in top management Quarterly KPIs Operational Repair program completion; Production reliability (availability factor); The ratio of debt and earnings before interest expense, taxes, depreciation, and amortization; Economics and finance Marginal income from the sales of electric power; Implementation of the annual comprehensive procurement program (effectiveness of bidding procedures); Absence of instances of cocurrence of civil liability for the damage caused to private individuals and legal entities as well as to the state as a result of commission of an illegal incorporate vell Corporate vell	- Lower sole-supplier procurement;	
Total penalties and fines imposed by inspection authorities, including tax inspectorates; Compliance with the reporting deadlines; Absence of operational errors in accounting and tax reporting. Project-based Fulfillment of the basic criteria under the Operational Efficiency Improvement Program as approved by the Board of Directors; All Production Running the program to redesign power-plant heating networks; Proportion of R&D costs in the revenue * Development is the responsibility of the Director for Regional Development, who does not belong in top management * Development is the responsibility of the Director for Regional Development, who does not belong in top management * Quarterly KPIs Operational Repair program completion; Production reliability (availability factor); Production reliability (availability factor); Fenduction from the sales of electric power; Implementation of the annual comprehensive procurement program (effectiveness of bidding procedures); James Development	- Absence of instances of occurrence of civil liability for the damage caused to private individuals and legal entities as well as to the state as a result of commission of an illegal intervention in the secured facilities of the Company branches;	Corporate veil
- Compliance with the reporting deadlines; - Absence of operational errors in accounting and tax reporting. Project-based - Fulfillment of the basic criteria under the Operational Efficiency Improvement Program as approved by the Board of Directors; - Compiling and valuating an investment project to upgrade the generating equipment for competitive outtake; - Running the program to redesign power-plant heating networks; - Proportion of R&D costs in the revenue - Proportion of R&D costs in the revenue - Development * Development is the responsibility of the Director for Regional Development, who does not belong in top management * Quarterly KPIs Operational - Repair program completion; - Production reliability (availability factor); - The ratio of debt and earnings before interest expense, taxes, depreciation, and amortization; - Marginal income from the sales of electric power; - Implementation of the annual comprehensive procurement program (effectiveness of bidding procedures); - Absence of instances of occurrence of civil liability for the damage caused to private individuals and legal entities as well as to the state as a result of commission of an illegal corporate vell - Corporate vell	Zero non-compliance with the regime and zero failures to timely detect facts and preconditions of material damage;	100 m 2 m 2 m 2 m 2 m 2 m 2 m 2 m 2 m 2 m
Absence of operational errors in accounting and tax reporting. Project-based	- Total penalties and fines imposed by inspection authorities, including tax inspectorates;	
Project-based Fufillment of the basic criteria under the Operational Efficiency Improvement Program as approved by the Board of Directors; All Compiling and valuating an investment project to upgrade the generating equipment for competitive outtake; Running the program to redesign power-plant heating networks; Proportion of R&D costs in the revenue * Development is the responsibility of the Director for Regional Development, who does not belong in top management Quarterly KPIs Operational Repair program completion; Production reliability (availability factor); The ratio of debt and earnings before interest expense, taxes, depreciation, and amortization; Marginal income from the sales of electric power; Implementation of the annual comprehensive procurement program (effectiveness of bidding procedures); All Production Production Production for microsoft occurrence of civil liability for the damage caused to private individuals and legal entities as well as to the state as a result of commission of an illegal intervention in the secured facilities of the Company branches;	- Compliance with the reporting deadlines;	Accounting
Fulfillment of the basic criteria under the Operational Efficiency Improvement Program as approved by the Board of Directors; Compiling and valuating an investment project to upgrade the generating equipment for competitive outtake; Running the program to redesign power-plant heating networks; Proportion of R&D costs in the revenue * Development is the responsibility of the Director for Regional Development, who does not belong in top management * Quarterly KPIs Operational Repair program completion; Production reliability (availability factor); Production reliability (availability factor); Production reliability (availability factor); Economics and finance Energy markets Energy markets Energy markets Energy markets Procurement Proc	- Absence of operational errors in accounting and tax reporting.	
Fulfillment of the basic criteria under the Operational Efficiency Improvement Program as approved by the Board of Directors; Compiling and valuating an investment project to upgrade the generating equipment for competitive outtake; Running the program to redesign power-plant heating networks; Proportion of R&D costs in the revenue * Development is the responsibility of the Director for Regional Development, who does not belong in top management * Quarterly KPIs Operational Repair program completion; Production reliability (availability factor); Production reliability (availability factor); Production reliability (availability factor); Economics and finance Energy markets Energy markets Energy markets Energy markets Procurement Proc	Project-hased	
- Compiling and valuating an investment project to upgrade the generating equipment for competitive outtake; - Running the program to redesign power-plant heating networks; - Proportion of R&D costs in the revenue * Development is the responsibility of the Director for Regional Development, who does not belong in top management - Quarterly KPIs Operational		All
Running the program to redesign power-plant heating networks; Proportion of R&D costs in the revenue * Development is the responsibility of the Director for Regional Development, who does not belong in top management Quarterly KPIS Operational Repair program completion; Production reliability (availability factor); The ratio of debt and earnings before interest expense, taxes, depreciation, and amortization; Marginal income from the sales of electric power; Implementation of the annual comprehensive procurement program (effectiveness of bidding procedures); Absence of instances of occurrence of civil liability for the damage caused to private individuals and legal entities as well as to the state as a result of commission of an illegal intervention in the secured facilities of the Company branches;		
Proportion of R&D costs in the revenue * Development is the responsibility of the Director for Regional Development, who does not belong in top management Quarterly KPIS Operational Repair program completion; Production reliability (availability factor); The ratio of debt and earnings before interest expense, taxes, depreciation, and amortization; Marginal income from the sales of electric power; Implementation of the annual comprehensive procurement program (effectiveness of bidding procedures); Absence of instances of occurrence of civil liability for the damage caused to private individuals and legal entities as well as to the state as a result of commission of an illegal intervention in the secured facilities of the Company branches;		
* Development is the responsibility of the Director for Regional Development, who does not belong in top management Quarterly KPIs Operational Repair program completion; Production reliability (availability factor); The ratio of debt and earnings before interest expense, taxes, depreciation, and amortization; Marginal income from the sales of electric power; Implementation of the annual comprehensive procurement program (effectiveness of bidding procedures); Absence of instances of occurrence of civil liability for the damage caused to private individuals and legal entities as well as to the state as a result of commission of an illegal intervention in the secured facilities of the Company branches;		
Quarterly KPIs Operational Repair program completion; Production Production The ratio of debt and earnings before interest expense, taxes, depreciation, and amortization; Marginal income from the sales of electric power; Implementation of the annual comprehensive procurement program (effectiveness of bidding procedures); Procurement Absence of instances of occurrence of civil liability for the damage caused to private individuals and legal entities as well as to the state as a result of commission of an illegal intervention in the secured facilities of the Company branches;	- Proportion of NSU costs in the revenue	
Operational Repair program completion; Production reliability (availability factor); The ratio of debt and earnings before interest expense, taxes, depreciation, and amortization; Marginal income from the sales of electric power; Implementation of the annual comprehensive procurement program (effectiveness of bidding procedures); Procurement Absence of instances of occurrence of civil liability for the damage caused to private individuals and legal entities as well as to the state as a result of commission of an illegal intervention in the secured facilities of the Company branches;	* Development is the responsibility of the Director for Regional Development, who does not belong in top management	
Repair program completion; Production reliability (availability factor); The ratio of debt and earnings before interest expense, taxes, depreciation, and amortization; Economics and finance Marginal income from the sales of electric power; Implementation of the annual comprehensive procurement program (effectiveness of bidding procedures); Procurement Absence of instances of occurrence of civil liability for the damage caused to private individuals and legal entities as well as to the state as a result of commission of an illegal intervention in the secured facilities of the Company branches;	Quarterly KPIs	
Production reliability (availability factor); The ratio of debt and earnings before interest expense, taxes, depreciation, and amortization; Marginal income from the sales of electric power; Implementation of the annual comprehensive procurement program (effectiveness of bidding procedures); Absence of instances of occurrence of civil liability for the damage caused to private individuals and legal entities as well as to the state as a result of commission of an illegal intervention in the secured facilities of the Company branches;	Operational	
- Production reliability (availability factor); - The ratio of debt and earnings before interest expense, taxes, depreciation, and amortization; - Marginal income from the sales of electric power; - Implementation of the annual comprehensive procurement program (effectiveness of bidding procedures); - Absence of instances of occurrence of civil liability for the damage caused to private individuals and legal entities as well as to the state as a result of commission of an illegal intervention in the secured facilities of the Company branches;	Repair program completion;	
- Marginal income from the sales of electric power; - Implementation of the annual comprehensive procurement program (effectiveness of bidding procedures); - Absence of instances of occurrence of civil liability for the damage caused to private individuals and legal entities as well as to the state as a result of commission of an illegal intervention in the secured facilities of the Company branches; - Corporate veil	- Production reliability (availability factor);	Production
- Implementation of the annual comprehensive procurement program (effectiveness of bidding procedures); - Absence of instances of occurrence of civil liability for the damage caused to private individuals and legal entities as well as to the state as a result of commission of an illegal intervention in the secured facilities of the Company branches;	- The ratio of debt and earnings before interest expense, taxes, depreciation, and amortization;	Economics and finance
- Implementation of the annual comprehensive procurement program (effectiveness of bidding procedures); - Absence of instances of occurrence of civil liability for the damage caused to private individuals and legal entities as well as to the state as a result of commission of an illegal intervention in the secured facilities of the Company branches;	- Marginal income from the sales of electric power;	Energy markets
- Absence of instances of occurrence of civil liability for the damage caused to private individuals and legal entities as well as to the state as a result of commission of an illegal intervention in the secured facilities of the Company branches;		
A	- Absence of instances of occurrence of civil liability for the damage caused to private individuals and legal entities as well as to the state as a result of commission of an illegal	
		Accounting

2.5. Investment Program

The investment activities of OGK-2 are mainly aimed at increasing the capacity of power plants while also ensuring high reliability, cost-effectiveness, and efficiency in general; other objectives include the replacement of the existing primary generating equipment with new high-performance equipment as well as the completion of new facilities under CSA and implementation of state-of-the-art technologies.

Actual capital investments totaled 6,661.5 million rubles in 2018, a 21.0% increase YoY.

Below are the most important projects completed in 2018 under the Retrofitting and Reconstruction Program:

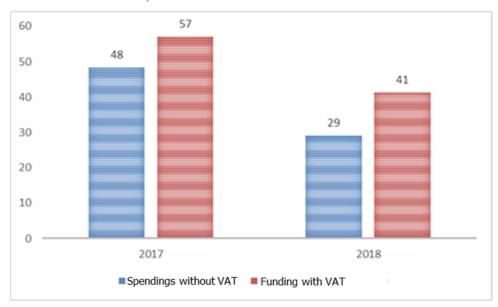
Projects	Achieved Benefits
Serovskaya GRES	
Modernization of the CCGT-420 gasturbine unit	preparedness for recertifying the installed capacity to 451 MW
Cherepovetskaya GRES	•
Modernization of the CCGT-420 gasturbine unit	• the UES System Operator registered the available capacity increase to 450 MW on May 1, 2018
Krasnoyarskaya GRES -2	
Retrofitting of Power Unit 2: APCS implemented	 automated electricity generation process control to ensure the preset quality and amounts;
	 better efficiency, reliability, and longevity of the equipment, including improved environmental performance;
	• better availability and flexibility of the power unit;
	• enforcement of compliance with information security requirements;
	improved occupational conditions for the operating personnel
Novocherkasskaya GRES	
Coal quality control system installed	• rapid coal quality testing;
	• more efficient claim processing upon solid fuel quality control on
	delivery; greater economic effect
Surgutskaya GRES-1	
Retrofitting of the instrumentation and	• automated electricity generation process control to ensure the preset
controls for power unit 7 with the	quality and amounts;
implementation of an APCS	• better efficiency, reliability, and longevity of the equipment, including improved environmental performance;
	• better availability and flexibility of the power unit;
	• enforcement of compliance with information security requirements;
	• improved occupational conditions for the operating personnel

2.6. Innovative Development

The electric power industry is a dynamic industry that actively uses state-of-the-art technology. To stay competitive, OGK-2, like other major power companies, is engaged in research and development to make its production activities more efficient as well as to implement innovative equipment.

An important role in this process is played by research and design (R&D). In 2018, R&D and innovation financing totaled 41.3 million rubles.

Innovation and R&D, million rubles



Priority to Combined-Cycle Gas Turbines (CCGT)

(informational spread)

OGK-2 CCGT data (the 2019 plan includes the GTP of the Groznenskaya TPP)

						Period					
Indicator	2009	2010	2011	2012	2013	2014	2015	2016	2017	2018	2019 (plann ed)
Number of CCGT units, pcs.		1 RGRE S		2 RGRE S, KiGRE S	4 RGRES, KiGRES , ATES	5 RGRE S, KiGRE S, ATES, ChGR ES	5	6 RGRES , KiGRE S, ATES, ChGRE S, SeGRE S	6	6	8 RGRES , KiGRE S, ATES, ChGRE S, SeGRE S, GTPP (GTP 1 and 2)
OGK-2 installed capacity, MW	17,74 7	17,86 9	17,85 7	18,088	17,995	18,421. 6	18,023	18,954. 6	18,997 .6.	18,82 8	18,998. 8
Installed CCGT capacity, MW		420	420	1,215	1,566	1,987. 6.	1,996. 6	2,416.6	2,420. 6	2,483	2,829.8

Basic operating indicators of CCGT at the Ryazanskaya, Kirishskaya, Cherepovetskaya, and Serovskaya GRES, as well as at the Adlerskaya TPP

Indicator	CCGT total	Share in OGK-2,
Electricity output, million kWh	12,478	21.2%
Heat generation, thous. Gcal	173	2.5%
Revenue, million rubles	33,344,1	24.8%
including:		
electricity sales, million rubles	15,938.0	19.9%
capacity sales, million rubles	17,133.0	31.4%
heat sales, million rubles	236.8	4.6%
energy purchase, million rubles	1,604.9	12.4%
fuel, million rubles	11,718.3	18.8%
Water for technological purposes	6.9	5.8%
margin of income, million rubles	20,013.9	30.6%

JSC OGK-2 ANNUAL REPORT

Basic operating indicators of CCGT at the Ryazanskaya, Kirishskaya, Cherepovetskaya, and Serovskaya GRES, as well as at the Adlerskaya TPP



Fuel Balance

Type of Fuel	Units of measurement	2014	2015	2016	2017	2018	2017 vs 2018, %
	million m3	13,074	12,196	13,470	12,878	12,181	-5.4
Gas	thousand tons of reference fuel	15,156	14,176	15,670	14,930	14,099	-5.6
	thousand tons	13,617	12,824	11,314	10,563	8,701	-17.6
Coal	thousand tons of reference fuel	8,124	7,537	6,618	6,386	5,381	-15.7
	thousand tons	51.29	18.75	18.61	29.59	26.63	-10.0
Fuel oil and diesel fuel	thousand tons of reference fuel	69.05	25.43	25.15	40.58	35.95	-11.4

Indicator	Conventional steam power unit	Cutting-edge CCGT	Steam-turbine[1] unit	Gas-turbine unit
Efficiency	35	53	33	28
Fuel consumption per kWh (SRFC)	360	235	370*	450**

^{*} this is the average electricity-related SRFC for the units of Plant 2, Ryazanskaya GRES, Plant 9, Novocherkasskaya GRES, Plant 10, Troitskaya GRES, at a mean efficiency of 33%.

As part of the CSA program, 6 CCGT have been installed by OGK-2 have an efficiency of 50% (cf. 35% efficiency of stand-alone steam-turbine units and 28% efficiency of gas-turbine units).

^{**} this is the average electricity-related SRFC of the Grozdenskaya TPP in 2019 given the commissioned units at a unit efficiency of 28%. The expected SRFC of the Grozdenskaya TPP in 2019 will be 350.57 g/kWh at rated parameters and a unit efficiency of 35.75%.

2.7. Information Technology

In 2018, OGK-2's power plants carried out a number of projects to implement automated commercial electricity metering systems, systems to exchange process data with the System Operator, local alert systems, and telecom systems. These projects considerably improved the Company's functional reliability. The data storage implementation project has transformed the existing computing infrastructure into a high-tech hardware platform that improves the fault-tolerance of services and efficiently solves the current and future problems using the available resources; the project uses cutting-edge IT and the best IT practices.

In **2018**, the following was done as part of advancing the Generating Company's Corporate Geoinformation System (GCGIS):

- implementing a **module for registering damaged** boiler heating surfaces, which helps collect data while monitoring the condition of such boilers for further use in repair programs;
- developing the **design solutions to forecast** the condition-adjusted cost of ownership of the core equipment. A methodological decision-making database has been compiled that contains data on actions that help improve cost-effectiveness and operating reliability of the equipment;
- successfully completed project for continuous **vibration testing of auxiliary rotating equipment**, which enables a transition from scheduled preventive repairs to condition-based repairs so as to optimize the operating costs.

During 2019, the Company plans to continue upgrading its local IT systems as well as to establish a fault- and disaster-tolerance data center.

3. Company's Performance

3.1. Operating indicators

In 2018, the generating operations of JSC "OGK-2" were not subject to any major disruptions, which ensured a stable operation of power plant equipment during the year and a reliable supply of heat and electricity to consumers.

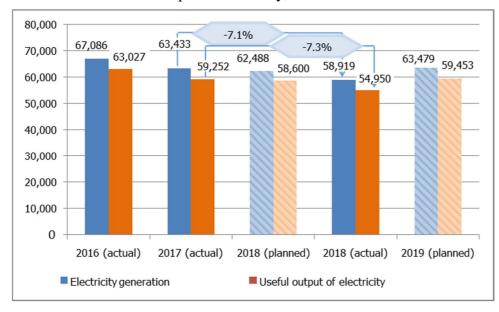
	Kev	operational	results fo	r 2016-2018	and expec	ted results for 2019
--	-----	-------------	------------	-------------	-----------	----------------------

Indicator	2016	2017	20	018	2017 vs.	2019
Indicator	(actual)	(actual)	planned	actual	2018,%	(planned)
Electricity output, million kWh	67,086.4	63,432.9	62,487.8	58,919.4	-7.1	63,479.0
Useful output of electricity, million kWh	63,027.0	59,251.5	58,600.1	54,949.5	-7.3	59,453.0
Heat output (output from collectors), thousand Gcal	6,897.5	6,759.4	6,527.0	7,007.2	3.7	6,460.3
Useful heat output to consumers, thousand Gcal	6,452.4	6,354.4	6,267.8	6,702.1	5.5	6,030.1
SRFC of electricity output, g/kWh	336.1	340.3	330.1	331.6	-8.7	330.3
SRFC of heat output, kg/Gcal	152.5	156.1	170.3	152.9	-3.2	165.9
ICLF, %	40.8	38.1	38.4	36.2	-1.6	38.4
Fuel consumption (thousand tons of reference fuel):	22,313.9	21,356.0	20,577.7	19,524.1	-8.6	20,882.5
- Coal	6,618.5	6,386.4	6,036.8	5,381.4	-15.7	6,077.1
- Gas	15,670.3	14,929.9	14,518.2	14,099.1	-5.6	14,788.4
- Fuel oil	25.2	40.6	22.7	35.9	-11.4	16.6

Electricity generation

In 2018, OGK-2 generated 58,919 million kWh of electricity, a 7.1% decrease YoY; the Company's share in the Russian electricity market remained stable at 6% to 7% of the total national electricity output in 2012–2018.

Generation and useful output of electricity, million kWh8



⁸ For the distribution of generation and useful output of electricity by various power plants, see Annex 1.

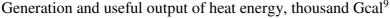
_

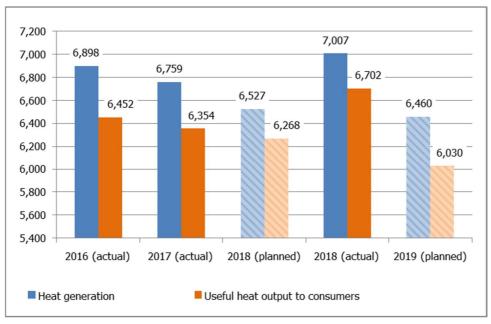
Heat output

Overall heat energy generation at JSC OGK-2 in 2018 amounted to 7,007 thousand Gcal, which is a 3.7% increase YoY.

Kirishskaya GRES, Surgutskaya GRES-1, and Krasnoyarskaya GRES -2 had the largest share in the heat energy generation volume at JSC OGK-2 in 2018.

For OGK-2, heat generation is seasonal in nature. The bulk of heat production falls in the period from October to April.





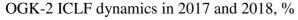
Installed capacity load factor

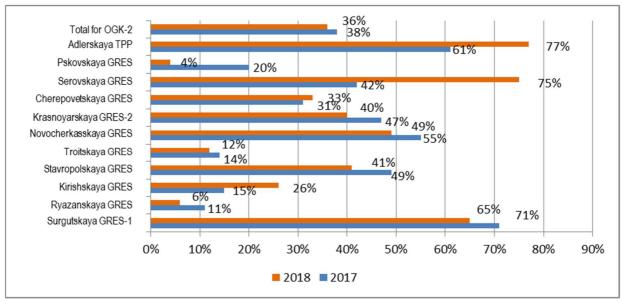
Installed Capacity Load Factor, or ICLF, depends directly on the generation of power plants, which is dependent on the demand for electricity. In 2018, ICLF dropped by 1% YoY.

The highest ICLF in 2018 was observed at the Adlerskaya GRES (77%) and Serovskaya GRES (75%). The largest increase in ICLF in 2018, as compared to 2017, was registered at the Serovskaya GRES (+33%).

_

⁹ For distribution of generation and useful output of heat energy by various power plants, see Annex 1





Specific Fuel Consumption

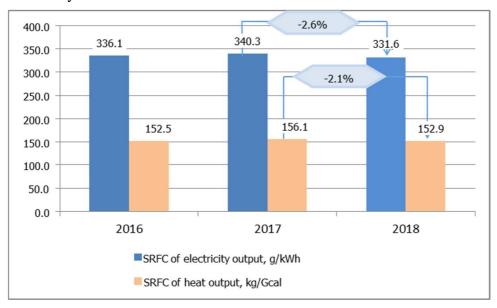
Conversion of natural fuel to conventional fuel allows for the implementation of total quantitative accounting of various types of fuel (solid, liquid, and gas) as well as for comparing the effectiveness of different types of fuel and the efficiency of various generating capacities.

In general, the specific reference fuel consumption (SRFC) for electricity generation at JSC OGK-2 rose by 8.7 g/kWh in 2018 as compared to 2017, while the specific consumption of reference fuel for heat output dropped by 3.2 kg/Gcal.

Factors contributing to the lower electricity-related SRFC:

- higher contribution from the high-performance CCGT equipment at the Kirishskaya GRES, Adlerskaya TPP, Serovskaya GRES, and Cherepovetskaya GRES;
- lower contribution from the coal-fired facilities of the Krasnoyarskaya GRES-2, Novocherkasskaya GRES, Troitskaya GRES, and 1st stage of the Ryazanskaya GRES, where the SRFC is above average;
- decommissioning the inefficient coal-fired facilities of the Serovskaya GRES.





Fuel Balance

The technological process of heat and electricity generation leads to the use of different fuels as the main raw material by JSC "OGK-2". The fuel balance of JSC OGK-2 uses coal on a par with gas as the main fuel. Starting, reserve, and emergency fuels are fuel oil and diesel fuel.

The fuel structure of JSC OGK-2 is dominated by gas. In particular, gas is used as the main fuel at Surgutskaya GRES-1, the 2nd and the 3rd stages of Ryazanskaya GRES, Stavropolskaya GRES, Kirishskaya GRES, Pskovskaya GRES, and Adlerskaya TPP as well as the CCGT-450 power units at Cherepovetskaya GRES and at Serovskaya GRES. Coal is the main fuel for the first stage of Ryazanskaya GRES, Troitskaya GRES, and Krasnoyarskaya GRES-2. The Novocherkasskaya GRES and the first stage of the Cherepovetskaya GRES can use both gas and coal as the main fuel to produce heat and electricity, which allows for adjusting the fuel balance in case of fluctuations in prices for these fuels.

At the same time, five power plants of JSC "OGK-2" (the 1st and the 2nd stages of the Ryazanskaya GRES, the Novocherkasskaya GRES, the Troitskaya GRES, the Krasnoyarskaya GRES-2, and the Cherepovetskaya GRES) can also use fuel oil as starting fuel while three stations (the Ryazanskaya GRES, the Stavropolskaya GRES, and the Kirishskaya GRES) also use fuel oil as reserve fuel. CCGT-450 at the Cherepovetskaya GRES and CCGT-450 at the Serovskaya GRES and the Adlerskaya TPP can use diesel fuel in small amounts in case of emergency.

The strategy of JSC "OGK-2" in the field of fuel supply is aimed at optimizing the fuel balance in order to minimize the costs of the Company. It provides for the maximum possible substitution of expensive fuels with cheaper fuels, for the fuel purchases through competitive procedures, and for conclusion of long-term contracts for the supply of fuel.

In 2018, the Company's fuel balance was as follows: coal accounted for 27.6% of the total fuel consumption, gas for 72.2%, and fuel oil for 0.2%. In 2017, fuel consumption dropped by 2.3%, gas consumption rose by 2.3%, oil fuel consumption didn't change.

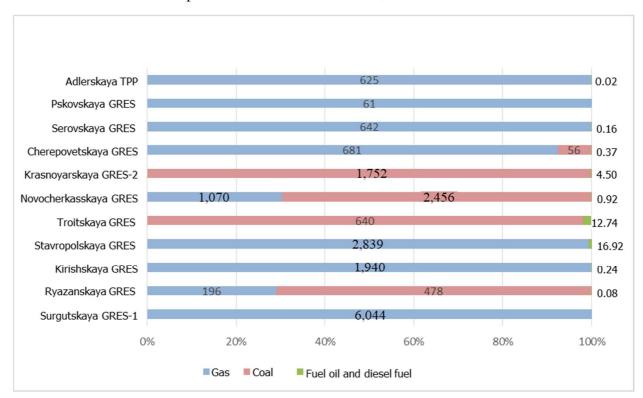
In 2018, gas consumption totaled 8.7 billion tons, which is a 1.9 million t or 17.6% drop YoY; gas consumption dropped by 0.7 million m³ or 5.4% to 12.2 million m³. A higher gas share in the fuel balance and the resultant lower coal share can be explained by the following factors:

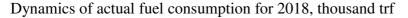
JSC OGK-2 ANNUAL REPORT

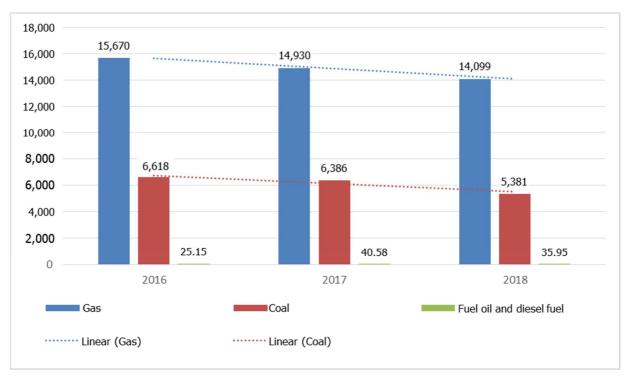
- higher contribution from the gas-fired facilities of the Kirishskaya GRES, Adlerskaya TPP, and Cherepovetskaya GRES;
- lower contribution from the coal-fired generating facilities of the Krasnoyarskaya GRES, Novocherkasskaya GRES, Troitskaya GRES, and Ryazanskaya GRES;
- decommissioning the coal-fired generating facilities at the Serovskaya GRES;
- higher contribution of heat from the gas-fired facilities of the Surgutskaya GRES-1, Kirishskaya GRES, and the oil fuel-fired boilers of the Ryazanskaya GRES;
- lower contribution from the coal-fired facilities of the Troitskaya GRES and Ryazanskaya GRES.

Fuel oil and diesel consumption totaled 26.6 thousand tons in 2018.

OGK-2 actual fuel consumption and breakdown for 2018, thousand trf







Repairs

The Company seeks to maintain the good and serviceable condition of its fixed assets while optimizing the repair and maintenance costs.

To ensure the required reliability of power supply, the Company overhauled and/or medium-repaired 18 turbines with a total power of 4,499 MW, as well as 26 boilers with a steam output of 14,440 t/h in 2018; the Company also carried out advanced maintenance. The following overhauls began in 2017 and completed in the reporting year:

- extended current repairs of the 260-MW Plant 4 unit, Ryazanskaya GRES;
- overhaul of the 60-MW turbine, Plant 2T, Kirishskaya GRES;
- overhaul of the 290-MW Plant 6 unit, Novcherkasskaya GRES.

Servicing the New Generation Facilities

The most efficient and sophisticated new generating facilities are focused upon in operation and maintenance alike.

The Company designed and implemented a series of measures aimed at timely service maintenance and adoption of preventive measures to reduce the risks of accidents and to enhance the equipment reliability.

To provide reliable power supply as well as to ensure accident-free and cost-effective operation, the Company inspected the gas turbines of the advanced power units: two CCGT-180 at the Adlerskaya TPP, CCGT-450 at the Cherepovetskaya GRES; besides, we carried out the technically sophisticated advanced hot-section inspection (aHSI) of the CCGT-420 gas turbine, Serovskaya GRES.

ISC OGK-2 ANNUAL REPORT

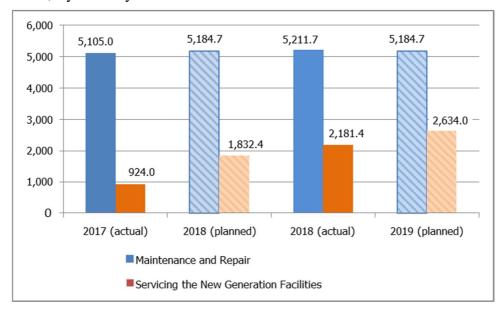
Specialized organizations were involved in servicing the STU-300 at the Novcherkasskaya GRES, which operates Russia's only circulating fluidized bed (CFB) boiler, and the STU-660 at the Troitskaya GRES, which extensively uses imported tech.

As part of the CCGT-450 aHSI at the Serovskaya GRES, the gas turbine was upgraded and successfully tested to recertify the installed capacity at 450 MW.

Besides, unscheduled repairs were carried out at the GTP 21 and 22 of the Adlerskaya TPP to eliminate the identified defects.

Goals for 2019

The basic strategic objectives for service laid out for 2019 are to keep the basic and auxiliary new generating facilities intact and reliable; to inspect the CCGT-800, Kirishskaya GRES, CCGT-450, Cherepovetskaya GRES, CCGT-450, Serovskaya GRES, and the two CCGT-180, Adlerskaya TPP, on a scheduled basis; to timely service the steam-turbine units (STU) of the new generating units: the 660-MW Unit 10, Troitskaya GRES, the 330-MW Units 9, Novocherkasskaya GRES, and 2, Ryazanskaya GRES.



Dynamics of, and plans for, repairs and maintenance of new generating facilities, million rubles

The 2018 rise in the actual costs of servicing the new generating facilities as compared to 2017 was due to the CSA program, the newly commissioned facilities, as well as uniform allocation of regular major costs of servicing the CCGT units to expenditure accounts in program to the STU equivalent operating hours (EOH).

3.2. Financial results (IFRS)

Thanks to the increased revenues and controlled costs, the Company managed to considerably increase its profits in 2018 as compared to the preceding year.

EBITDA totaled 26,936 million rubles in 2018; the profits amounted to 8,305 million rubles, a 15.3% increase YoY.

Key Financial Indicators (IFRS), million rubles; coefficients

Indicator	2017 / As at December 31, 2017	2018 / as at December 31, 2018	Change [%]
Revenue	141,308	143,227	1.4%
Operating expenses, including	122,213	127,505	4. 3%
depreciation	11,265	12,970	15.1%
Losses due to the impairment of financial assets	3,597	1,756	(51.2)%
EBITDA Profit from operating activities + Depreciation	26,763	26,936	0.6%
EBITDA margin (EBITDA / Revenue), %	18.9%	18.8%	(0.5)%
Operating cash flow (cash flows from operating activities)	24,741	30,940	25.1%
Cash flow from operating activities before changes in working capital and payment of profit tax	30,210	32,886	8. 9%
Free cash flow according to the Statement of Cash Flows: Cash flows from operating activities — Acquisition of fixed assets and intangible assets	14,501	21,895	51.0%
Net working capital	8,304	7,756	(6.6)%
Net profit (loss)	7,201	8,305	15.3%
Net profit margin Net profit / Revenue, %	5.1%	5. 8%	13.7%
Equity	121,013	127,316	5.2%
Net debt	54,194	40,494	(25.2)%
Net debt / Equity This is the borrowed funds to equity ratio. The lower it is, the more financially stable is the company.	0.45	0.32	(28.8)%
EBITDA / Interest paid Interest coverage ratio. The lower it is, the less is the company's debt burden.	4.7	6.3	34.0%
Net debt/EBITDA This ratio shows how many annual profits of the company is needed to cover its net debt.	2.0	1.5	(25.0)%
ROE (net profit/equity) This coefficient shows how efficiently the Company uses its equity.	5.95%	6.52%	9.6%

Revenue

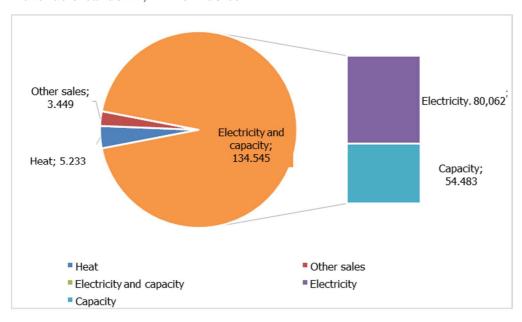
Revenue, million rubles

Indicator	2017	2018	Change [%]
Electricity and capacity	133,355	134,545	0.9%
Heat	5,014	5,233	4.4%

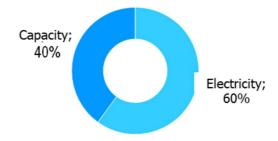
JSC OGK-2 ANNUAL REPORT

Other sales	2,939	3,449	17. 4%
Total	141,308	143,227	1.4%

Most of the revenue (93.9%) was gained from the sales of electricity and capacity. Revenue breakdown, million rubles



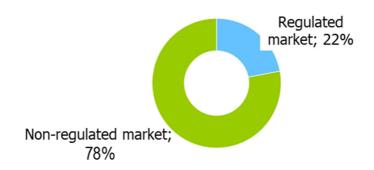
Electricity and capacity sales revenue breakdown for 2018



The Company's revenues from the wholesale of electricity and capacity totaled 127,563 million rubles in 2018, of which 73,080 million rubles came from electricity sales, and 54,483 million rubles came from capacity sales.

Most electricity sales are done in the free market.

Wholesale-market electricity sales breakdown for 2018



The structure of major electricity and capacity purchasers in the wholesale market did not alter significantly. OGK-2 also sells heat and electricity in the retail market. Actual electricity sales under various agreements totaled 1,637.5 MWh. Revenues from the retail electricity market totaled 6,982 million rubles. Heat was mainly sold to wholesale resellers and public utilities in the cities in the power plant vicinity. Heat sales revenue totaled 5,233 million rubles

Operating expenses

Variable expenses¹⁰

Variable expenses, million rubles

Indicator	2017	2018	Change [%]
Fuel expenses	66,298	62,353	(6,0%)
Purchased electricity/heat/capacity costs	12,966	12,943	(0.2%)
Environmental fees	211	192	(8,9%)
Total variable expenses	79,475	75,488	(5.0%)

The reporting period saw a 5.0% drop in variable expenses. This was mainly due to a 6.0% reduction of fuel expenses, which in its turn was due to lower output, hence lower fuel consumption (13% less consumed coal and 4% less gas).

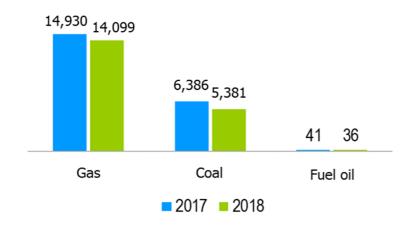
-

¹⁰ Distribution of variables and fixed costs is based on the managerial reporting data.

Fuel expenses, million rubles



Fuel consumption (thousand tons of reference fuel):



The costs of purchased electricity and capacity did not change significantly. Lower environmental costs were mainly due to lower output.

Fixed expenses¹¹

Fixed expenses, million rubles

Indicator	2017	2018	Change [%]
Employee Remuneration	8,135	8,824	8. 5%
Repair and maintenance costs	4,057	4,305	6.1%
System Operator Service Costs	2,049	2,048	(0.1%)
Taxes other than profit tax	3,665	4,249	(15.9%)
Lease payments	2,613	2,354	(9.9%)
Other fixed expenses	10,953	17,267	57.6%
Total fixed expenses	31,473	39,047	24.1%

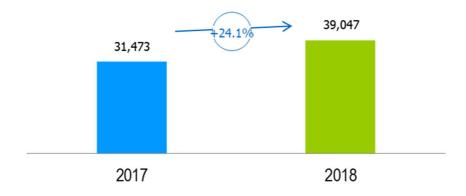
Fixed costs rose by 24.1%. Below are the main contributing factors:

60

 $^{^{\}rm 11}$ Distribution of variables and fixed costs is based on the managerial reporting data.

- higher remuneration costs was mainly due to recognizing the retirement benefits as income in 2017;
- higher repair and maintenance costs were mainly due to new facilities commissioned under the CSA;
- higher taxation (except the income tax) was mainly due to higher property taxes, which in their turn were due to legislative changes and commissioning the 1st startup system at the Troitskaya GRES
- sundry fixed costs rose due to recognizing the impairment of fixed assets at the year-end 2018.

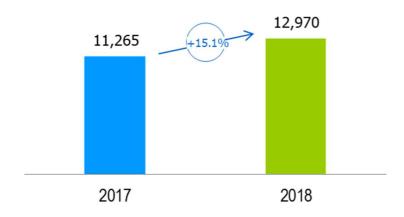
Fixed expenses, million rubles



Depreciation

15% higher depreciation costs were due to higher value of the fixed assets, which was contributed by commissioning new fixed assets at the Troitskaya and Cherepovetskaya GRES in 2018.

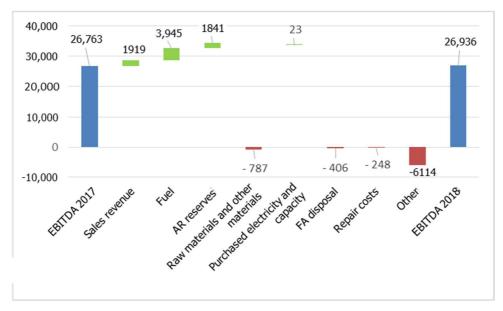
Depreciation, million rubles



EBITDA and Profit Generation

In 2018, EBITDA rose by 174 million rubles, or 0.6% YoY, which was contributed to various factors:

EBITDA factor analysis, million rubles



Debt Liabilities

Short-term Liabilities Structure, million rubles

Indicator	Currency	Effective interest rate as at December 31, 2018	2017	2018	Change [%]
Short-term portion of long-term borrowings	rubles	7.10% to 8.83%	1,317	8,507	546%
Short-term portion of bonded loans	rubles	7.11% to 7.12%	114	89	(22)%
Short-term portion of finance lease obligations	rubles	26.52% to 27.29%	12	15	25%
Total			1,443	8,611	497%

Long-term Liabilities Structure, million rubles

Indicator	Currenc y	Effective interest rate	Maturity on December 31, 2017	2017	2018	Change [%]
Long-term loans	rubles	8.00% to 8.83%	2021 to 2025	33,759	22,659	(33)%
Long-term credits	rubles	7.10%	2020	14,110	9,110	(35)%
Bonded loans	rubles	7.11% to 7.12%	2020 to 2021	10,000	6,683	(33)%
Lease obligations	rubles	26.52% to 27.29%	2020	23	8	(65)%
Total				57,892	38,460	(34)%

As at December 31, 2018 borrowings totaled 47,071 million rubles, a 20.7% drop YoY.

Long-term debt totaled 38,460 million rubles as at December 31, 2018.

Short-term debt totaled 8,611 million rubles as at December 31, 2018.

Such change in the structure of borrowings was mostly due to the refinancing of loans and bond loans.

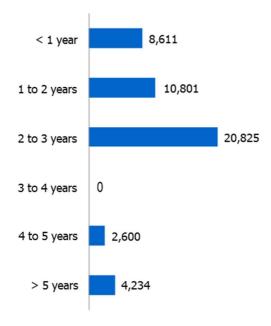
Structure of Borrowings, million rubles



Short-term borrowings and short-term portion of longterm borrowings

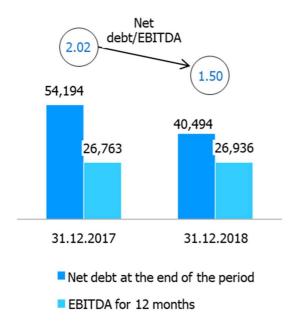
Long-term borrowings

Diversification of Borrowings by Maturity as at December 12, 2018, million rubles



Effective interest rates were at 7.10% to 8.83% in the reporting period. As at December 31, 2018 the Company's net debt totaled 40,494 million rubles.

Net debt, million rubles



Financial results (RAS) 3.3.

Key financial results for 2016–2018 and expected results for 2019, million rubles. Summary of financial results and projections for 2019¹²

Indicator	2016	2017	2018	2018 Change YoY, %	2019 (forecast)
Revenues from sales of goods, work, services, including:	134,285	139,613	140,870	0.9%	138,070
- Electricity sales	86,073	82,795	80,062	(3.3%)	74,731
- Capacity sales	42,193	50,561	54,483	7.8%	57,255
- Heat sales	5,032	5,015	5,203	3.8%	4,962
- Other incomes from day-to-day activities	987	1,243	1,121	(9.8%)	1,122
Cost of sold goods, products, work and services:	117,618	118,286	117,098	(1.0%)	118,524
• Variable costs, including:	80,626	79,348	75,380	(5.0%)	76,281
- Fuel costs	68,894	66,292	62,353	(5.9%)	68,736
- Purchased electricity (capacity) from the wholesale market	11,613	12,931	12,907	(0.2%)	7,400
- Water for technological purposes	121	125	120	(4.0%)	144
Semi-fixed costs, including:	36,991	38,937	41,718	7. 1%	42,243
- Raw materials and other materials	3,535	2,663	3,490	31.1%	3,316
- Productional work and services	8,148	8,340	8,723	4.6%	6,825
- Depreciation	7,030	8,734	9,717	11.3%	10,232
- Payroll expenses and social contributions	6,886	7,118	7,387	3.8%	7,514
- Private pension provision	110	70	63	(10.2%)	69
- Water tax and fees for using water bodies	1,546	1,874	2,033	8.5%	2,353
- Other expenses	9,734	10,136	10,304	1.7%	11,935

¹²According to the 2019 Business Plan.

Indicator	2016	2017	2018	2018 Change YoY, %	2019 (forecast)
Gross profit	16,667	21,327	23,772	11.5%	19,546
Administrative expenses	2,518	2,550	3,046	19.5%	4,565
Sales profit (loss)	14,148	18,777	20,725	10.4%	14,981
Profit (loss) before tax	5,569	9,566	14,312	49.6%	11,083
Net profit (loss) for the reporting period	3,497	6,653	11,148	67.6%	8,423
EBITDA*	16,624	22,775	27,605	21. 2%	24,490
EBITDA profitability, %	12.4%	16.3%	19.6%	20.1%	17.7%

^{*} EBITDA means earnings before interest, taxes, depreciation, and amortization

Financial condition indices

The indices that are used to assess the financial condition of OGK-2 are the following financial indices, which are calculated on the basis of accounting statements in accordance with the applicable RAS requirements:

Indicator	Formula for calculating indices	Recommended Values	2016	2017	2018
Liquidity indices					
Absolute liquidity ratio	(Cash + Short-term financial investments) / Short-term liabilities	>0.15	0.09	0.26	0.35
Quick assets ratio	(Cash+Short-term financial investments+ Accounts receivable of less than 12 months) / Short-term liabilities	>0.95	0.43.	1.05	0.88
Current liquidity ratio	Current assets / Current liabilities	>1	0.64	1.67	1.39
Financial soundness	indices				
Equity to total assets ratio	Equity / Total assets	>0.8	0.57	0.60	0.64
Returns indices					
Return on sales (ROS),%	(Profit from sales/Revenue from sales) *100	>15%	10.54	13.45	14.71
Return on equity (ROE),%	(Net income / Equity equity)*100	>5%	3.08	5.54	8.60
Return on assets (ROA),%	(Net profit/Total assets) *100	>3%	1.73	3.31	5.54
Indices of business ac	etivity				
Dynamics of accounts receivable (AR)	(AR at the end of the reporting period - AR at the end of the reference period) / AR at the end of the reference period	-	(6.51)	(10.37)	(8.34)
Dynamics of accounts payable (AP)	(AP at the end of the reporting period - AP at the end of the reference period) /AP at the end of the reference period	-	27.1	19.21	-6.11

JSC OGK-2 ANNUAL REPORT | 2018

Indicator	Formula for calculating indices	Recommended Values	2016	2017	2018
Ratio of accounts receivable to accounts payable	AR at the end of the reporting period / AP at the end of the reporting period	>1	1.09	0.76	0.62

4. Sustainable Development

We combine traditions that span over many generations, but we also pursue evolution to meet the imperatives of the time. We operate equipment that was commissioned decades ago, but we also implement state-of-the-art technology to become stronger. We seek greater efficiency and a rightful place in the market. This is the only way to update our generating facilities and to ensure the best conditions for our team. The main goal is the same for all generations of power engineers: to supply power to consumers reliably and uninterruptedly.

This can only be done on the principles of the Company's responsible attitude towards people, the environment, and the society. Responsibility lays the foundations for our basic corporate values that are intended to ensure the Company's sustainable development. In our pursuit of openness and transparency, we openly and honestly exchange information with all stakeholders.

4.1. Corporate values

Corporate values of the Company:

- Professionalism: deep knowledge of one's specialty, timely and quality accomplishment of tasks, constant perfection of professional knowledge and skills.
 - Initiative: activity and independence of personnel in the production process optimization.
- Economy: responsible and careful approach to the use of the Company's assets, to own work time, and work time of other personnel.
 - Mutual respect: team spirit in work, trust, benevolence, and cooperation in achieving goals.
- Openness for a dialogue: open and honest exchange of information, readiness to jointly come up with an optimal solution.
- Continuity: respect for labor and experience of older generations, communication of beginners with labor veterans, professional training and tutorship.
- Image: use of techniques and strategies aimed at creating a positive opinion of the Company.

The corporate values of OGK-2 are outlined in the Code of Conduct approved by the Board of Directors October 2, 2014. Alongside with the Company's Strategic Objectives document and the Corporate Governance Code, the Code of Conduct is fundamental to the sustainable development of OGK-2 and is integral to the Company's corporate culture.

The Code establishes rules of business conduct that match the generally accepted norms of conduct in such aspects as:

- Company-employee relations;
- environmental protection;
- conflicts of interests:
- intra-family cooperation;
- presents;
- use of the Company's assets and resources, use of information;
- relations with competitors and counterparties;
- relations with investors;

- relations with the state;
- anti-corruption;
- relations with the controlled legal entities;
- corporate style;
- personal conduct.

The Committee for Corporate Ethics is responsible for ensuring compliance with the requirements and provisions of the Code of Conduct of JSC "OGK-2". The Company's personnel may contact the Committee by e-mail or by using the hot line.

4.2. Stakeholders

OGK-2 adheres to the principles of open and honest information exchange, and is ready to cooperate with stakeholders to find the best solution.

Residents of the regions where OGK-2 operates may as their questions about the environmental impact of the Company's production facilities by request. PR specialists and experts from the relevant units of the Company are there to promptly respond to such requests.

To optimize its cooperation mechanisms, the Company has identified several key stakeholder groups. Below are the main principles of such categorization:

- commonality of stakeholders' interests and expectations from the Company;
- nature of stakeholders' influence on the Company's development priorities and their attainment;
- Company's tools for cooperation with stakeholders.

Stakeholders	Information Exchange and Cooperation Topics
Investment community (shareholders and investors) Capital providers (creditors and rating agencies)	 financial and operational indicators, investment programs, Dividend Policy, increase in shareholder value, optimization of production and cost reduction, Company's development priorities financial and operational indicators, investment programs, debt indicators and debt portfolio structure, Credit Policy,
Local communities (local population, civil society organization, and local authorities)	 Credit Folicy, Company's development priorities uninterrupted heat and electricity supply, observance of environmental norms and standards, energy saving and energy efficiency, compliance with safety standards and regulations, creation of jobs and remuneration level, taxes, charity, hosting joint events with public organizations and local authorities, contribution to the development of the local infrastructure, business development
Customers (wholesale heat, electricity, and capacity purchasers, including guaranteeing suppliers and major industrial consumers)	 uninterrupted heat and electricity supply, operational indicators, investment programs, connection terms and conditions,

JSC OGK-2 ANNUAL REPORT | 2018

Stakeholders	Information Exchange and Cooperation Topics
	• improving the efficiency,
	Company's development priorities
Government of the Russian	 uninterrupted heat and electricity supply,
Federation, sectoral ministries	 operational and financial indicators,
and agencies, regional	• investment programs,
executive authorities	 improving the efficiency,
	Company's development priorities
Environmental organizations	 observance of environmental norms and standards,
	 reduction / increase in all kinds of production-related environmental
	impact,
	 environmental protection programs and activities,
	• investment programs,
	 energy efficiency improvement,
	Company's development priorities
Suppliers of goods and	• creditworthiness,
services	 procurement rules and transparency,
	• environmental, technical, and other regulations and standards for supplier
	selection,
	• investment programs,
	Company's development priorities
Employees and trade unions	 observance of environmental norms and standards,
	 compliance with safety standards and regulations,
	 creation of jobs and remuneration level,
	 social security and healthcare,
	 opportunities for professional growth and development,
	• corporate culture,
	 business development

4.3. **Approaches to Sustainable Development Management**

The Company's approaches to sustainable development processes and their management are based on the principles set forth in the UN Declaration on Environment and Development.

The Company focuses on compliance with environmental laws, improving occupational and environmental safety, and gradual effective reduction of negative industrial environmental footprint.

OGK-2 Activities and UN Sustainable Development Goals

September 25, 2015 the UN Headquarters in New York saw world leaders, including Heads of State and Government, approve the Post-2015 Development Agenda titled Transforming Our World: the 2030 Agenda for Sustainable Development. The agenda contains 17 goals and 169 targets.



OGK-2 focuses on the UN Sustainable Development Goals in its business.

UN	Associated clauses of the Report
goal	
3 WHI AIRS	HR and Social Partnership
4 SOMITY ESSENTISM	Human Capital
7 one cost and cost a	Company's Performance
8 Icomme Growth	Human Capital

9 INDISTRIBUÇIATINA, INDISTRIBUÇIAN INDISTRIBUCIAN INDISTRIBUÇIAN INDISTRIBUÇIAN INDISTRIBUÇIAN INDISTRIBUÇIAN	Innovative Development
11 SPECIAL PRINCIPLE OF STITLINGERS	Company's Performance
12 ESTANSIBILITIES AND FRANCISM	Environmental Protection
15 CONSTRUCTION OF THE PROPERTY OF THE PROPERT	Environmental Protection

Corporate Reporting and ESG Factors¹³

The today's financial statements are no exclusive source of information for investors. This is why companies must disclose more nonfinancial data for better transparency and investment attractiveness. Requirements to disclose nonfinancial data in the reports are set forth in disclosure standards. Disclosing how climate risks would affect the Company's business is one of the focal points for investors.

Possible climate impacts on OGK-2 business

Type	Climate risks	Potential financial impacts					
	Process risks						
Fransitional risks	 Substituting the products and services with greener counterparts Costs of transition to greener technologies 	 Write-off and premature disposal of assets R&D costs of new and alternative technologies Capital investments in technological advancement 					
tior	Market risks						
Transi	Changing consumer behaviorMore expensive raw materials	 Lower demand for goods and services due to changing consumer preferences Higher production costs due to stricter requirements and expensive raw materials 					
Type	Climate opportunities	Potential financial impacts					
Resource efficiency	 Use of more efficient modes of transport Use of more efficient processes Greener construction 	 Lower operating costs due to higher efficiency and lower costs Higher production capacity and revenue Higher value of fixed assets 					
Energy sources	Use of greener energy sourcesUse of new technologies	 Lower operating costs Capital availability due to investors' interest in greener industries Reputational gains 					

4.4. Environmental Protection

The activities of OGK-2 are directly linked to the use of natural resource and have an environmental impact. This is why the Company does its best to minimize the environmental damage it causes and allocates considerable funding for the activities in this field.

The management of OGK-2 are aware of their responsibility for the environment, the environmental risks, and the health of people residing in the TPP areas. The OGK-2 Sustainable

_

¹³ Environmental, social, and governance (ESG) factors are the three primary factors of evaluating the sustainability and ethical impact of investments in a company or business.

JSC OGK-2 ANNUAL REPORT

Development Strategy is based on the principles of environmental safety and parity of economic, social, and environmental values.

Environmental Protection Activities

Over the course of the reporting year, the Company's branches took considerable environmental effort to protect the air; clean the wastewaters; protect the environment against noise, vibration, and sundry impacts; protect and reclaim land, surface- and groundwaters; and enable safe waste disposal.

Environmental activities of power plants in 2018

OGK-2 Branch	Actions		
Krasnoyarskaya GRES -2	 Overhaul of boiler ash traps and exhaust units of fuel feeders; Reduction of contaminated wastewater discharge; Land reclamation; stocking the Krasnoyarsk Reservoir of the Yenisey River basin with starlet fingerlings (18,640 specimens) 		
Novocherkasskay a GRES	 Development and landscaping of sanitation zones; protection of the aquatic buffers of canals; Metrological certification and maintenance of the SIRENA cooling water metering system to reduce water losses; Reducing the use of water for industrial needs 		
Pskovskaya GRES	stocking the reservoir of the Shelon river, Dedovichsky District, with pike-perch fingerlings		
Ryazanskaya GRES	Monitoring aquatic biological resources of the Novomichurinsk reservoir at the Pronya river		
Serovskaya GRES	 Decommissioning the coal-fired generating facilities and full transition to natural gas as the primary fuel reduced the environmental burden; developing a project for the reclamation of the gold dump 		
Surgutskaya GRES-1	Sludge dump site was cleaned and can now be used for more than 10 years ahead without causing an overspill of sludge waters, which effectively prevents any negative impact on the Surgutskoye reservoir, the Ob river		
Troitskaya GRES	 Actions taken to protect the air from ash-dump dust; Construction of flue gas desulphurization works 		

Employees of all branches are traditionally among those who participate in volunteer community services to clean and landscape not only the power-plant areas, but other locations as well. In 2018, more than 1,500 employees took part in environmental campaigns; they landscaped the local areas, eliminated unauthorized dumpsites, helped clean reservoirs and adjacent areas, as well as decorate and landscape streets in villages and towns.

In 2018, as part of the annual federal social campaign Green Spring, OGK-2 planted fifty holly maples along Yuri Gagarin avenue in St. Petersburg, which not only contributed to the city's landscapes and environment, but also helped raise the corporate culture and give the staff a sense of environmental and social responsibility.

Costs of and Investments into Environmental Protection

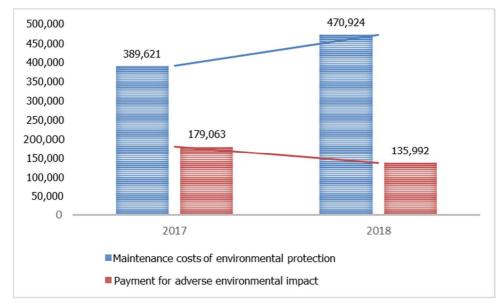
Maintenance costs of environmental protection and payment for negative environmental impact in 2017–2018, thousand rubles:

Indicator	2017	2018	Change, %
-----------	------	------	-----------

Maintenance costs of environmental protection	389,621	470,924	+21%
including:			
water body protection	216,304	242,633	+12%
air protection	128,589	138,915	+8%
protection of land resources from production and consumption waste	32,	38,787	+18%
land reclamation	3,565	36,489	+923%
Payment for adverse environmental impact	179,063	135,992	-24%
including:			
payments for the emission of pollutants into the atmosphere	20,251	18,050	-11%
payments for the discharge of pollutants into water bodies	11,975	9,010	-25%
amount payable for the placement of waste	146,837	108,933	-25%

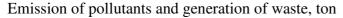
The table data can be also presented as a chart.

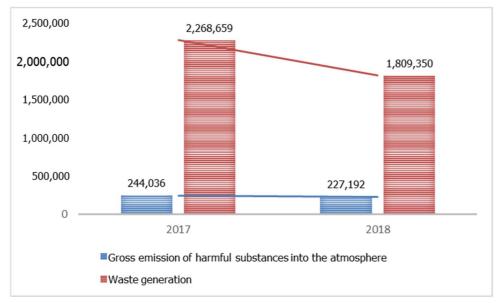
Maintenance costs of environmental protection and payment for negative environmental impact, thousand rubles.



Actual adverse environmental impact dropped YoY due to a 7.1% reduction in electricity generation. Such lower impact was also a consequence of changed fuel balance: coal firing dropped from 10,563.1 to 8,700.6 thousand tones, a reduction of 21.4%; gas firing dropped from 12,878.3 to 12,180.8 million m³, a reduction of 5.4%; and fuel oil consumption dropped from 29.6 to 26.5 thousand tons, a reduction of 10.5%.

Fees charged for such negative impact totaled 135,992 thousand rubles, of which 47,954 thousand rubles was charged in Russia and 88,038 thousand rubles was charged in the Republic of Kazakhstan.





Gross emissions of pollutants into the air were generally lower in 2018 as the Company produced 7.1% less electricity and decommissioned the coal-fired facilities of the Serovskaya GRES.

Greenhouse gas emissions in CO2 equivalent

Indicator	2015	2016	2017	2018	2017 vs 2018, %
Greenhouse gas emissions in CO2 equivalent tons	45,337,481	44,563,111	41,514,954	38,195,458	-8.0%
CO2 equivalent emissions per unit of generation, tons/million kWh	630	593	582	569	-2. 2%

29.0% less waste was generated for basically the same reasons, as the Company generated 18% less ash-and-slag waste. Reduction in ASW generation was also connected with the sale of such waste to third parties for use in various applications. OGK-2 Order No. 178 dated May 14, 2018 sets forth the disposal of waste, burying which is prohibited from 2019 onwards.

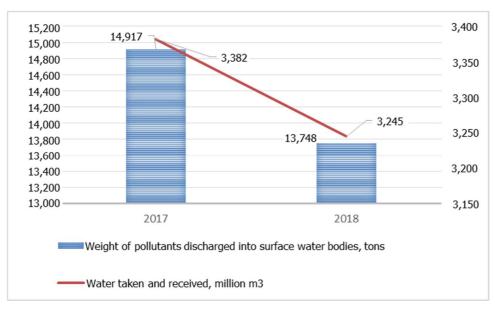
Emission of pollutants and generation of waste, tons

Branch name		Gross emission of harmful substances into the atmosphere, tons			Waste generation, tons			
	2017	2018	Change, %	2017	2018	Change, %		
Adlerskaya TPP	1,154	1,420	23.0%	161	116	-28.1%		
Kirishskaya GRES	6,639	5,729	-13.7%	3,047	3,310	8.6%		
Krasnoyarskaya GRES -2	42,904	41,358	-3.6%	251,287	228,563	-9.0%		
Novocherkasskaya GRES	98,398	109,275	11.1%	1,195,424	1,053,686	-11.9%		
Pskovskaya GRES	503	78	-84.5%	183	145	-21.1%		
Ryazanskaya GRES	26,899	13,984	-48.0%	189,843	115,040	-39.4%		
Serovskaya GRES	6,638	507	-92.4%	82,813	514	-39.4%		
Stavropolskaya GRES	7,029	6,517	-7.3%	1,107	733	-33.7%		
Surgutskaya GRES-1	15,520	15,747	1.5%	5,054	5,398	6.8%		

Troitskaya GRES	31,083	25,156	-19.1%	484,927	364,977	-24.7%
Cherepovetskaya GRES	7,269	7,420	2. 1%	54,813	36,868	-32.7%
OGK-2 total	244,036	227,192	-6.9%	2,268,659	1,809,350	-20.3%

Water Use

OGK-2 Water Resource Use Details



The 7.8% drop pollutant discharge into water bodies and the 4.0% drop in water intake were due to lower electricity output.

Data for the informational spread

Dynamics of key indicators in 2014–2018

Indicator	2014	2015	2016	2017	2018	Causes behind change
Emissions of pollutants, tons	333,438	294,086	267,166	244,036	227,192	Lower electricity output. Altered fuel balance (higher gas and lower coal consumption).
Electricity output, million kWh	68,693	64,363	67,086	63,433	58,919	
Specific emissions	4.33	4.09	3.56	3.42	3.39	
Maintenance costs of environmental protection, thousand rubles	273,032	288,399	347,260	389,621	470,924	Higher costs are due to changes in environmental law as well as taking action necessary to restore the environment and to comply with the environmental law.
Payments for environmental impacts, thousand rubles	405,216	366,903	201,356	179,063	135,992	Lower adverse environmental impact means lower payments for it.

4.5. Human Capital

Wherever the Company operates, it can be rightfully ranked among the best employers if not the best one. However, we expect our employees to be engaged in the Company's history and improvement. Working just your business hours and staying exclusively within the job description is not our cup of tea. We need people that are ready to treat the Company as their personal cause, people that link their personal successes to the Company's future. It is only through joint effort that we can build a company that is interesting and prestigious to work for.

The Company's HR Management Policy is based on principles that contribute to the Company's socioeconomic development and help harmonize the interests of employees, shareholders, consumers, and the State to enable the Company to spearhead the market and pursue its mission.

The goal is to create an efficiently run company with a transparent corporate governance system that enables each employee to unlock their potential.

The key principles of the HR policy of JSC OGK-2 and building relationships among employees within the Company are defined in the Code of Conduct. The Company seeks to ensure transparency and openness in its HR management, to improve its management methods, to create favorable labor conditions, and to give all the employees opportunities for professional development and advancement.

The Company regularly surveys **employee engagement**. Such surveys identify factors that positively affect employee engagement, and help quickly respond to whatever causes trouble. In 2018, the engagement survey involved 7 thousand employees. The engagement rate was estimated at 54%. This means the Company is in a neutral position and has already achieved a significant level of engagement, but can still do better. Survey results were analyzed to plan action to improve the corporate aspects the respondents found lackluster.

Implementation of the Personnel Management Policy

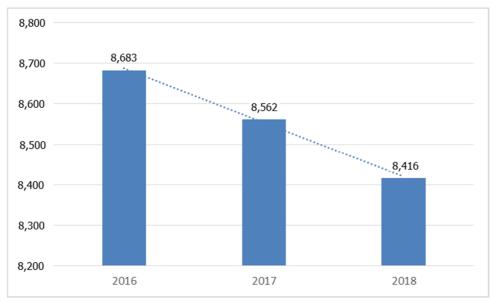
Purpose	Measures taken in 2018	Measured planned for 2019
Headhunting	 Major Groznenskaya TPP headhunting project; Automation and optimization of HR management processes by implementing a single information platform 	Development and implementation of a personnel adaptation system Continued effort to automate and optimize HR management processes by implementing a single information platform
Training and Development	OGK-2 participated in launching the corporate program Gazprom Energoholding LLC Chief Engineer School; In-house coaching began	OGK-2 Training Center established; Enhanced approaches to HR pooling and development for branch- specific top manager jobs
Remuneration and incentives	Revised terms and conditions of: monthly and quarterly bonuses for branch staff; quarterly and annual bonuses for branch heads	 Enhanced branch staff incentives; Enhanced nonstate pension funding at OGK-2
Performance management	Participation in developing the Key Performance Indicators for the Company Group	Pursuit of plants to develop the KPI system
Organizational development	Optimization efforts tailored to real industrial needs	Optimized organizational and HR management efforts;

Purpose	Measures taken in 2018	Measured planned for 2019
		 Standardization of organizational
		units and jobs

Employee Headcount and Structure

As of December 31, 2018, the Company's headcount (the Executive Arm and the branches) was 8,416 people, a 1.7% decrease YoY.

Headcount in 2016–2017 by branches and Executive Arm, pers.

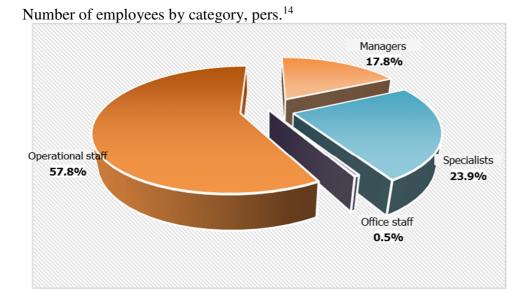


Average headcount, pers.

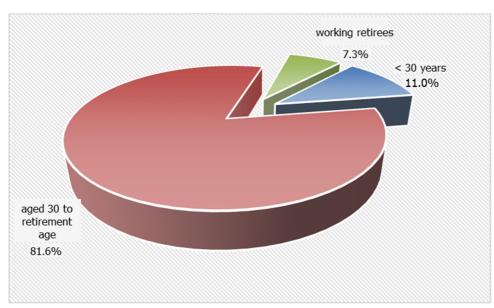


The main causes behind the 2018 changes in the Company's headcount were:

- staffing the Groznenskaya TPP as Power Unit 1 was commissioned December 19, 2018;
- Serovskaya GRES downsizing begun in Q4 2017 and continued in Q1 2018 due to decommissioning the older facilities;
- optimizing the headcount of the Pskovskaya GRES in Q1-2 2018.



Age structure of the personnel, pers.



Personnel Remuneration System

JSC OGK-2 has developed a complex remuneration system based on competitive wages, remuneration for the result, and a social component. The remuneration system of the Company, which includes both tangible and intangible forms of incentives, is closely linked to key performance indicators (KPIs) and is continually improved in accordance with the current and strategic objectives of the Company.

Employee Rights and Interests

One of the key policy areas of JSC OGK-2 in the field of human resources is ensuring social security of its employees. **Trade unions** unite about 78% of the employees of the Company and participate in matters that affect professional, social, and labor rights and interests of the Company's personnel.

-

¹⁴ Branch-Specific and Executive Arm Headcount as at December 31, 2018.

Drafting and **implementation of collective agreements** is an important part of Employer-Trade Union cooperation. In 2018, active cooperation with trade unions resulted in Agreements to Extend the Effective Collective Agreements of OGK-2 Branches for until December 31, 2020.

To ensure the social security of the employees, the Company uses **personal insurance mechanisms**:

- voluntary health insurance;
- insurance against accidents and diseases;
- insurance of citizens traveling outside their permanent residence location.

OGK-2 uses a **non-state pension scheme** (NPS) for its employees. This system provides for a decent standard of living in retirement, which improves personnel motivation and contributes to the recruitment and retaining of high-skilled personnel. To implement the pension programs, the Company carried out cooperation with such non-state pension funds as JSC LUKOIL-GARANT (JSC NPF elektroenergetiki prior to August 2018) and GAZFOND throughout 2018.

The total amount of funds directed to the financing of personal and pension insurance programs amounted to more than 199 mln rubles in 2018.

Implementation of Professional Standards

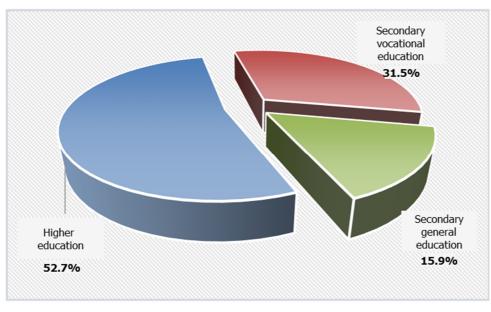
OGK-2 continues to introduce professional standards pursuant to the labor legislation of the Russian Federation.

In 2018, the Company took part in developing professional standards for Combined-Cycle Gas Turbine Repair Workers of Thermal Power Plants, and Workers of Boiler and Dust Preparation Facilities at Thermal Power Plants. As of year-end 2018, OGK-2 had 9 mandatory and 16 non-mandatory professional standards in place.

Professional and Advanced Training Programs

OGK-2 gives its employees ample opportunities to unlock their potential and further their career; to that end, the Company provides multiple training and advancement programs, and cooperates with educational institutions and technical centers.

Personnel education level, pers. 15



¹⁵ Branch-Specific and Executive Arm Headcount as at December 31, 2018.

1.

Training is carried out at specialized accredited training centers in the vicinity of power plants, which are equipped with state-of-the-art machinery and materials and boast all the necessary training equipment, laboratories, and highly qualified teaching staff.

In 2018, 24% of the managers, specialists, and officers, as well as 40% of blue-collars underwent specialist training. Training, retraining, and advanced training costs totaled over 36.5 million rubles.

118 of the Company's employees took higher and vocational education courses in the Company's core businesses over the course of 2018.

Recruitment and development of young talents, professional development

In our opinion, one of the strategic objectives of the Personnel Policy consists in ensuring a professional continuity through generations of our employees while also optimizing the staff breakdown by age.

The Company pays special attention to professional development and career growth of young specialists. To identify, promote, and support the most talented and proactive employees, the Company holds unit- and Company-wide conferences and contests. In 2018, OGK-2 held 10th Contest of Young Specialists and Innovators.

In 2018, OGK-2 was actively involved in developing the corporate modular management training program titled Chief Engineer School, carried out by Gazprom Energoholding LLC; 12 of the Company's employees attended the program.

Occupational Health and Safety

The OGK-2 Occupational Safety Management System is intended to ensure the occupational, life, and health safety of employees while involved in production activities. The existing system is in full compliance with the Russian legislation. The occupational safety obligations of OGK-2 are further reflected in the collective agreements.

Occupational safety objectives:

- injury-free operations;
- zero professional disease morbidity;
- continuous improvement of labor conditions.

Key occupational safety activities:

- safety and health risk management;
- work with the personnel in compliance with regulations;
- provision of high-quality and reliable protective equipment;
- planning and financing occupational safety activities;
- provision of regulatory documentation on occupational safety to the employees;
- external and internal occupational safety audit and labor conditions expertise;
- introduction of international occupational health and safety standards.

In 2018, three accidents occurred at OGK-2's facilities, all being classified as minor.

Industrial accidents in 2017 and 2018, persons

Indicator	2017	2018
Industrial accidents, persons	5	3

including:		
– severe	1	0
– fatal	0	0

4.6. Social Partnership

The social partnership principle is our top priority in public-private partnership. We actively cooperate with municipal authorities, media, non-profit organizations, and locals to take their interests into account when making decisions.

Traditions

2018 was a milestone year for two branches of OGK-2: Pskovskaya GRES turned 25 years old, Ryazanskaya GRES turned 45. Anniversary celebrations were held in all of the regions of operation.

Generation Energy

Vocational guidance for schoolchildren is important for promoting power engineering as a profession. To that end, the Company regularly organizes facility tours and sundry events for children. September 1st (*translator's note*: the first school day in Russia) tours for power plant employees' first-graders are a tradition observed by all of the Company's branches.

Employee Health and Sports

The Company's Sports Plan for 2018 covered over a hundred competitions in different sports. The 2018 OGK-2 Spartakiade took place near Moscow in July and was the landmark event for the Company's staff.

110 employees took part in the Ready for Labor and Defense movement in 2018. 48, 17, and 11 of them received a golden, silver, or bronze GTO badge, respectively.

Charity

The Company acts as a charity and a sponsor in twelve regions of operation, including St. Petersburg. In 2018 alone, 6.8 million rubles were spent on charity to support cultural institutions, sports venues for children, and various regional development efforts. Funds are distributed at meetings in presentia/in absentia of the Charity Committee acting under the relevant Regulations.

Cooperation with Media and Authorities

Over the course of 2018, the Company's activities were covered in federal and regional media; news stories dwelt upon the financial indicators; various industrial, environmental, and social topics; social and sports life of the collective. The Company's PR services cooperate with news agencies, digital and printed media, public organizations, and authorities alike. In-house communication is enabled by the Company's website as well as via corporate pages in social and corporate media, which cover the most important aspects of the Company's activities, the collective achievements, the corporate projects and social events.

4.7. Supply Chain¹⁶

Fuel is the key resource purchased by JSC OGK-2 to generate electricity and heat. According to data from RAS statements, fuel costs also dominate our variable cost structure:

Type of Fuel	Cost of Fuel Consumed, million rubles				iel Costs in Va ording to RA		
	2016	2017	2018	Change [%]	2016	2017	2018
Gas	52,817	50,736	48,845	-3.7%	65.5%	62.4%	63.0%
Coal	15,852	15,256	13,198	-13.5%	19.7%	18.8%	17.0%
Fuel oil	198	297	305	2. 6%	0.2%	0.4%	0.4%
Diesel fuel	27	3	5	42.2%	-	-	-
Total	68,894	66,292	62,353	-5.9%	85.4%	81.5%	80.4%

Fuel costs totaled 62,353 million rubles in 2018, a 5.9% decrease YoY.

Gas costs dropped by 3.7% in 2018 against 2017.

This was attributable to:

- lower gas production and consumption at Surgutskaya GRES-1 due to lower load on the part of the system operator;
- the existing fuel balance helped reduce non-marginal production at the Stavropolskaya and Novocherkasskaya GRES, Southern UPS; and at the Pskovskaya GRES, North-Western UPS. Changes in the fuel structure of the Novocherkasskaya GRES (more coal, less gas) attributed to the reduction in gas costs, too;
- increased production at the new, high-performance CCGT at the Kirishskaya, Adlerskaya, Serovskaya, and Cherepovetskaya GRES, as well as gas price indexation from July 1, 2018 led to higher gas costs as compared to 2017; however, that increase was less significant than the total decrease at the above-listed branches.

Coal use dropped by 13.5% due to:

- reduction in the production at the old, non-marginal coal-fired units of the Ryazanskaya and Cherepovetskaya GRES;
- decommissioning of the coal-fired generation facilities at the Serovskaya GRES;
- lower output at the Krasnoyarskaya GRES-2 due to the specific fuel balance of the Siberian UPS:
- this decrease was less significant than the rise in the coal prices as well as the increase in coal use due to the rising production at STU-660, Troitskaya GRES.

Fuel oil costs rose by 2.6% in 2018. This was due to fuel oil burning at Stavropolskaya GRES, which in its turn was due to a temporary gas outage during the gas delivery point repairs.

A 42.2% increase in the diesel fuel costs was due to burning diesel fuel as part of the tests carried out after the Serovskaya GRES CCGT was modernized.

The strategy of JSC OGK-2 in the field of fuel supply is aimed at optimizing the fuel balance in order to minimize the costs of the Company. It provides for the maximum possible substitution

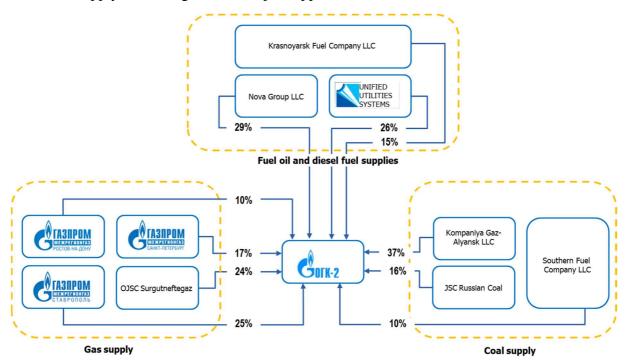
-

¹⁶ Data in the section are presented per RAS.

of expensive fuels with other fuels, for the fuel purchases through competitive procedures, and for conclusion of long-term contracts for the supply of fuel.

The capacities of the Company spread across 12 Russian regions. In this regard, JSC OGK-2 is actively cooperating with regional coal suppliers and optimizes fuel costs through the use of gas and various kinds of coal by its power plants. Various branches of JSC OGK-2 receive coal from the Kansk-Achinsk, Moscow, Borodino, Pereyaslovo, Rostov, and Ekibastuz mines mainly under long-term supply contracts.

2018 fuel supply chain diagram and major suppliers



The OGK-2 fuel supply diagram specifies the major suppliers and their share in costs of the gas, coal, fuel oil, and diesel fuel procured by the Company. In the course of selection of the major suppliers, the Company was guided by the principle of materiality: the layout reflects suppliers that account for more than 10% of the total cost of the supply of the relevant raw material for the last year.

Dynamics of contribution from the major gas suppliers in 2016–2018

Connline	Share in the total value of the gas supply, %			
Supplier	2016	2017	2018	
Gazprom Mezhregiongaz St. Petersburg LLC	13%	11%	17%	
Gazprom Mezhregiongaz Rostov-on-Don LLC	12%	12%	10%	
OJSC "Surgutneftegaz"	24%	26%	24%	
Gazprom Mezhregiongaz Stavropol LLC	25%	27%	25%	

Factors of changes in contribution from the major gas suppliers in 2018 as compared to 2017:

 Gazprom Mezhregiongaz Rostov-on-Don LLC, Gazprom Mezhregiongaz Stavropol LLC, and JSC Surgutneftegaz all experienced a 2% drop of each company's shares in the total cost of gas supplies, which was due to gas consumption drops at the Novocherkasskaya GRES, Stavropolskaya GRES, and Surgutskaya GRES-1, respectively.

• The 6% increase in the share of LLC "Gazprom Mezhregiongaz Rostov-on-Don" was due to a 5% increase in the share of gas consumption by the Novocherkasskaya GRES in the Company's total gas consumption.

Dynamics of contribution from the major coal suppliers in 2016–2018

Supplier	Share in the total value of the coal supply, %			
Supplier	2016	2017	2018	
JSC Russian Coal	2%	11%	16%	
Kompaniya Gaz-Alyans LLC	5%	17%	37%	
Southern Fuel Company (Yuzhnaya Toplivnaya Kompaniya)	3%	18%	10%	
LLC				

Factors of changes in contribution from the major coal suppliers in 2018 as compared to 2017:

- JSC Russian Coal's and Kompaniya Gaz-Alyans LLC's 5% and 20% increase in the share of coal supplies was due to supplying coal to the Ryazanskay GRES and to the Novocherkasskaya GRES, respectively.
- The 8% drop in UTK LLC's share was due to a drop in the supplies to the Novocherkasskaya GRES, initiated by the supplier.

Dynamics of contribution from the major fuel oil and diesel fuel suppliers in 2016–2018

Supplier	Share in the total value of the fuel oil and diesel fuel supply, %			
	2016	2017	2018	
Nova Group LLC	0%	0%	29%	
Krasnoyarsk Fuel Company LLC	10%	17%	15%	
JSC EKS Company Group	31%	13%	26%	

OGK-2's power plants purchase fuel oil a competitive basis, to which end they refer to requests for proposals for the relevant period. Consequently, a key factor of changes in the contribution from the major fuel oil suppliers in 2018 was the preference for suppliers who had offered the lowest price, all other supply conditions being equal.

4.8. Relations with Suppliers

Regardless of a supplier's share in the total supplies structure, relations with them are built on the principles of responsible partnership. We seek to maintain long-term, stable, and mutually beneficial relations with our suppliers. JSC OGK-2 continually acts to improve the stability of supply and the transparency of formation of prices. The Company selects suppliers and contractors primarily on a competitive basis and is committed to working with partners that have an impeccable reputation, comply with the applicable laws and the rules of corporate and business ethics.

Procurements

The OGK-2 procurement system seeks to: (i) efficiently use financial resources;)ii) timely and fully meet the demand for goods, works, and services with due consideration of safety at hazardous facilities; (iii) reduce the Company's costs and enhance the procurement procedures and efficiency.

Regulations on Procurement of Goods, Works, and Services is the main document that defines the Company's procurement policy. The document defines a single methodological basis for efficient competitive procurements.

Basic principles of procurement:

- information openness;
- transparency;

- equality;
- fair competition;
- broad and simple access to procurement for all participants;
- driving the competition between the potential suppliers;
- balancing the procurement costs against their associated expected economic benefits.

The Company's procurement system covers:

- 1. Monitoring the market of logistical resources to expand the competitive environment and to make decisions on procurement.
- 2. Enhancing the uniform standard database used in the resource provision system.
- 3. Arranging the drafting, coordination, and approval of projects under the Annual Comprehensive Procurement Program (the ACPP) in accordance with the corporate requirements.
- 4. Arranging an expert assessment system for drafting expert opinions for the Procurement Committee.
- 5. Arranging all the procurements in accordance with the Company's ACPP.
- 6. Drafting, coordinating, and monitoring all the contracts for goods, services, and works.
- 7. Drafting consolidated reports on procurement for the attention of the Company's management.
- 8. Reducing the unproductive diversion of capital into stocks.
- 9. Optimization of warehouse residues by measures including the sale of unused logistical resources and recyclable waste.

In 2018, competitive procurement used the electronic platform available at www.gazneftetorg.ru. In 2018, competitive procurement had a positive effect equal to 4.4% of the initial (maximum) competitive procurement price (excluding fuel procurement).

In 2018, OGK-2 complied with the requirements of the Government Decree of the Russian Federation No. 11.12.2014 dated December 2, 2014 for the annual volume of agreements signed according to the results of procurement involving only small and medium-sized businesses. The scope of agreements concluded for such procurement in 2018 amounted to 19% of the total annual volume of agreements signed by OGK-2 counting all procurements, whereas the law-required minimum was 15%.

In 2018, the economic effect of selling unclaimed MTR and recyclable waste totaled 134 million rubles, excluding VAT.

5. Risk Management

5.1. Corporate Risk Management System

Risk management at OGK-2 implies the regular identification, assessment, and ranking of risks as well as measures for preventing risks and minimize their possible negative effects. The key goal of the Company's corporate Risk Management System (RMS) consists in ensuring a reasonable guarantee of attaining strategic and operational goals. Coordinated participation of all the levels of corporate management in this work is provided for.

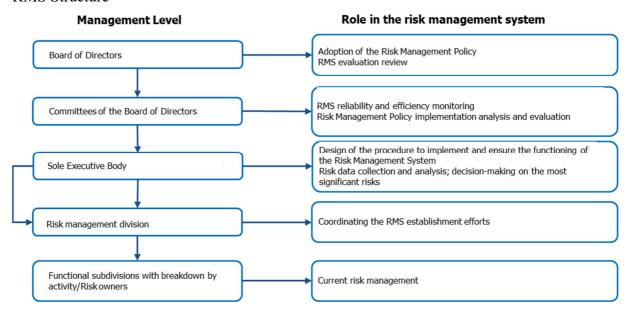
OGK-2's Board of Directors approved (Minutes No. 171 dated April 27, 2017) the Risk Management Policy that defines the goals, objectives, and components of the risk management system, as well as its principles and participants.

The RMS is tasked to:

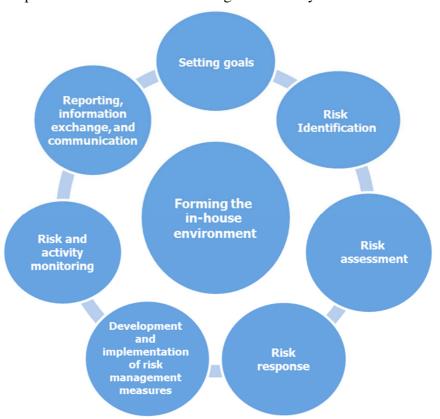
- Reasonably ensure the attainment of goals and objectives, problem solving, sustainability and performance improvements.
- Reduce the occurrence of unforeseen events that may affect the attainment of goals and objectives, as well as more efficient resource use.
- Enhance the decision-making processes relating to risk response and efficient use and allocation of resources for risk management.
- Inform the Company's and its subsidiaries' management and staff on risks for better decision-making.
- Improve the quality of corporate governance to reinforce the investors' and other stakeholders' confidence.
- Safeguard the assets and ensure that financial, managerial, and sundry reports are complete and true.
- Enforce compliance with the laws of the Russian Federation as well as with the Company's and its subsidiaries' in-house documentation.

The RMS is based on the following principles: systematicity, conformity to goals, reasonable confidence, adaptability, resource support, continuity, collegiality, responsibility, assessment of results, structuredness, a unified regulatory environment, and economic viability.

RMS Structure



Risk management processes under the Risk Management Policy of OGK-2



Based on the Order No. 258 dated June 27, 2018, the Company has a subdivision responsible for a uniform Risk Management Policy; the subdivision provides methodological support for the Risk Management Policy and cooperates with the Company's structural units. The Company's structural units identify and evaluate the risks, draft and implement risk management measures, monitor the risks and the measures.

The following measures were taken in 2018 under the Risk Management System:

- drafting and approval of the OGK-2 Regulations on the Risk Management System;
- drafting and approval of the OGK-2 Regulations for the Risk Management System Participants;
- drafting and approval of the OGK-2 Regulations for the Credit Risk Management System Participants;
- drafting and approval of the OGK-2 Temporary Classification of Risks;
- approval of the OGK-2 Risk Register listing the risk owners.
- updating the Company's risk passports;
- preparing and submitting to JSC Gazprom the draft Regulations on Risk Management applicable to the liquidity risk, the interest risk, operational and currency risks;
- creating a single web-based platform to inform on the Company's current risk measures.

The Risk Management System Development Plan for 2019 sets forth activities in the following areas of focus:

- Development of standards and guidelines;
- Organizational structure enhancements;
- Risk management automation;
- Enhancement of management procedures



Risk map: risk occurrence probability assessment and importance of risk impact on the Company's operations at the end of 2018*

* 1. Minimum, 2. Insignificant, 3. Significant, 4. Critical

The importance of risk groups has been calculated as an arithmetic mean value for the scaled risks include in the group Xm = (X1+X2+...+Xn)/n, where Xm is the importance of the group of risks (the risk scale mean value), X1...Xn – the relative scale of each risk, included in the group, n – the number of risks included in the group. The following scale is applied (in points): 1-4 Insignificant, 5-7 – Significant, 8-10 – Critical.

OGK-2 Risks and Their Importance 5.2.

Risk type	Risk description	Risk importance	Risk level management
1. Industrial risks			
1.1. Risk of electricity sales revenue drop	Reduced power supply	significant	Supplier diversification Accumulation of fuel (coal) reserves. Fuel market monitoring. Decommissioning the economically unviable facilities. Optimizing the wholesale-market strategies.
1.2. Fuel supply risks	Significant increase in fuel prices. Fuel inflation rates far exceed the forecasts.	significant	Supplier diversification. Fuel market monitoring.
2. Strategic risks			
2.1. Risk of lower performance	Incorrect efficiency assessment of business solutions. Less efficient measures under the Company's production programs. More unprofitable non-core businesses	significant	Plan-factor analysis of the last year's largest implemented Performance projects. Periodic advanced training courses in Performance Management and Valuation of Enterprises. Approval of the costs of Performance projects under production programs. Establishing a special fund for staff bonuses. Maximizing the cost-effectiveness of equipment use in unprofitable non-core businesses.
2.2. Risk of non-fulfillment of production programs	Shortage of repair capacity. Failure to comply with the deadlines. Failure to commission equipment in time. Insufficient funding for scheduled maintenance of new generation facilities.	significant	Service contracts shall set forth liability for failure to comply with the deadlines or for lackluster works resulting in defects. Contractors shall provide documentation on their staff and engineers (qualification certificates and summary of previous experience in similar projects). Workforce mobilization scheduling. Scheduling the supply of equipment and materials, as well as construction and installation works. Preparing individual measures and general programs of technical actions specific to equipment units or buildings and structures (BS), making use of technological roadmaps.
3. Production and pro			
3.1. Risk of failure to comply with commissioning deadlines relating to retrofitting and renovation	Risk of accidents, shutdowns, power plant equipment decommissioning; risk of full or partial loss of property; environmental and social damage	critical	The Contract includes penalties for failure to observe the schedule.

Risk type	Risk description	Risk importance	Risk level management
3.2. Industrial injury risks	Violation of the occupational health and safety standards on the part of employees.	significant	Briefing employees on the necessity of personal protective equipment (PPE). Testing the staff for correct use of PPE. Monitoring the availability of PPE to the staff. Timely provision of PPE to the staff.
3.3. Risk of violation of civil defense (CD) and emergency prevention laws	Failure to comply with the requirements pertaining to CD, emergency prevention and response, protection of population and areas against emergencies.	significant	Timely actions pertaining to CD, emergency prevention and response. Timely and sufficient funding of CD and emergency prevention actions. Monitoring the compliance with CD- and emergency-related requirements.
3.4. Risk of appreciation of capital construction projects	Overstatement of the costs of works and services as calculated on the labor-cost basis when stating the initial (maximum) procurement prices	significant	Better analysis into the market situation applicably to the procured item(s). Collecting data from more sources to determine the initial (maximum) prices. Use of bidding to procure works and services. Advanced training on pricing for the staff of subdivisions initiating the procurement of works and services.
3.5. Risk of reduced equipment availability/risk of equipment failure	Damage to equipment surfaces (pipes and boilers) due to prolonged use or downtime-related corrosion. Lower reliability and worsened technical and economic indicators of equipment; emergency repairs and associated losses in the capacity market; extra repair costs.	significant	Reducing the metal condition diagnosis intervals. Compliance with the maintenance and repair schedules. Increasing the scope of maintenance and repairs. Replacement of defective parts. Timely and high-quality equipment preservation in accordance with the RC. Procurement of an air-filtering device (AFD) to preserve turbines with dried air.
3.6. Risk of obsolescence/failure of material and technical resources	Improper storage of the MTR inventory, causing it to lose its consumer properties. Extra costs of purchasing new MTR. Failure to comply with the production program schedule/Improper BS conditions (roof leaks, poor heat- and water insulation of windows, etc.).	insignificant	Tighter control over the MTR storage quality on the part of the branch-specific resource management. Tighter control over scheduling the maintenance and repairs for proper BS maintenance. Tighter control over the quality of equipment and energy-carrier networks, the repairs of warehouse BS on the part of the branch engineering. MTR insurance against force majeure.

Risk type	Risk description	Risk importance	Risk level management
3.7. Failure to comply with the	Additional operating expenses	insignificant	Contractor's assistance for the timely issuance of working documents and for
commissioning deadlines	may be incurred due to untimely		coordinating the technical solutions.
	commissioning of the startup		
	heating boiler for the power unit		
4. Legal risks			
4.1. Risks of changes in the	Making amendments to the	critical	Drafting and submission of the Company's messages on industry-affecting risks.
Wholesale Market rules	rules of the Wholesale		Advanced training for the staff.
	Electricity and Capacity Market.		Regular monitoring and discussion of changes in the regulatory acts.
	Regulatory amendments to the		
	regulatory acts affecting the		
	Company's activities		
4.2. Adverse amendments to,	Supervisory inspections	significant	Monitoring legislative changes applicable to electric power, environment, etc.
and violations of, law	resulting in process shutdowns		Making investments in measures to ensure process compliance with law.
	until made compliant with the		Arranging timely equipment repairs.
	legal requirements.		Setting up backup funds to address commented issues
	Emergencies damaging the		
	equipment and threatening the		
	life and health of employees and		
4.2.1	third parties.		Detailed in the interior and the control of the con
4.3. Legal risks	Rejection of claims and	significant	Partaking in training workshops, roundtables, and forums.
	demands filed by the Company		Self-training and self-education
	with courts against third parties (debt recovery, compensation,		Meetings on changes in law and jurisprudence. Increasing the manpower of branch-level legal departments.
	protection of property rights).		increasing the manpower of branch-level legal departments.
	Inability to timely file a claim		
	with a court of general		
	jurisdiction against natural		
	persons in arrears for heat		
	supply.		
4.4. Risks of non-licensing	Changes in the licensing	insignificant	Proper analysis of the requirements to documentation and changes in the licensing
	requirements applicable to the	6 2333	requirements.
	Company's core business; or		Proper drafting of documents in accordance with the licensing bodies' requirements.
	license expiry		Monitoring the license expiry dates and licensing requirements.
			Timely payment of state duties.
5. Financial risks			
5.1. Risk of rise in accounts	Increase in the accounts	critical	Monitoring the wholesale-market counterparties.
receivable	receivable for heat and heat		

Risk type	Risk description	Risk importance	Risk level management
	carriers under wholesale-market contracts		Monitoring the timely settlement on the part of counterparties as at the payment check date. Contracts shall specify when payments are due and how settlements be made. Explaining to consumers why payments shall be made and what kind of liability may ensue for delayed payment in accordance with the current legislation.
5.2. Currency risk	Risk of adverse changes in the fair value of foreign currency denominated liabilities due to changes in exchange rates; risk of changes in foreign currency denominated costs due to exchange rates	significant	Monitoring the exchange rates; if necessary: — creating a foreign-currency liquidity cushion to fulfill the Company's obligations tied to the exchange rate; — making hedging transactions using derivative financial instruments under the existing agreements on urgent transactions in financial markets (RISDA). Quarterly evaluation of the Company's currency risk; reporting the Company's exposure to currency risks to the Company's management and other users. In case of high exposure, making appropriate amendments to contractual terms, including any currency clauses and changes in the terms and conditions of payment. Optimizing the currency structure of the Company's deposit/placement portfolio
5.3. Tariff risk of unfavorable tariff and balance decisions on the regulator's part	Insufficient increase in the tariffs for heat (regulated business) in case the limit increase is not attained when approving (adjusting) the tariffs for the next regulatory period. Insufficient increase in the electricity tariffs under regulated contracts and "forced generators" (approved to match the increase stipulated in the Socio-Economic Development Forecast).	significant	Development of branch-specific risk-leveling tariff strategies. Monitoring the legislative initiatives; drafting the Company's messages and opinions shall the any risk of adverse impact be identified.
5.4. Interest risk	Risks of changes in interest income or expenses due to interest rate volatility	insignificant	Hedging (interest swap)
5.5. Liquidity Risk	Inability to fulfill obligations in full and in time	insignificant	Keeping a payment calendar and maintaining a liquidity cushion
5.6. Tax risks	Risk of extra income tax or property tax	insignificant	Contracting the services to support on-site tax audit
6. Environmental risl	KS		

Risk type	Risk description	Risk importance	Risk level management
6.1. Environmental risks	Failure to comply with the	insignificant	Scheduled actions applicable to boilers; other constructive measures.
	emission standards when		Regular monitoring of emission and discharge of pollutants into air and water.
	seeking a comprehensive		
	environmental permit.		
7. Risks of supporting			
7.1. IT system failure risk	IT system failures relating to PC	significant	Backup autonomous laptops with long battery life; high-speed WLAN with internet
	workstations, their software, and		access in case office-based IT systems and software fail.
	e-signature keys		
7.2. Compromised integrity,	Unauthorized access (UA), i.e.	insignificant	Technical measures to protect IT infrastructure.
access to, and confidentiality of,	access to, or actions upon, data		Organizational measures, including staff training
data	in violation of the access rights		
	using standard tools provided by		
	computers or automated		
	systems.		
	Unauthorized grant of access to		
	protected data to persons not		
0 0 1 1	entitled to such access		
8. Social risks	I		
8.1. Risks of technological	Personnel errors in operating	significant	High-quality job-specific training before admission to independent work.
violations and accidents due to	basic and auxiliary equipment,		Optimizing the work/rest schedule.
personnel errors	resulting in equipment		Optimized workplace equipment. Emergency handling training and accident briefings.
8.2. Risk of loss of assets due to	shutdown or damage Unlawful interference at a	significant	Arranging and maintaining necessary protective measures: setting up and maintaining a
terrorist attacks	generation facility	Significant	security system; using security services; limiting access to facilities.
8.3. Business reputation risks	Degradation of the Company's	significant	Holding policy meetings to discuss the need to coordinate information materials
6.5. Business reputation risks	image	Significant	Drafting a regulation on the coordination and presentation of information in mass media
8.4. HR risks	Reliance on, and retirement of,	insignificant	Implementing a monitoring system to report possible retirement of key employees.
0.4. TIK 118KS	key employees.	msignificant	Forming and developing human reserves by means of a comprehensive program.
	Reduced influx of new		Forming an internal expert network; mapping the key skills and knowledge of the human
	personnel		reserves.
	personner		Arranging a repeated engagement survey.
			Joint programs in cooperation with educational institutions. Staff training and retraining.
			Taking action to involve the youth.
			Analyzing and creating non-lackluster labor conditions and wages.
			Monitoring the staff breakdown by age and qualifications; analysis of staffing and
			turnover.

Risk type	Risk description	Risk importance	Risk level management
8.5. Corruption risk	Abuse or any other unlawful use	insignificant	Taking comprehensive action to prevent and reveal corruption.
	of the job-related opportunities		
	by a natural person		

6. Corporate Governance

JSC Gazprom Memorandum of Intent

Electric power industry is strategically important for the Gazprom Group. Over the last 10 years, JSC Gazprom established Russia's largest vertically-integrated electricity holding to unite assets in the production of electricity, and heat, transmission and sale of heat, as well as in related segments.

Electricity assets were consolidated in a 100% subsidiary, Gazprom Energoholding LLC, which holds the controlling stakes of JSC Mosenergo, JSC TGK-1, and JSC MIPC (Moscow's unified heat supplier). The controlling stake of JSC OGK-2 is held by JSC Tsentrenergoholding, a Gazprom Energoholding LLC subsidiary.

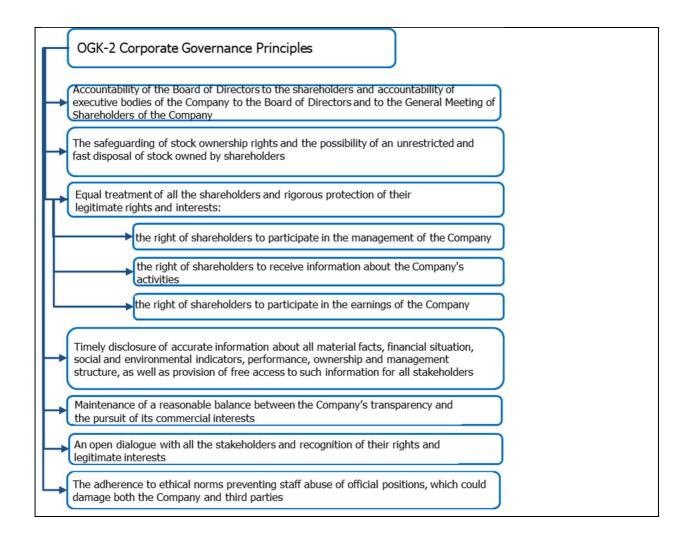
JSC Mosenergo, JSC TGK-1, JSC OGK-2, and JSC MIPC are integral to the business of the Gazprom Group, and the alienation of these assets is out of question.

JSC Gazprom considers the progressive development of these companies, stable growth of their financial indicators, and maintaining the reliability of power supply to consumers a top priority.

JSC Gazprom manages these companies under uniform corporate standards, is aware of the importance of improving the corporate governance of the companies it controls, and seeks to ensure the openness and transparency of their activities.

6.1. Principles of Corporate Governance

The corporate governance system of JSC OGK-2 is aimed at improving the Company's performance, raising its reputation, and increasing its capitalization. Corporate governance is an important factor in building a relationship of trust with all the stakeholders who are equally influenced by the Company and who also affect the Company.



The Company's corporate governance specifics are determined by the following key factors:

- ownership structure: one controlling shareholder, JSC Tsentrenergoholding, a part of the Gazprom Group;
- Company's development phase: implementation of a comprehensive program for building generation facilities under capacity provision agreements;
- listing on the Moscow Stock Exchange in the second-level quotation list.

Strengths of OGK-2 corporate governance:

- the competence of the Board of Directors encompasses a large number of issues which are not limited by legislative requirements;
- the headcount of the Board of Directors corresponds to scale of the business; members of the Board of Directors are well aware of the Company's operations as many members of the current Board of Directors have been the Board members for many years;

- disclosure of a huge amount of additional information in addition to the information required by law;
- early IFRS and RAS report disclosure.

OGK-2's Corporate Governance System is based on laws¹⁷ and also standards set forth by the Company's internal corporate regulations and posted on its official website: http://www.ogk2.ru/rus/si/docs/

Below are the main documents of the Company that regulate corporate governance:

• Company's Articles of Association

https://www.ogk2.ru/rus/si/docs/

• OGK-2 Corporate Governance Code

http://www.ogk2.ru/upload/iblock/6d9/6d95060717257aaa577f5911e6526f53.RTF

• Code of Conduct

https://www.ogk2.ru/upload/iblock/ebb/ebbeb3d42eda300a1c5f441f62bbfc26.pdf

• Information Policy Regulations

http://www.ogk2.ru/upload/iblock/dc3/dc3f342faf29fa7b306e3c0468f3a43a.doc

• Insider Information Access Regulation

http://www.ogk2.ru/upload/iblock/24c/24c93fb3e9ddbe49fe0650abd995124e.pdf

• Regulations on the General Meeting of Shareholders

https://www.ogk2.ru/upload/iblock/67a/67a66a074f4235ee4d6acb14485f8765.pdf

• Regulations on the Board of Directors

https://www.ogk2.ru/upload/iblock/13a/13ab99ac609a11a872bcb97b56417257.pdf

Regulations on the Director General

https://www.ogk2.ru/upload/iblock/640/64048ab11985a565c5577089953072ca.pdf

- Regulations on the procedure for determining remunerations and compensations to members of the Board of Directors
- http://www.ogk2.ru/upload/iblock/288/2883bbe2a99a266ec573760862d92efc.doc
- Regulations on the Internal Audit Commission

http://www.ogk2.ru/upload/iblock/502/502492b50b02dc9ee262c38582033bfc.docx

• Regulation on Payment of Remunerations and Compensations to the Members of the Internal Audit Commission

http://www.ogk2.ru/upload/iblock/349/3497b9da82018b11c1d45f5121f7e128.doc

- Regulation on the Board of Directors Strategy and Investments Committee http://www.ogk2.ru/upload/iblock/90d/90df4a64c5f691eb0af8aca1b792d27a.doc
- Regulation on the Board of Directors Audit Committee

http://www.ogk2.ru/upload/iblock/9e2/9e2385fab5559046b73efc6b24c6d61c.pdf

• Regulations on the Board of Directors Reliability Committee

http://www.ogk2.ru/upload/iblock/b52/b52d21d90a90af5f2ebd757de599ed17.pdf

• Regulations on the Board of Directors Personnel and Remuneration Committee http://www.ogk2.ru/upload/iblock/f58/f58498d406484727024bc3c5bf6f83d0.pdf

¹⁷Federal Law No. 208-FZ dated December 26, 1995 On Joint Stock Companies; Regulations on General Meetings of Shareholders approved by the Bank of Russia No. 660-P dated November 16, 2018; Decree of the Russian Government No. 1214 dated December 31, 2010 (rev. September 5, 2011) On Enhanced Procedure for Management of Open Joint Stock Companies With Stock Owned by the Russian Federation or Federal State Unitary Enterprises; Regulations on Disclosure of Information by Issuers of Securities as approved by the Bank of Russia No. 454-P dated December 30, 2014; Letter of the Central Bank of the Russian Federation No. 06-52/2463 dated April 10, 2014 On the Corporate Governance Code.

• Regulations on the Corporate Secretary http://www.ogk2.ru/upload/iblock/f02/f02eb40c57b91f202cef481f1b279a42.pdf

6.2. OGK-2 Corporate Governance Improvements in 2018 and Plans for 2019

June 26, 2018 the Annual General Meeting of Shareholders (AGMS) adopted a resolution to transfer the powers of the Sole Executive Body (SEB) to the managing organization, Gazprom Energoholding LLC, as well as to approve a new revision of the Articles of Association, which effectively retires the collegial executive body, the Management Board.

In 2018, optimizing the Company's governance bodies was the most important matter of corporate governance. In particular, the Board of Directors is expected to exert greater control over the Company's activities. Besides, amendments were made in 2018 to the internal regulations to adjust them to effective laws. Notably, the OGK-2 Board of Directors resolved to review the Corporate Secretary's reports starting from 2018; such report was reviewed in 2018, and the Corporate Secretary was praised for their work, see Minutes No. 201 dated September 3, 2018.

Plans for 2019

For 2019, the Company plans to extend the Board of Directors' competences with respect to determining and supervising the Company's strategy, policies, and basic operation principles, including those related to investments and loans, risk and property management, and other activities.

It is proposed to entrust the Board of Directors with supervising the Company's corporate governance, as well as to determine the Board of Directors' key role in the Company's significant corporate events.

Emphasis will be made on reinforcing the Board of Directors Committees, which is expected to positively affect the corporate governance system in general.

It is planned to make amendments to the internal documents, mainly to bring them in line with the effective law.

6.3. Assessment of Compliance with the Corporate Governance Principles

The Company annually carries out the internal assessment of compliance with the corporate governance principles.

This Report presents the results of the assessment of the OGK-2 corporate governance for compliance with the Corporate Governance Code as approved by the Letter of the Bank of Russia in 2014, attachment to the Letter dated February 17, 2016 No. ИН-06-52/8.

The Company has carried out such assessment on its own in compliance with the Recommendations for Reporting Compliance with the Principles and Recommendations of the Corporate Governance Code.

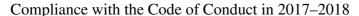
The comparison was done for the recommendations of the Corporate Governance Code and the provisions of the existing internal corporate documents of JSC OGK-2 as well as the current practice of the Company in the area of corporate governance. Assessment was based on the Coderecommended criteria. Each principle was given one of the possible statuses, Full Compliance, Non-Compliance, or Partial Compliance.

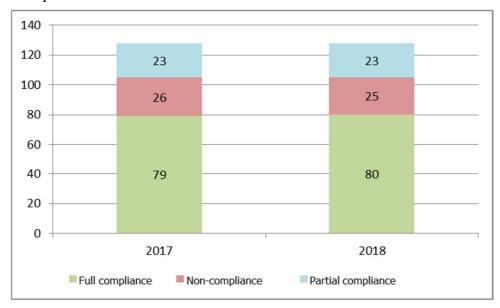
The report contains the comments of the Company with respect to the principles of the Corporate Governance Code, which, in the opinion of the Company, are not complied with or only partially complied with. Annex 2 contains a detailed report.

Assessment of Corporate Governance Compliance with the Principles of the Corporate Governance Code

Subsection	Number of the Principles	Number of Criteria for	Status of Compliance with the Criteria			ia		
	Recommended by the Code	Assessment of Compliance		2017*			2018	
	the Code	with the Principle	Full compliance	Non- compliance	Partial compliance	Full compliance	Non- compliance	Partial compliance
I. Shareholder	rs' rights and equality o	f shareholders in	the exerc	cise of th	eir rights			
1.1.	6	14	11	-	3	11	-	2
1.2.	4	5	3	1	1	3	1	1
1.3.	2	2	2	-	-	2	-	-
1.4.	1	1	1	-	-	1	-	-
II. Board of D	irectors of the Compan	y						
2.1.	7	12	9	1	2	9	1	2
2.2.	2	3	2	1	-	2	1	-
2.3.	4	5	-	2	3	-	2	3
2.4.	4	6	3	2	1	3	2	1
2.5.	3	4	2	2	-	2	2	-
2.6.	4	8	3	2	3	3	2	3
2.7.	4	4	2	1	1	2	1	1
2.8.	6	13	4	2	7	4	2	7
2.9.	2	3	1	2	-	1	2	-
III. Corporate	e Secretary of the Comp	any	•					
3.1.	2	3	3	-	-	3	-	-
IV. System of managers of t	remuneration of the me he Company	mbers of Board	of Directo	ors, exec	utive bod	ies, and o	ther key	
4.1.	4	4	3	1	-	3	1	-
4.2.	3	3	1	1	1	1	1	1
4.3.	3	6	3	3	-	3	3	-
V. Risk mana	gement and internal con	trol system						
5.1.	4	5	4	1	-	4	1	-
5.2.	2	3	2	-	1	2	-	1
VI. Disclosure	e of information about tl	ne Company, the	informat	ion polic	cy of the (Company		
6.1.	2	5	3	2	-	4	1	-
6.2.	3	7	7	_	-	7	-	-
6.3.	2	3	3	-	-	3	-	-
VII. Major co	rporate actions		_				•	
7.1.	3	5	4	1	-	4	1	-
7.2.	2	4	3	1	-	3	1	-
Total	79	128	79	26	23	80	25	23

^{* 2017} data updated



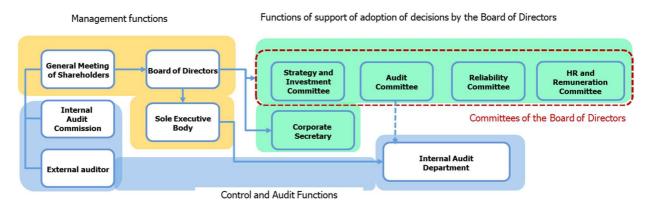


Changes described in the Information Policy section helped boost compliance with the Corporate Governance Code.

Corporate Governance Structure

The Company's corporate governance bodies are the General Meeting of Shareholders, the Board of Directors, and the Sole Executive Body (the managing organization). The Board of Directors and the Sole Executive Body manage the Company in strict compliance with the principles of strict protection of shareholders' and investors' rights as well as transparency and disclosure of information.

OGK-2 Corporate Governance Structure



General Meeting of Shareholders is the Company's supreme governance body. It enables shareholders to obtain information on the Company's activities, its performance and plans, and exercise their rights to participate in the management of the Company. The General Shareholders Meeting makes decisions on the most important matters related to the Company's operations within its competence. The Board of Directors, the Sole Executive Body, and the Internal Audit Commission are accountable to the General Shareholders Meeting.

Annual General Meeting of Shareholders:

Minutes Number	Items on the Agenda
and Date	items on the Agenda

Minutes No. 12 dated	1) On approval of the Company's annual report, annual accounting (financial)	
June 26, 2018	statements, including the Company's income statement for 2017.	
	2) On distribution of profit (including payment (declaration) of dividends) and losses	
	of the Company for the fiscal year of 2017.	
	3) On electing the Board of Directors of the Company;	
	4) On electing the Internal Audit Commission of the Company.	
	5) On approval of the Company's auditor.	
	6) On approval of the Company's Articles of Association in a new revision.	
	7) On approval of the Company's internal regulations.	
	8) On Transfer of Sole Executive Body's Powers to the Managing Organization.	
	9) On payment of remuneration and / or compensation to members of the Board of	
	Directors of the Company.	
	10) On consent to related-party transactions.	

The *Board of Directors* provides the overall governance of the Company, makes decisions on significant matters, oversees the implementation of decisions taken by the General Shareholders Meeting, and monitors the protection of rights and legitimate interests of the Company according to the statutory requirements. The competence of and the procedures for the Board of Directors are governed by internal regulations (Articles of Association and Regulations on the Board of Directors). The Board of Director is a collective governance body elected by the General Shareholders Meeting for a term until the next annual General Shareholders Meeting. The General Shareholders Meeting may decide to terminate the powers of all members of the Board of Directors before their terms expire. Persons elected to the Board of Directors may be re-elected any number of times. Candidates for the Board of Directors may be nominated by shareholders who own at least 2% of the voting shares in the Company, or by the Board of Directors if the number of shareholders' nominees is insufficient.

Composition of the Board of Directors

In 2018, the Company's Board of Directors changed as follows:

	Board of Directors acting from June 02, 2017 to June 25, 2018 (appointed on June 2, 2017 at the OGK-2 Annual General Meeting of Shareholders (Minutes No. 11 dated June 2, 2016)	Current Members of the Board of Directors acting since June 26, 2018 (appointed on June 26, 2018 at the OGK-2 Annual General Meeting of Shareholders of (Minutes No. 12 dated June 26, 2018)
1.	Denis Vladimirovich Fedorov (Chairman)	Denis Vladimirovich Fedorov (Chairman)
2.	Yuriy Yefimovich Dolin	Yuriy Yefimovich Dolin
3.	Denis Viktorovich Kulikov	Denis Viktorovich Kulikov
	(Independent Director)	(Independent Director)
4.	Roman Eduardovich Abdullin	Roman Eduardovich Abdullin
5.	Irina Yurievna Korobkina	Irina Yurievna Korobkina
6.	Aleksandr Viktorovich Shevchuk (independent	Aleksandr Viktorovich Shevchuk (independent
	director)	director)
7.	Aleksandr Vladimirovich Rogov	Aleksandr Vladimirovich Rogov
8.	Yevgeniy Nikolaevich Zemlyanoy	Yevgeniy Nikolaevich Zemlyanoy
9.	Stanislav Anatolievich Ananyev	Andrey Dmitriyev
10.	Pavel Olegovich Shatskiy	Pavel Olegovich Shatskiy
11.	Sergey Sergeyevich Fil ¹⁸	Albert Bikmurzin

Independent members of the Board of Directors

In 2018, two Directors were independent, which was in line with the Corporate Governance

-

¹⁸ Sergey Sergeyevich Fil, appointed by the OGK-2 General Meeting of Shareholders on June 2, 2017 to the Board of Directors, had been retired as of January 1, 2018.

Code:

• July 4, 2018 the Board of Directors recognized A.V. Shevchuk and D.V. Kulikov as independent directors, see Minutes No. 199 dated July 4, 2018.

Members of the Board of Directors as of December 31, 2018

Full name	Denis Vladimirovich Fedorov
Year of birth:	1978
Education, qualification level	Higher education, graduated from the Bauman MSTU,
	majoring in Engineering and Economics; completed the
	postgraduate program of the Moscow Power Engineering
	Institute (Technical University); Candidate of Economic
	Sciences in 2 majors: Economics and Industrial Heat
	Power Engineering
Current place of employment and job position	Deputy Head of Office, JSC Gazprom
	Director General of Gazprom Energoholding LLC
	Director General of JSC Tsentrenergoholding.
Membership in the Boards of Directors of other	Chairman of the Board of Directors of JSC Gazprom
companies	Energosbit Tyumen, JSC MIPC, Gazprom
	Energoholding Engineering LLC.
	A member of the Boards of Directors: JSC
	MOSENERGO, JSC TGK-1, JSC INTER RAO, JSC
	Tsentrenergoholding, and Amurskaya TPP LLC
Manhankin in / Cl. in 1: Cal D. Inc.	Member of the Council, Moscow Chamber of Commerce
Membership in / Chairmanship of the Board of	Chairman of the Board of Directors, JSC OGK-2
Directors / job position of an independent director / member of a Committee of the Board of Directors	
Job positions, including job positions occupied in	2013: member of the Management Board, CJSC Kauna
other companies, in the last 5 years	Thermal Power Plant;
other companies, in the last 3 years	2013: Chairman of the Management Board, CJSC Kaun-
	elektrine;
	2013: Chairman of the Management Board, CJSC Forti
	Energy;
	2013: member of the Board of Directors, JSC Rosset
	(OAO Rosseti prior to 2015; OAO Holding MRSK prior to
	2013);
	2013), 2013: member of the Management Board, Nadezhd
	Foundation for Education, Science, and Technology
	2013 to 2015: member of the Board of Directors, PJSC
	FGC UES (JSC FGC UES prior to 2015);
	2013 to 2017: member of the Board of Directors,
	Teplosbyt LLC
	2013 to 2017: member the Supervisory Board, TSIET
	2013 to 2018: Member and Chairman of the Supervisory
	Board of the Council of Energy Producers;
	2013 to date: Head of Office, JSC Gazprom (OAO
	Gazprom prior to 2015);
	2013 to date: member of the Board of Directors, JSC
	Mosenergo (OAO Mosenergo prior to 2015);
	2013 to date: member of the Board of Directors, JSC
	TGK-1 (OAO TGK-1 prior to 2016);
	2013 to date: member of the Board of Directors, JSC
	OGK-2 (OAO OGK-1 prior to 2016);
	2013 to date: Director General of Gazprom Energoholding
	LLC;
	2013 to date: Director General, member of the Board of
	Directors, JSC Tsentrenergoholding (OAO
	Tsentrenergoholding prior to 2015);

	2013 to date: Chairman of the Board of Directors, JSC
	Tyumen Power Supply Company (OAO Tyumen Power
	Supply Company prior to 2016);
	2013 to date: member of the Board of Directors of JSC
	Inter RAO (OAO Inter RAO prior to 2015);
	2013 to date: Chairman and Member of the Board of
	Directors, JSC MIPC (OAO MIPC prior to 2015);
	2014 to 2015: Chairman of the Board of Directors, JSC
	Gazprom Energoremont (CJSC MRES prior to 2015)
	2014 to 2015: member of the Board of Directors, JSC
	Gazprom Armenia;
	2015 to 2016: Member of the Board of Directors
	GEKh Situation Center LLC (TIN 7729462119, GEKh
	Engineering LLC prior to 2016);
	2015 to date: Chairman of the Board of Directors, GEKh
	Engineering LLC (TIN 7729722060, Tsentrenergoinvest
	LLC prior to 2015);
	2016 to date: Member of the Council, Moscow Chamber
	of Commerce
	2017: Director General of ATES LLC
	2017 to date: member of the Board of Directors.
	Amurskaya TPP LLC.
Ownership (either direct or indirect ownership) of	Owned ordinary shares of OGK-2, %: 0.090.
the shares in the Company	
A conflict of interest (including those conflicts of	No
interest that are related to the participation of these	
persons in the management bodies of competitors of	
the Company)	

Full name	Roman Eduardovich Abdullin
Year of birth:	1975
Education, qualification level	Higher, graduated from Gubkin Oil and Gas RSU
Current place of employment and job position	Deputy Head of Office, JSC Gazprom
Membership in the Boards of Directors of other	Member of the Boards of Directors, Gazprom Gas Motor
companies	Fuel LLC, JSC Gazprom Energoremont, JSC MIPC
Membership in / Chairmanship of the Board of	Member of the Board of Directors, JSC OGK-2, member
Directors / job position of an independent director /	of the OGK-2 Board of Directors Audit Committee.
member of a Committee of the Board of Directors	
Job positions, including job positions occupied in	2013 to 2014: Head of the Planning and Economy
other companies, in the last 5 years	Office, Department of Finance and Economy, JSC
	Gazprom
	2015: Head of Office, JSC Gazprom
	2015 to date: Deputy Head of Department, JSC
	Gazprom
	2016 to date: member of the Board of Directors, JSC
	Gazprom Energoremont
	2016 to date: member of the Board of Directors
	Gazprom Gas Motor Fuel LLC
	2016 to date: member of the Board of Directors, JSC
	OGK-2
	2017 to date: member of the Board of Directors
	JSC MIPC
Ownership (either direct or indirect ownership) of	Owned ordinary shares of OGK-2, %: 0.013.
the shares in the Company	
A conflict of interest (including those conflicts of	No
interest that are related to the participation of these	

persons in the management bodies of competitors of the Company)

Full name	Albert Bikmurzin
Year of birth:	1977
Education, qualification level	Higher education, graduated from the Moscow
	University of Consumer Cooperatives as a lawyer
	majoring in Jurisprudence
	Private Institution of Higher Education Institute of
	Economics and Energy as economist and manager
Current place of employment and job position	Deputy Director General, Director for Corporate and
	Property Matters, Gazprom Energoholding LLC
	Director General of MIPC-Finance LLC.
	Director General of MRES Stockman LLC. Director
Mambawahin in the Popula of Divertors of other	General of MTER Holding LLC.
Membership in the Boards of Directors of other companies	Chairman of the Board of Directors, Spetsavtotrans LLC. Member of the Boards of Directors: MTER St.
Companies	Petersburg LLC, JSC MIPC, TER LLC, ANT-Service
	LLC, MRES LLC, GEKh Engineering LLC, JSC
	Tsentrenergoholding, JSC Gazprom Energoremont,
	Member of the Supervisory Board, Angrensor Trading
	LLP
Membership in / Chairmanship of the Board of	Member of the Board of Directors, OGK-2
Directors / job position of an independent director /	
member of a Committee of the Board of Directors	
Job positions, including job positions occupied in	2013 to 2014: member of the Board of Directors, JSC
other companies, in the last 5 years	MIPC
	2013 to 2018: part-time professor of the Department of Power Engineering Law, Kutafin University (MSAL)
	2013 to date: Deputy Head for Corporate and Legal
	Matters; Director for Corporate and Property Matters;
	Deputy Director General, Director for Corporate and
	Property Matters, Gazprom Energoholding LLC.
	2014 to 2018: General Director of JSC Spektrum (CJSC
	Spektrum prior to 2017)
	2015 to 2016: member of the Board of Directors, JSC
	MIPC (OAO MIPC prior to 2015)
	2015 to 2018: member of the Board of Directors, JSC TEKON Engineering (OGRN 1037722013120)
	2015 to date: member of the Board of Directors, MTER
	St. Petersburg LLC.
	2015 to date: Director General of MIPC-Finance LLC
	2016 to 2018: member of the Board of Directors, Teploset
	St. Petersburg LLC
	2016 to date: Chairman and member of the Board of
	Directors, Spetsavtotrans LLC
	2016 to date: member of the Board of Directors, JSC
	MIPC
	2016 to date: Director General of MRES Stockman LLC
	2016 to date: member of the Board of Directors, TER
	LLC
	2016 to date: Director General of MTER Holding LLC
	2016 to date: member of the Board of Directors, ANT-
	Service LLC
	2017 to 2018: member of the Board of Directors, JSC
	MTER
	2017 to 2018: member of the Board of Directors, JSC
	Teploset St. Petersburg

	2017 to 2018: member of the Board of Directors, JSC
	TEKON Engineering (OGRN 1047796891185))
	2017 to date: member of the Supervisory Board,
	Angrensor Trading LLP
	2018 to date: member of the Board of Directors, MRES
	LLC
	2018 to date: member of the Board of Directors, GEKh
	Engineering LLC (TIN 7729722060)
	2018 to date: member of the Board of Directors of JSC
	OGK-2
	2018 to date: member of the Board of Directors
	JSC Tsentrenergoholding;
	2018 to date: member of the Board of Directors, JSC
	Gazprom Energoremont
Ownership (either direct or indirect ownership) of	Owned ordinary shares of OGK-2, %: 0.00002.
the shares in the Company	•
A conflict of interest (including those conflicts of	No
interest that are related to the participation of these	
persons in the management bodies of competitors of	
the Company)	

Full name	Yevgeniy Nikolaevich Zemlyanoy
Year of birth:	1985
Education, qualification level	Higher education; graduated from Plekhanov Russian University of Economics.
Current place of employment and job position	Deputy Director General for Economics and Finances, Gazprom Energoholding LLC. Director General of GEKh Finance LLC.
Membership in the Boards of Directors of other companies	Chairmanof the Board of Directors, MRES LLC. Member of the Boards of Directors: JSC MIPC, JSC Tsentrenergoholding, JSC Gazprom Energoremont, GEKh Engineering LLC.
Membership in / Chairmanship of the Board of Directors / job position of an independent director / member of a Committee of the Board of Directors	Member of the Board of Directors, member of the Board of Directors Strategy and Investment Committee, member of the Board of Directors Audit Committee, OGK-2.
Job positions, including job positions occupied in other companies, in the last 5 years	2013 to 2014: Head of the Electric Power Industry Marketing Department, Deputy Head of Office — Head of the Electric Power Development Department, Office of Electric Power Industry Development and Marketing, JSC Gazprom (OAO Gazprom prior to 2015); 2013 to 2014: member of the Internal Audit Commission, JSC TGK-1 (OAO TGK-1 prior to 2016) 2013 to 2014: member of the Internal Audit Commission, JSC OGK-2 (OAO OGK-2 prior to 2015); 2013 to 2014: member of the Board of Directors, JSC MTER (OAO MTER prior to 2014) 2013 to 2014: member of the Board of Directors, JSC KhTK (OAO KhTK prior to 2015) 2013 to 2014: member of the Board of Directors, JSC Teploset St. Petersburg (OAO Teploset St. Petersburg prior to 2016) 2013 to 2016: member of the Internal Audit Commission, JSC Mosenergo (OAO Mosenergo prior to 2015) 2013 to 2016: member of the Board of Directors, TSK Mosenergo LLC 2013 to date: member of the Board of Directors, JSC Tsentrenergoholding (JSC Tsentrenergoholding prior to 2015)

	2013 to date: Chairmanand member of the Board of
	Directors, MRES LLC
	2013 to date: member of the Board of Directors, JSC
	MIPC (OAO MIPC prior to 2015)
	2014 to 2017: member of the Board of Directors, CJSC
	PC Promcontroller
	2014 to date: member of the Board of Directors, NSPGU
	LLC
	2014 to date: Deputy Director General for Economics
	and Finances, Gazprom Energoholding LLC
	2014 to date: Chairmanof the Board of Directors, JSC
	Gazprom Energoremont (CJSC MRES prior to 2015)
	2015 to 2016: member of the Board of Directors, GEKh
	Situation Center LLC (TIN 7729462119, GEKh
	Engineering LLC prior to 2016);
	2015 to 2016: Deputy Director General for Economics
	and Finance, member of the Management Board, JSC
	OGK-2 (OAO OGK-2 prior to 2015)
	2015 to date: member of the Board of Directors, GEKh
	Engineering LLC (TIN 7729722060, Tsentrenergoinvest
	prior to 2015)
	2016 to date: member of the Board of Directors, JSC
	OGK-2
	2017 to date: Director General of GEKh Finance LLC
Ownership (either direct or indirect ownership) of	Owned ordinary shares of OGK-2, %: 0.013.
the shares in the Company	·
A conflict of interest (including those conflicts of	No
interest that are related to the participation of these	
persons in the management bodies of competitors of	
the Company)	

Full name	Denis Viktorovich Kulikov
Year of birth:	1975
Education, qualification level	Higher education; graduated from Kutafin Moscow State
	Law Academy, lawyer.
Current place of employment and job position	Advisor to Executive Director of the Professional
	Investors Association.
Membership in the Boards of Directors of other companies	Member of the Board of Directors, JSC TZA.
Membership in / Chairmanship of the Board of	Member of the Board of Directors, independent director,
Directors / job position of an independent director /	member of the Board of Directors Audit Committee and
member of a Committee of the Board of Directors	Personnel and Remuneration Committee, OGK-2.
Job positions, including job positions occupied in	2013: member of the Board of Directors, JSC MRSK
other companies, in the last 5 years	Tsentra
	2013 to 2014: member of the Board of Directors, JSC
	VEROPHARM
	2013 to 2014: member of the Board of Directors, JSC
	MRSK Severo-Zapada
	2013 to 2015: member of the Board of Directors, JSC
	OGK-2 (OAO OGK-2 prior to 2015)
	2013 to 2015: Executive Director of the Professional
	Investors Association
	2013 to 2014: member of the Board of Directors, JSC
	MRSK Tsentra & Privolzhya
	2014 to 2015: member of the Board of Directors, JSC
	MRSK of Tsentra (OAO MRSK of Tsentra prior to
	2015)
	2014 to 2016: member of the Board of Directors, JSC
	MRSK of Volga (OAO MRSK Volgi prior to 2015)

	2014 to 2016: member of the Board of Directors, JSC
	NEFAZ (OAO NEFAZ prior to 2016)
	2015 to date: Advisor to Executive Director of the
	Professional Investors Association
	2016 to date: JSC TZA (OAO TZA prior to 2016)
	Member of the Board of Directors
	2016 to date: Member of the Board of Directors, JSC
	OGK-2
	2017: OAO MRSK Urala Member of the Board of
	Directors
Ownership (either direct or indirect ownership) of	Owned ordinary shares of OGK-2, %: 0.008.
the shares in the Company	·
A conflict of interest (including those conflicts of	No
interest that are related to the participation of these	
persons in the management bodies of competitors of	
the Company)	

Full name	Irina Yurievna Korobkina
Year of birth:	1976
Education, qualification level	Higher education; graduated from Kutafin Moscow State
	Law Academy and State University of Management.
Current place of employment and job position	Deputy Head of Office, JSC Gazprom
	Deputy Director General, JSC Tsentrenergoholding.
Membership in the Boards of Directors of other	Chairmanof the Board of Directors, JSC
companies	Tsentrenergoholding, JSC Gazprom Energoremont".
	Member of the Boards of Directors: MRES LLC, PPTK
	LLC, MRES Stockman LLC, CJSC TekonGroup, JSC
	MIPC, GEKh Engineering LLC, JSC MIPC-Project,
	TER-Service LLC, TER LLC, ANT-Service LLC.
Membership in / Chairmanship of the Board of	Member of the Board of Directors, member of the Board
Directors / job position of an independent director /	of Directors Audit Committee and Personnel and
member of a Committee of the Board of Directors Job positions, including job positions occupied in	Remuneration Committee, OGK-2. 2013 to 2015: member of the Board of Directors, JSC
other companies, in the last 5 years	MTER (OAO MTER prior to 2014)
other companies, in the last 3 years	2013 to 2017: Corporate Secretary of JSC
	Tsentrenergoholding (OAO Tsentrenergoholding prior
	to 2015)
	2013 to date: member of the Board of Directors of PPTK
	LLC
	2013 to date: member of the Board of Directors, MRES
	LLC
	2013 to DATE: member of the Board of Directors, JSC
	OGK-2 (OAO OGK-2 prior to 2015)
	2013 to date: member and Chairman of the Board of
	Directors, JSC Tsentrenergoholding (OAO
	Tsentrenergoholding prior to 2015);
	2013 to date: Deputy Head of Department, Head of Department, Deputy Head of Office, JSC Gazprom
	(OAO Gazprom prior to 2015)
	2014 to date: member of the Board of Directors, MRES
	Stockman LLC
	2014 to date: member of the Board of Directors, JSC
	MIPC (OAO MIPC prior to 2015)
	2014 to date: member of the Board of Directors, JSC
	TekonGroup
	2015 to 2016: member of the Board of Directors, JSC
	Mosenergo

	2015 to 2016: member of the Board of Directors, GEKh Situation Center LLC (TIN 7729462119, GEKh Engineering LLC prior to 2016 2015 to 2018: member of the Board of Directors, Serbian Generation LLC, Novi Sad 2015 to date: Chairman of the Board of Directors, JSC Gazprom Energoremont (CJSC MRES prior to 2015) 2015 to date: member of the Board of Directors, GEKh Engineering LLC (TIN 7729722060, Tsentrenergoinvest prior to 2015) 2016 to date: member of the Board of Directors, TER-Service LLC 2016 to date: member of the Board of Directors, JSC MIPC-Project (OAO MIPC-Project prior to 2016) 2016: member of the Board of Directors, TGK-Service LLC 2016: member of the Board of Directors, ANT-Service LLC 2016 to 2017: member of the Board of Directors, TER-Moscow LLC 2016 to 2018: member of the Board of Directors, JSC TGK-1 (JSC TGK-1 prior to 2016); 2016 to 2018: member of the Board of Directors, JSC MTER 2017 to date: member of the Board of Directors, TER LLC
	2017 to date: member of the Board of Directors, TER LLC 2017 to date: Deputy Director General, JSC
	Tsentrenergoholding. 2018 - to date: member of the Board of Directors, ANT-Service LLC
Ownership (either direct or indirect ownership) of	Owned ordinary shares of OGK-2, %: 0.040.
the shares in the Company	
A conflict of interest (including those conflicts of	No
interest that are related to the participation of these	
persons in the management bodies of competitors of	
the Company)	
ompuny)	

Full name	Aleksandr Vladimirovich Rogov
Year of birth:	1981
Education, qualification level	Higher education, graduated from Lomonosov Moscow
	State University, Candidate of Physical and Mathematical
	Sciences.
Current place of employment and job position	Deputy Head of Office – Head of Division, JSC Gazprom
	Deputy Managing Director and Director for Strategy, JSC
	MIPC.
Membership in the Boards of Directors of other	Chairman of the Boards of Directors: CJSC TekonGroup,
companies	SITs Teploizolyatsiya LLC, Astrakhanskaya TPP LLC,
	Serbian Generation LLC Novi Sad.
	Member of the Boards of Directors: JSC
	Tsentrenergoholding, JSC TEKON-Engineering, (TIN
	7722284869), PPTK LLC, JSC MIPC, ANT-Service LLC,
	JSC MIPC-Project, TSK Metrologiya LLC, TSK
	Mosenergo LLC, JSC TEKON-Engineering (TIN
	7722531204)
Membership in / Chairmanship of the Board of	Member of the Board of Directors, member of the Board
Directors / job position of an independent director /	of Directors Strategy and Investment Committee, member
member of a Committee of the Board of Directors	of the Board of Directors Personnel and Remuneration
	Committee, OGK-2.

Job positions, including job positions occupied in	2013 to 2015: member of the Board of Directors, CJSC
other companies, in the last 5 years	Mezhregionenergostroy
other companies, in the fast 5 years	2013 to 2017: Chairman of the Board of Directors, CJSC
	PC Promontroller
	2013 to date: Deputy Head of Office — Head of
	Department, JSC Gazprom (OAO Gazprom prior to 2015)
	2013 to date: member of the Board of Directors of PPTK
	LLC
	2013 to date: Chairman of the Board of Directors, CJSC
	TekonGroup
	2013 to date: member of the Board of Directors of JSC
	MIPC (OAO MIPC prior to 2015)
	2013 to date: Chairman of the Board of Directors, SITs
	Teploizolyatsiya LLC
	2013 to date: member of the Board of Directors, JSC OGK-
	2 (OAO OGK-2 prior to 2015)
	2013 to date: member of the Board of Directors, JSC
	TEKON-Engineering (TIN 7722284869)
	2013 to date: member of the Board of Directors, JSC
	Tsentrenergoholding (JSC Tsentrenergoholding prior to
	2015)
	2014 to 2018: member and Chairman of the Board of
	Directors, JSC MTER (OAO MTER prior to 2014)
	20104 to date: Chairman of the Board of Directors,
	Astrakhanskaya TPP LLC
	2015 to 2016: member of the Board of Directors, GEKh
	Situation Center LLC (GEKh Engineering LLC prior to
	2016)
	2015 to date: Deputy Managing Director, Director for
	Strategy, JSC MIPC (OAO MIPC prior to 2015)
	2015 to date: member of the Board of Directors, ANT —
	Service LLC
	2015 to date: member of the Board of Directors, Serbian Generation LLC, Novi Sad, Chairman of the Board of
	Directors,
	2015 to date: member of the Board of Directors, JSC
	MIPC-Project
	2016 to date: member of the Board of Directors, TSK
	Metrologiya LLC
	2016 to date: member of the Board of Directors, TSK
	Mosenergo LLC
	2017 to date: member of the Board of Directors, JSC
	TEKON-Engineering (TIN 7722531204)
Ownership (either direct or indirect ownership) of	Owned ordinary shares of OGK-2, %: 0.037.
the shares in the Company	
A conflict of interest (including those conflicts of	No
interest that are related to the participation of these	
persons in the management bodies of competitors of	
the Company)	

Full name	Yuriy Yefimovich Dolin	
Year of birth:	1949	
Education, qualification level	Higher education; graduated from Tashkent Polytechnic	
	Institute.	
Current place of employment and job position	Deputy Director General for Capital Construction,	
	Gazprom Energoholding LLC.	
	Director General of GEKh Engineering LLC.	
Membership in the Boards of Directors of other	Chairman of the Board of Directors, NSCCGT LLC,	
companies	MEP LLC, Serbian Generation LLC, Novi Sad.	

Membership in / Chairmanship of the Board of Directors / job position of an independent director /	MRES LLC. Member of the Board of Directors, OGK-2, member of the Board of Directors Strategy and Investments		
member of a Committee of the Board of Directors	Member of the Board of Directors, OGK-2, member of the Board of Directors Strategy and Investments Committee.		
Job positions, including job positions occupied in other companies, in the last 5 years	2013 to 2017: Director General, Chairman of the Board of Directors, OGK-Investproekt LLC 2013 to date: Deputy Director General for Capital Construction, Gazprom Energoholding LLC 2014 to 2016: member of the Board of Directors, JSC OGK-2 2014 to date: Chairman of the Board of Directors,		
	NSPGU LLC 2014 to date: member of the Board of Directors, MRES Stockman LLC 2015: Deputy Director General for Construction, member of the Management Board, JSC OGK-2 2015 to 2016: Director General, member of the Board of Directors, GEKh Situation Center LLC (TIN 7729462119, GEKh Engineering LLC prior to 2016) 2015 to 2016: member of the Board of Directors, JSC		
	Mosenergo 2015 to date: Director General, member of the Board of Directors, GEKh Engineering LLC (TIN 7729722060, Tsentrenergoinvest prior to 2015), 2016 to date: member of the Board of Directors, JSC MRES		
	2017 to date: member of the Board of Directors, Amurskaya TPP LLC 2017 to date: Chairman of the Board of Directors, MEP LLC 2017 to date: Chairman of the Board of Directors,		
	Serbian Generation LLC, Novi Sad 2017 to date: member of the Board of Directors, JSC OGK-2		
Ownership (either direct or indirect ownership) of the shares in the Company	Owned ordinary shares of OGK-2, %: 0.024.		
A conflict of interest (including those conflicts of interest that are related to the participation of these persons in the management bodies of competitors of the Company)	No		

Full name	Pavel Olegovich Shatskiy				
Year of birth:	1972				
Education, qualification level	Higher education; graduated from the Russian State				
	Agrarian Correspondence University and the State				
	University of Management.				
Current place of employment and job position	First Deputy Director General of Gazprom				
	Energoholding LLC.				
Membership in the Boards of Directors of other	Chairman of the Board of Directors, GEKh Situation				
companies	Center LLC; MRES Stockmann LLC, Amurskaya TPP				
	LLC, Spetsavtotrans LLC.				
	Member of the Boards of Directors of JSC				
	Tsentrenergoholding, JSC "Mosenergo", JSC "TGK-1",				
	JSC MIPC, JSC "Gazprom Energoremont".				
	Member the Supervisory Board of the Council of Energy				
	Producers.				

Membership in / Chairmanship of the Board of Member of the Board of Directors, Chairman		
Directors / job position of an independent director /	Board of Directors Strategy and Investment Committee,	
member of a Committee of the Board of Directors	Chairman of the Board of Directors Personnel and	
	Remuneration Committee, OGK-2.	
Job positions, including job positions occupied in	2013: member of the Board of Directors, JSC RAO	
other companies, in the last 5 years	Eastern Energy Systems	
	2013 to 2014: Chairman of the Board of Directors,	
	Spetsavtotrans LLC	
	2013 to 2014: Chairman of the Board of Directors	
	Teploenergoremon LLC	
	2013 to 2014: member of the Board of Directors, JSC	
	Rosseti	
	(OAO Rosseti prior to 2015; OAO Holding MRSK prior	
	to 2013)	
	2013 to 2015: Chairman of the Board of Directors, CJSC	
	Mezhregion-Energostroy	
	2013 to 2017: member of the Board of Directors,	
	Teplosbyt LLC	
	2013 to date: First Deputy General Director of Gazprom Energoholding LLC	
	2013 to date: member of the Board of Directors, JSC	
	Tsentrenergoholding (JSC Tsentrenergoholding prior to	
	2015)	
	2013 to date: member of the Board of Directors of JSC	
	MIPC (OAO MIPC prior to 2015)	
	2013 to date: member of the Board of Directors, JSC	
	OGK-2 (OAO OGK-2 prior to 2015)	
	2014 to date: Chairman of the Board of Directors, MRES	
	Stockman LLC	
	2014 to date: Chairman of the Board of Directors, JSC	
	Gazprom Energoremont (CJSC MRES prior to 2015)	
	2015 to 2016: member of the Board of Directors, GEKh	
	Engineering LLC (TIN 2016, Tsentrenergoinvest prior to	
	7729722060)	
	2015 to date: Chairman of the Board of Directors, GEKh Situation Center LLC	
	(TIN 7729462119, GEKh Engineering LLC prior to	
	2016)	
	2015 to date: member of the Board of Directors, JSC	
	Mosenergo	
	2016 to date: member of the Board of Directors, JSC	
	TGK-1 (OAO TGK-1 prior to 2016);	
	2017 to date: Chairman of the Board of Directors,	
	Amurskaya TPP LLC	
	2017 to date: Chairman of the Board of Directors,	
	Spetsavtotrans LLC.	
	2014 to date: Member the Supervisory Board of the	
	Council of Energy Producers.	
Ownership (either direct or indirect ownership) of	Owned ordinary shares of	
the shares in the Company A conflict of interest (including those conflicts of	OGK-2, %: 0.040.	
interest that are related to the participation of these	INU	
persons in the management bodies of competitors of		
the Company)		

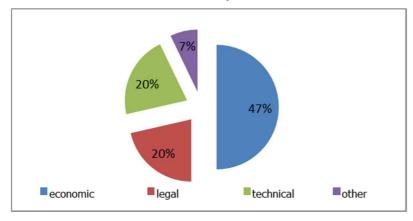
Full Name	Aleksandr Viktorovich Shevchuk
Year of birth:	1983
Education, qualification level	Higher education; graduated from the Finance Academy
	under the Government of the Russian Federation.

Current place of employment and job position	Executive director of the Professional Investors Association
Membership in the Boards of Directors of other companies	Member of the Boards of Directors: JSC MRSK Tsentra & Privolzhya, JSC MRSK Tsentra, JSC MRSK Severo-Zapada, JSC MRSK Urala, JSC Detsky Mir.
Membership in / Chairmanship of the Board of Directors / job position of an independent director / member of a Committee of the Board of Directors	Member of the Board of Directors, Independent Director, a member of the Board of Directors Strategy and Investments Committee, Chairman of the Board of Directors Audit Committee, a member of the Board of Directors Personnel and Remuneration Committee, OGK-2.
Job positions, including job positions occupied in other companies, in the last 5 years	2013 to 2014: member of the Board of Directors, JSC MRSK Tsentra 2013 to 2014: member of the Board of Directors, JSC UAZ 2013 to 2016: member of the Board of Directors, JSC MOSTOTREST (OAO MOSTOTREST prior to 2015 2013 to 2016: member of the Board of Directors, JSC MRSK Yuga (OAO MRSK Yuga prior to 2015) 2013 to 2018: Chairman of the Internal Audit Commission, JSC Rostelecom (OAO Rostelecom prior to 2015) 2013 to date: Chairman of the Internal Audit Commission, JSC ROSNANO 2013 to date: (Deputy) Executive Director, Professional Investors Association. 2014 to date: member of the Board of Directors, JSC MRSK Tsentra & Privolzhya (OAO MRSK Tsentra & Privolzhya prior to 2015) 2015 to date: member of the Board of Directors, JSC MRSK Tsentra (OAO MRSK Tsentra prior to 2015) 2015 to date: member of the Board of Directors, JSC OGK-2 2016 to date: member of the Board of Directors, JSC MRSK Severo-Zapada 2016 to date: member of the Board of Directors, MRSK Urala 2017: member of the Board of Directors, JSC TGK-1; 2018 to date: member of the Board of Directors, JSC Deteky Mir
Ownership (either direct or indirect ownership) of	Detsky Mir Owned ordinary shares of
the shares in the Company	OGK-2, %: 0.01.
A conflict of interest (including those conflicts of	No
interest that are related to the participation of these	
persons in the management bodies of competitors of	
the Company)	

Full Name	Andrey Dmitriyev		
Year of birth:	1974		
Education, qualification level	Higher education, graduated from the Volga Academy of		
	Water Transport.		
Current place of employment and job position	Deputy Head of Department, JSC Gazprom		
Membership in the Boards of Directors of other	Chairman of the Board of Directors, CJSC		
companies	Khimsorbment, JSC Metaklay.		
	Member of the Board of Directors, JSC Gazprom neft,		
	JSC TGK-1.		
Membership in / Chairmanship of the Board of	Member of the OGK-2 Board of Directors.		
Directors / job position of an independent director /			
member of a Committee of the Board of Directors			

Job positions, including job positions occupied in other companies, in the last 5 years	Gazenergoset LLC (AO Gazprom Gazenergoset prior to 2017, OAO Gazprom Gazenergoset prior to 2015) 2013 to 2018: member of the Board of Directors, Gazprom Gazenergoset LLC (AO Gazprom Gazenergoset prior to 2017, OAO Gazprom		
	Gazenergoset prior to 2015) 2016 to date: Deputy Head of Office, JSC Gazprom 2017 to date: Chairman of the Board of Directors, CJSC Khimsorbent 2018 to date: member of the Board of Directors of JSC OGK-2 2018 to date: Chairman of the Board of Directors, JSC Metaklay		
	2018 to date: member of the Board of Directors, JSC Gazprom Neft 2018 to date: member of the Board of Directors, JSC TGK-1		
Ownership (either direct or indirect ownership) of the shares in the Company	Owned ordinary shares of OGK-2, %: none.		
A conflict of interest (including those conflicts of interest that are related to the participation of these persons in the management bodies of competitors of the Company)	No		

Board of Directors: Breakdown by Education¹⁹



Report on the Work of the Board of Directors

In 2018, the Board of Directors of JSC OGK-2 held 19 meetings, 1 in presentia.

Participation of Board of Directors Members in meetings of the Board of Directors and Board of Directors Committees in 2018

	Full name of a Board of Directors member	Number of Meetings Attended / Number of Meetings Allowed to Attend
1.	Denis Vladimirovich Fedorov (Chairman)	19/19
2.	Yuriy Yefimovich Dolin	18/19
3.	Irina Yurievna Korobkina	19/19
4.	Denis Viktorovich Kulikov	18/19
5.	Aleksandr Vladimirovich Rogov	19/19
6.	Albert Fyaritovich Bikmurzin ²⁰	9/19
7.	Pavel Olegovich Shatskiy	19/19

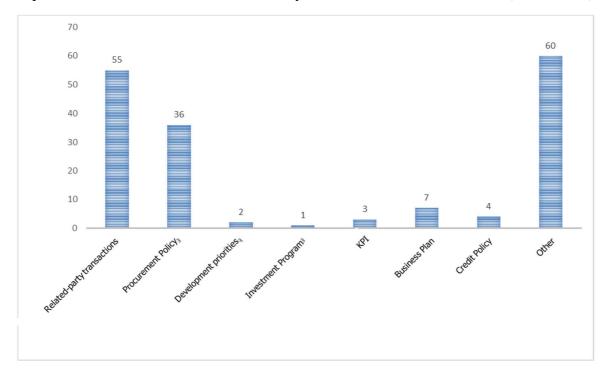
¹⁹ Taking into account second higher education and academic degrees

²⁰ Mr. Bikmurzin appointed a member of the Board of Directors by the AGMS Resolution dated June 26, 2018, Minutes No. 12

8.	Aleksandr Viktorovich Shevchuk	19/19
9.	Roman Eduardovich Abdullin	19/19
10.	Andrey Igorevich Dmitriyev ²¹	9/19
11.	Yevgeniy Nikolaevich Zemlyanoy	19/19
12.	Stanislav Anatolyevich Ananyev ²²	10/19

The Board of Directors addressed the most important issues of the current activity and strategic development of the Company. In total, 168 matters were considered (including submatters).

Topical Breakdown of Matters Addressed by the Board of Directors in 2018 (# of matters)



The Company's most significant matters discussed by the Board of Directors in 2018 were:

- 1. implementation of investment projects within the framework of commissioning new facilities under the signed Capacity Supply Agreements;
- 2. Directors' status—recognizing Mr. Kulikov and Mr. Shevchuk as independent directors;
- 3. Approval and the review of business plan performance results;
- 4. Determination of priority directions of development of the Company;
- 5. accomplishment of KPI targets.

The list of matters within the competence of the Company's Board of Directors is determined by applicable requirements of federal laws, regulations, and local regulatory acts. Breakdown of the issues considered by the Board of Directors of the Company in 2016 by various reasons for consideration (number of issues):

Board of Directors Liability Insurance

²¹ Mr. Dmitriyev appointed a member of the Board of Directors by the AGMS Resolution dated June 26, 2018, Minutes No. 12

²² The members not re-appointed to the Board of Directors by the AGMS Resolution dated June 26, 2018, Minutes No. 12

JSC OGK-2 insures liability of directors as members of the Company's governance bodies. Insurance is to compensate any potential damage as a result of unwanted actions (omission) of insured persons while performing their functions. The insurance premium under the agreement signed in 2018 is 3 million rubles and the insurance amount is 600 million rubles.

Conflicts of Interest and Kinship

None of the members of the Board of Directors of JSC OGK-2 and members of the Board of Directors Committees has family relations with other members of the management bodies and/or bodies that supervise financial and economic activities of OGK-2.

None of the members of the OGK-2 Board of Directors and members of the Board of Directors Committees has received loans (credits).

The Committee for Conflicts of Interest did not identify any conflicts of interest in 2018 that would involve any member of the Company's Board of Directors or executive bodies.

Committees of the Board of Directors

The Board of Directors of JSC OGK-2 has four committees: the Strategy and Investment Committee, the Audit Committee, the Personnel and Remuneration Committee, and the Reliability Committee. These committees are advisory bodies and ensure effective implementation of the functions of the Board of Directors of the Company in the field of general management of the Company. Membership of these Committees is approvable by the Board of Directors.

Strategy and Investment Committee:

- determines the overall strategic priorities, objectives, and principles of development of the
- assesses the effectiveness of activities the Company in the medium and long term;
- analyzes the implementation of adopted programs and strategic development projects;
- adjusts the adopted development strategy;
- establishes key performance indicators (KPIs) for the approval by the Board of Directors of the Company;
- monitors the implementation of strategic objectives and key performance indicators (KPIs) approved by the Board of Directors of the Company;
- identifies and develops the policy on business planning and budgeting;
- bears responsibility for financial planning and determines lending and dividend policies of the Company;
- considers debt financing issues, including issuance of bonds and other debt securities;
- adopts decisions in the field of investment activities;
- arranges the expert assessment of investment projects and programs to be reviewed by the Board of Directors.

Strategy and Investment Committee			
acting from July 28, 2017 to December 26, 2018		acting from December 27, 2018 to date (established	
(established by the decision of the Board of Directors,		by the decision of the Board of Directors, Minutes	
Minutes dated		dated	
	27, 2017 No. 175)		30, 2018 No. 200)
Full name	Position	Full name	Position
Pavel Olegovich	First Deputy Director General of	Pavel Olegovich	First Deputy Director General of
Shatskiy (Chairman)	Gazprom Energoholding LLC	Shatskiy (Chairman)	Gazprom Energoholding LLC
Yana Nikolayevna	Head of the Office of	Andrey Dmitriyev	Deputy Head of Office, JSC
Ganzer	Investments and Construction,		Gazprom
	Gazprom Energoholding LLC		
Yuriy Yefimovich	Deputy Director General for	Yuriy Yefimovich	Deputy Director General for
Dolin	Capital Construction, Gazprom	Dolin	Capital Construction, Gazprom
	Energoholding LLC		Energoholding LLC
Yevgeniy	Deputy Director General for	Yevgeniy	Deputy Director General for
Nikolaevich	Economics and Finances,	Nikolaevich	Economics and Finances,
Zemlyanoy	Gazprom Energoholding LLC	Zemlyanoy	Gazprom Energoholding LLC
Dmitriy Rufimovich	Deputy Director for Economy	Dmitriy	Deputy Director for Economy
Kiselev	and Finance, Gazprom	Rufimovich Kiselev	and Finance, Gazprom
	Energoholding LLC		Energoholding LLC
Sergey Andreevich	Chief Expert, JSC Gazprom	Sergey Andreevich	Chief Expert, JSC Gazprom
Kozimirov		Kozimirov	
Roman Viktorovich	Deputy Head of Office, JSC	Roman Viktorovich	Deputy Head of Office, JSC
Litvinov	Gazprom	Litvinov	Gazprom
Oleg Nikolayevich	Deputy Chief Engineer – Head	Sergey Vadimovich	Deputy Executive Director of
Ivanov	of Process Organization Office,	Pokrovsky	the Professional Investors
	JSC OGK-2		Association
Aleksandr	Deputy Head of Office — Head	Aleksandr	Deputy Head of Office — Head
Vladimirovich Rogov	of Department, JSC Gazprom	Vladimirovich	of Department, JSC Gazprom
		Rogov	
Cargay Milralaavial	Danuty Director Concerl for	Cargay Nilsalaavial	Donuty Managing Director for
Sergey Nikolaevich Popovskiy	Deputy Director General for Economics and Finance, OGK-2	Sergey Nikolaevich Popovskiy	Deputy Managing Director for Economics and Finance, OGK-2
Aleksandr	Executive director of the	Aleksandr	Executive director of the
Viktorovich	Professional Investors	Viktorovich	Professional Investors
Shevchuk	Association Association	Shevchuk	Association
SHEVCHUK	Association	SHEVCHUK	Association

Currently, the Committee includes one independent director: A.V. Shevchuk.

Report on the Board of Directors Strategy and Investment Committee's activities in 2018		
Number of Meetings	Most important matters and recommendations to the Board of Directors	
1	Adjusting the Company's Investment Program for 2018	

Audit Committee:

- develops and submits recommendations to the Board of Directors in the area of audit and internal control;
- performs assessment and selection of candidates for auditors of the Company;
- assesses the auditor's report;
- assesses the effectiveness of the internal control procedures and prepares proposals for their improvement.

Membership of the Board of Directors Audit Committee			
acting from June 28, 2017 to July 3, 2018 (established by the decision of the Board of Directors, Minutes No. 175 dated June 27, 2017)		acting from July 4, 2018 to date (established by the decision of the Board of Directors, Minutes No. 199 dated July 4, 2018)	
Full name	Position	Full name	Position
Aleksandr	Executive director of the	Aleksandr	Executive director of the
Viktorovich	Professional Investors Association	Viktorovich	Professional Investors Association
Shevchuk		Shevchuk	
(Chairman)		(Chairman)	
Irina Yurievna	Deputy Head of Office, JSC	Irina Yurievna	Deputy Head of Office, JSC
Korobkina	Gazprom	Korobkina	Gazprom
Denis	Advisor to Executive Director of the	Denis	Advisor to Executive Director of
Viktorovich	Professional Investors Association	Viktorovich	the Professional Investors
Kulikov		Kulikov	Association
Roman	Deputy Head of Office, JSC	Roman	Deputy Head of Office, JSC
Eduardovich	Gazprom	Eduardovich	Gazprom
Abdullin		Abdullin	
Sergey	-	Yevgeniy	Deputy Director General for
Sergeyevich		Nikolaevich	Economics and Finances,
Fil ²³		Zemlyanoy ²⁴	Gazprom Energoholding LLC

Currently, the Committee includes two independent directors: A.V. Shevchuk and D.V. Kulikov

Report on the Work of the Board of Directors Audit Committee in 2018		
Number of Meetings	Most important matters and recommendations to the Board of Directors	
1	 Preliminarily reviewed the OGK-2018 Internal Audit Department's agenda for 2018. Considered proposals on reporting the internal audit matters to the Company's Board of Directors, including the reporting deadlines and forms. 	
1	Assessment of the audit opinion on the accounting statements for 2018 submitted by the auditor of JSC OGK-2 (JSC BDO Unicon):	

²³ Sergey Sergeyevich Fil, appointed by the OGK-2 General Meeting of Shareholders on June 2, 2017 to the Board of Directors, had been retired as of January 1, 2018.

²⁴ OGK-2 Board of Directors established a 5-person Committee, see Minutes No. 199 dated July 4, 2018. The Committee had changes in membership: it now includes Yevgeniy Nikolayevich Zemlyanoy.

Report on the Work of the Board of Directors Audit Committee in 2018		
Number of Meetings	Most important matters and recommendations to the Board of Directors	
	 drawn up in accordance with the Federal Auditing Rules (Standards) approved by Decree of the Government of the Russian Federation No. 696 "On Approval of the Federal Auditing Rules (Standards)" dated September 23, 2002; contains our opinion in all the material respects of financial position of JSC "OGK-2" as at December 31, 2018, the results of its financial and economic activities and cash flow for 2018 in accordance with the Russian Accounting Standards. 	

Reliability Committee:

- examines strategic priorities, objectives, and principles of the Company's development in terms of compliance with overall reliability principles;
- examines retrofitting and renovation programs and capacity repair plans; analyzes their performance;
- prepares proposals to the Board of Directors Personnel and Remuneration Committee regarding assessment of management activities in terms of overall reliability;
- assesses the completeness and adequacy of activities as a result of accidents and major technological violations;
- reviews and approves the technical policy of the Company and the annual report on its implementation prepared by the Director General of the Company;
- assesses activities of the technical services of the Company in terms of ensuring the reliability of operation of the network and generating equipment, buildings, and other facilities of the technological infrastructure.

Membership of the Board of Directors Reliability Committee			
(established by the deci-	28, 2017 to July 26, 2018 sion of the Board of Directors, 5 dated June 27, 2017)	acting from July 27, 2018 to date (established by the decision of the Board of Directors, Minutes No. 200 dated July 30, 2018)	
Full name	Position	Full name	Position
Mikhail Vladimirovich Fedorov (Chairman)	Director for Production, Gazprom Energoholding LLC.	Mikhail Vladimirovich Fedorov (Chairman)	Director for Production, Gazprom Energoholding LLC.
Oleg Nikolayevich Ivanov	Deputy Chief Engineer – Head of Office, JSC OGK-2	Oleg Nikolayevich Ivanov	Deputy Chief Engineer – Head of Technical Services Office, JSC OGK-2
Andrey Viktorovich Kalashnikov	Deputy Head of Technical Management — Head of the Department of Retrofitting and Renovation, Gazprom Energoholding LLC	Andrey Viktorovich Kalashnikov	Head of Process Office, Deputy Director for Production, Gazprom Energoholding LLC
Dmitry Igorevich Kayukov	Deputy Head of Office — Head of Operation and Production Management Department, JSC OGK-2	Sergey Arturovich Zaytsev	Deputy Director General for Production — Chief Engineer, OGK-2
Sergey Faritovich Mukhametov	Deputy Head of Technical Management — Head of the Department of Maintenance Activities, Gazprom Energoholding LLC	Sergey Faritovich Mukhametov	Deputy Head of Technical Management — Head of the Department of Maintenance Activities, Gazprom Energoholding LLC
Sergey Aleksandrovich Petelin	Head of Production Department, Deputy Director	Sergey Aleksandrovich Petelin	Head of Production Department, Deputy Director for Production,

Membership of the Board of Directors Reliability Committee			
	28, 2017 to July 26, 2018	acting from July 27, 2018 to date (established by	
(established by the decis	sion of the Board of Directors,	the decision of the B	oard of Directors, Minutes
Minutes No. 175 dated June 27, 2017)		No. 200 dated July 30, 2018)	
Full name	Position	Full name	Position
	for Production, Gazprom		Gazprom Energoholding
	Energoholding LLC		LLC
Mikhail Vladimirovich	Head of Office, JSC Gazprom	Mikhail	Head of Office, JSC
Sorokin		Vladimirovich	Gazprom
		Sorokin	

Currently, the Committee includes no independent directors:

Report on the Work of the Reliability Committee in 2018		
Number of Meetings	Most important matters and recommendations to the Board of Directors	
1	The Committee discussed a number of matters, including:	
	• report on the repair program in Q2 as well as Q1–Q2, 2018	
	• report on the investment program in Q2 as well as Q1–Q2, 2018	
	• analysis of accidents and economic damage in Q2 as well as Q1–Q2, 2018	
	• performance against KPI targets in Q2 2018;	
	• industrial accidents in Q2 2018;	
	• R&D program in Q1–Q2 2018;	
	• preparations for the heating season 2018–2019	
1	The Committee discussed R&D plans for 2018 as well as R&D projects for 2019 to 2021.	
1	The Committee considered the following matters:	
	– Implementation of repair and investment programs. Accident analysis.	

Personnel and Remuneration Committee:

• develops and submits recommendations to the Board of Directors on the issues related to personnel matters, remunerations to employees, and social policy of the Company.

Membership of the Board of Directors Personnel and Remuneration Committee			
acting from June 28	, 2017 to July 26, 2018	acting from July 27, 2018 to date (established by the	
(established by the d	ecision of the Board of	decision of the Board of Directors, Minutes No. 200	
Directors, Minutes No. 175 dated June 27, 2017)		dated July 30, 2018)	
Full name	Position	Full name	Position
Pavel Olegovich	First Deputy Director	Pavel Olegovich	First Deputy Director
Shatskiy (Chairman)	General of Gazprom	Shatskiy (Chairman)	General of Gazprom
	Energoholding LLC		Energoholding LLC
Aleksandr Vladimirovich	Deputy Head of Office —	Andrey Igorevich	Deputy Head of Office, JSC
Rogov	Head of Department, JSC	Dmitriyev ²⁵	Gazprom
	Gazprom		
Aleksandr Viktorovich	Executive director of the	Aleksandr Viktorovich	Executive director of the
Shevchuk	Professional Investors	Shevchuk	Professional Investors
	Association		Association
-	-	Denis Viktorovich	Advisor to Executive
		Kulikov	Director of the Professional
			Investors Association
-	-	Irina Yurievna	Deputy Head of Office, JSC
		Korobkina	Gazprom

²⁵ OGK-2 Board of Directors established a 6-person Committee, see Minutes No. 200 dated July 30, 2018. Andrey Igorevich Dmitriyev was appointed a Committee member.

119

Membership of the Board of Directors Personnel and Remuneration Committee				
acting from June 28.	, 2017 to July 26, 2018	acting from July 27, 201	8 to date (established by the	
(established by the decision of the Board of		decision of the Board of	Directors, Minutes No. 200	
Directors, Minutes No. 175 dated June 27, 2017)		dated Ju	ly 30, 2018)	
Full name	Position	Full name	Position	
r un name	r osition	r un name	Position	
- run name	- FOSITION	Aleksandr Vladimirovich	Deputy Head of Office —	
-	- Fosition		_ 0.0.4.0	

Currently, the Committee includes two independent directors: A.V. Shevchuk and D.V. Kulikov

Report of the Personnel and Remuneration Committee for 2018		
Number of Meetings	Most important matters and recommendations to the Board of Directors	
1	The Committee discussed a number of matters, including:	
	• approving the Personnel and Remuneration Committee's plans for 2018 to 2019;	
	• annual evaluation of the Company's Corporate Secretary and their work.	

Corporate Secretary

The Corporate Secretary ensures the operation of mechanisms put in place for shareholders to exercise their rights and protect their interests, including compliance with the procedure for holding the General Shareholders Meeting; performs the functions of the Secretary of the General Meeting and the Board of Directors; makes arrangements for activities of governance and control bodies and interaction between the Company's Board of Directors and its management; ensures storage, disclosure and provision of information about the Company; takes measures to maintain corporate traditions and settle disputes and conflicts; and monitors that the company's interests are observed, including in relations with the Regulator and government authorities.

Aleksey Mikhailovich Gusev was appointed the Corporate Secretary of OGK-2 by the Board of Directors' resolution dated September 30, 2016. Minutes No. 154. To date, Aleksey Mikhailovich Gusev is the Deputy Director for Corporate and Property Matters, Head of the Corporate Office, Gazprom Energoholding LLC; he is also the Corporate Secretary of JSC Mosenergo, and Secretary of the Board of Directors, JSC MIPC. The Corporate Secretary does not own, directly or indirectly, any of the Company's shares, nor does he have any conflict of interest, including any conflict of interest due to involvement with the Company's competitors and their governance. The Company also has the Corporate Secretary Regulations approved by the JSC OGK-2 Board of Directors (Minutes No. 165 dated December 30, 2016), setting forth the main functions of the Corporate Secretary.

Apart from the Corporate Secretary, functions of the Company's Corporate Secretary are also performed by the Department for Corporate and Property Relations under the Office for Corporate and Legal Matters.

Transfer of the Management Board's Functions to the Sole Executive Body.

By the OGK-2 AGMS Resolution dated June 26, 2018 the powers of the Sole Executive Body (SEB) were transferred to the managing organization, Gazprom Energoholding LLC (197198 St. Petersburg, 16 Dobrolyubov ave., Bld. 2, Lit. A, office 11, TIN 7703323030, OGRN 1037739465004).

Transfer of the SEB powers to the managing organization will reinforce the control over the compliance with the Gazprom Group's corporate governance standards while better monitoring the implementation of strategic and operational decisions in the management of power engineering assets.

The managing organization shall have rights and responsibilities to govern the Company under the law of the Russian Federation, the Company's Articles of Associations, and the agreement made with the Company. The managing organization shall be responsible for handling the Company's current businesses except matters referred to the General Meeting of Shareholders or to the Board of Directors.

The Management Board was a collegial executive body managing the Company's current businesses until June 26, 2018, when the Board of Directors decided to terminate the Management Board's powers, see Minutes No. 195 dated May 22, 2018. Pursuant to the revised Articles of Association approved by the Annual General Meeting of Shareholders on June 26, 2018 and registered with the Interdistrict Inspectorate No. 11 of the Federal Tax Service in Stavropol Krai on August 16, 2018, the Company no longer has a collegial executive body.

OGK-2 Management Board members and their details (data applicable to the Management Board acting from January 1 to June 26, 2018, and are **valid for the latter date**).

Full name	Stanislav Anatolievich Ananyev
Year of birth:	1971
Education, qualification level	Higher education, graduated from Plekhanov Russian
	University of Economics, Candidate of Economic Sciences.
Employer and Job	Director General, Chairman of the Management Board,
	OGK-2.
Membership in the Boards of Directors of other	Member of the Board of Directors, JSC "Trade System
companies	Administrator"
Membership in the Management Board /	Chairman of the Management Board, OGK-2.
Chairmanship of the Management Board /	
Deputy Chairmanship of the Management Board	
Job positions, including job positions occupied in	2013 to 2016: Member of the Management Board – First
other companies, in the last 5 years	Deputy Chairman of the Management Board of JSC Trade
	System Administrator.
	2013 to 2017: Joint Stock Company Trade System
	Administrator, member of the Board of Directors.
	2016 to date: Director General of OGK-2.
	2017 to date: Director General of OGK-Investproekt LLC.
Ownership (either direct or indirect ownership)	0.007% ordinary shares directly owned.
of the shares in the Company	
A conflict of interest (including those conflicts of	No
interest that are related to the participation of	
these persons in the management bodies of	
competitors of the Company)	

Full name	Oleg Vladimirovich Vergeychik
Year of birth:	1970
Education, qualification level	Higher education; graduated from the Krasnoyarsk State Technical University
Specialized trainings and certificates (for	Graduated from the Academy of National Economy under the
example, MBA)	Government of the Russian Federation (Master of Business
	Administration)
Employer and Job	Director of Surgutskaya GRES-1, an OGK-2 branch.
Membership in the Management Board /	Member of the Board, OGK-2
Chairmanship of the Management Board /	
Deputy Chairmanship of the Management	
Board	

Job positions, including job positions occupied in other companies, in the last 5 years	2013: Director of Pskovskaya GRES, an OGK-2 branch. 2013 to date: Director of Surgutskaya GRES-1, an OGK-2 branch	
Ownership (either direct or indirect ownership)	No owned OGK-2 ordinary shares	
of the shares in the Company		
A conflict of interest (including those conflicts of	No	
interest that are related to the participation of		
these persons in the management bodies of		
competitors of the Company)		

Full name	Larisa Vladimirovna Klishch			
Year of birth:	1975			
Education, qualification level	Higher education; graduated from Krasnoyarsk State			
	Technical University and Krasnoyarsk State University.			
Employer and Job	Chief Accountant of OGK-2.			
	Chief accountant, Gazprom Energoholding LLC.			
Membership in the Management Board /	Member of the Board, OGK-2			
Chairmanship of the Management Board /				
Deputy Chairmanship of the Management				
Board				
Job positions, including job positions occupied	2013 to date: Head of the Department of Tax Accounting,			
in other companies, in the last 5 years	Deputy Chief Accountant for Tax Accounting, Deputy Chief			
	Accountant, First Deputy Chief Accountant, Chief			
	Accountant, OGK-2.			
	2015 to date: Deputy Chief Accountant, Chief Accountant,			
	Gazprom Energoholding LLC.			
Ownership (either direct or indirect ownership)	No owned ordinary OGK-2 shares.			
of the shares in the Company				
A conflict of interest (including those conflicts of	No			
interest that are related to the participation of				
these persons in the management bodies of				
competitors of the Company)				

Full name	Sergey Nikolaevich Popovskiy	
Year of birth:	1971	
Education, qualification level	Higher, graduated from the RSEU, Candidate of Economic	
	Sciences	
Employer and Job	Deputy Director General for Economics and Finance, OGK-	
	2.	
Membership in the Management Board /	Member of the Board, OGK-2	
Chairmanship of the Management Board /		
Deputy Chairmanship of the Management		
Board		
Job positions, including job positions occupied	2013 to 2014: Director General of Energopromsbyt LLC.	
in other companies, in the last 5 years	2013 to 2015: Chairman of the Board of Directors, JSC TGK-	
	14.	
	2016 to date: Deputy Managing Director for Economics and	
	Finance, OGK-2	
Ownership (either direct or indirect ownership)	No owned ordinary OGK-2 shares.	
of the shares in the Company		
A conflict of interest (including those conflicts of	No	
interest that are related to the participation of		
these persons in the management bodies of		
competitors of the Company)		

Full name	Aleksandr Ivanovich Lyspak	
Year of birth:	1960	

Education, qualification level	Higher education, graduated from the Krasnoyarsk		
	Polytechnic Institute, majoring in Heat Engineering.		
Employer and Job	Director of Krasnoyarskaya GRES-2, an OGK-2 branch.		
Membership in the Management Board /	Member of the Board, OGK-2		
Chairmanship of the Management Board /			
Deputy Chairmanship of the Management			
Board			
Job positions, including job positions occupied	2013 to date: Director of Krasnoyarskaya GRES-2, an OGK-		
in other companies, in the last 5 years	2 branch.		
Ownership (either direct or indirect ownership)	No owned ordinary OGK-2 shares.		
of the shares in the Company			
A conflict of interest (including those conflicts of	No		
interest that are related to the participation of	\mathbf{f}		
these persons in the management bodies of	\mathbf{f}		
competitors of the Company)			

Full name	Igor Yurievich Podkin	
Year of birth:	1973	
Education, qualification level	Higher education: graduated from the Krasnoyarsk Higher	
	Command School of Radioelectronics for Air Defense,	
	Moscow University of the MIA of Russia, and Higher	
	Business School of the Lomonosov MSU. Holds an MBA	
	degree.	
Employer and Job	Deputy Director General for Corporate Veil, OGK-2.	
Membership in the Management Board /	Member of the Board, OGK-2	
Chairmanship of the Management Board /		
Deputy Chairmanship of the Management		
Board		
Job positions, including job positions occupied	2014: Deputy Director of Branch No. 20, JSC MIPC.	
in other companies, in the last 5 years	2014 to 2015: Head of the Corporate Veil Office, OGK-2.	
	2015 to date: Deputy Director General for Corporate Veil,	
	OGK-2.	
Ownership (either direct or indirect ownership)	No owned ordinary OGK-2 shares.	
of the shares in the Company		
A conflict of interest (including those conflicts of	No	
interest that are related to the participation of		
these persons in the management bodies of		
competitors of the Company)		

Full name	Sergey Arturovich Zaytsev		
Year of birth:	1970		
Education, qualification level	Higher education, graduated from Moscow Power Engineering Institute (Technical University)		
Employer and Job	Deputy Director General for Production — Chief Engineer, OGK-2.		
Membership in the Management Board /	Member of the Board, OGK-2		
Chairmanship of the Management Board /	'		
Deputy Chairmanship of the Management	t		
Board			
Job positions, including job positions occupied	2013 to 2017: Director of JSC Mosenergo branch, CHPP-26,		
in other companies, in the last 5 years	JSC Mosenergo		
Ownership (either direct or indirect ownership)	No owned ordinary OGK-2 shares.		
of the shares in the Company			
A conflict of interest (including those conflicts of	No		
interest that are related to the participation of			
these persons in the management bodies of			
competitors of the Company)			

Conflicts of Interest and Kinship

None of the members of the Management Board of JSC OGK-2 has family relations with other members of the management bodies and/or bodies that supervise financial and economic activities of the Company.

None of the members of the Management Board of JSC OGK-2 has received loans (credits).

The Conflict of Interest Committee did not identify any conflicts of interest with the members of the Company's Management Board in 2018.

Internal Audit Commission

Internal Audit Commission is a collegial body and is elected by the General Meeting of Shareholders to exercise control over financial and economic activities of the Company. The Internal Audit Commission is a collegial body composed of five members. The procedure for operation of the Internal Audit Commission is regulated by the applicable provisions of the Articles of Association of the Company and the Regulation on the Internal Audit Commission.

Members of the Internal Audit Commission			
acting from June 03, 2017 to June 26, 2018		acting from June 27, 2018 to the present day	
(established by the resolution of the Annual General		· ·	by the resolution of the Annual
Meeting of Sh	areholders, Minutes No. 11 dated		g of Shareholders, Minutes No. 12
	June 2, 2017)		ated June 26, 2018)
Full name	Position	Full name	Position
Margarita	First Deputy Head of the	Margarita	First Deputy Head of the
Ivanovna	Management Board Administration	Ivanovna	Management Board
Mironova	— Head of the Department, JSC	Mironova	Administration — Head of the
(Chairman)	Gazprom	(Chairman)	Department, JSC Gazprom
Yuriy	Head of the Internal	Yuriy	Head of the Internal
Andreyevich	Auditing Department of Gazprom	Andreyevich	Auditing Department of Gazprom
Linovitskiy	Energoholding, LLC under the	Linovitskiy	Energoholding, LLC under the
	Internal Audit Project of Gazprom		Internal Audit Project of Gazprom
	Personnel LLC.		Personnel LLC.
Aleksandr	Deputy Head of Office, Gazprom	Aleksandr	Deputy Head of Office, Gazprom
Mikhailovich	Energoholding LLC	Mikhailovich	Energoholding LLC
Yuzifovich		Yuzifovich	
Vadim	Deputy Head of Department —	Vadim	Deputy Head of Department —
Kasymovich	Head of Office, JSC Gazprom	Kasymovich	Head of Office, JSC Gazprom
Bykulov		Bykulov	
Denis	Head of the Financial Investment	Denis	Head of the Financial Investment
Anatolyevich	and Investor Relations Department,	Anatolyevich	and Investor Relations
Korshnyakov	Gazprom Energoholding LLC	Korshnyakov	Department, Gazprom
		j	Energoholding LLC

Internal Audit Department

The Internal Audit Department was established in accordance with the Organizational Structure of the OGK-2 Executive Arm as approved by the Board of Directors in 2012.

The Department is functionally subordinate to the Board of Directors and is administratively subordinate to the Director General. As of December 31, 2018, the Department consisted of 3 persons.

The main objective of the Department is to independently and objectively evaluate the reliability and efficiency of systems, processes, and operations in all of the Company's structural subdivisions, branches, and subsidiaries, as well as to improve the same.

Accordingly, the Internal Audit Department performs the following principal functions:

- internal audits and sundry audits to improve the performance of the Internal Control System;
- generalization and analysis of actual breaches in the Company's financial and economic activities to handle the aftermath of, and prevent such breaches;
- evaluating the Internal Control System, the Risk Management System, and the corporate governance of the Company to improve their efficiency;
- Drafting proposals to improve the performance of the Internal Control System

External auditor

The External Auditor is approved by the General Shareholders Meeting of JSC OGK-2 on an annual basis. The auditor is responsible for auditing financial and business performance of the Company according to the legal regulations of the Russian Federation under a relevant agreement signed with the auditor.

The election of independent audit firms has a competitive basis. Participants must meet the following requirements:

- the participant must be a commercial organization that provides audit and audit-related services;
- the participant must be a member of a self-regulating organization of auditors;
- the participant must have an auditor's liability insurance policy;
- the participant must have employees who have been certified to conduct an audit in accordance with the requirements of the applicable laws of the Russian Federation;
- the participant must not be in liquidation or bankruptcy;
- the participant must not have a resolution on suspension of activity issued in respect of the participant according to the procedure established by the applicable provisions of the Administrative Code of the Russian Federation as of the date of filing the application to participate in the request for proposals;
- the participant must not be listed in the register of unfair suppliers;
- the participant must have experience in providing services in the last three years in the field of the audit of accounting (financial) statements of power generating companies compiled in accordance with applicable RAS and IFRS requirements;
- the specialists proposed by the participant to participate in the audit of the IFRS consolidated financial statements must possess internationally recognized qualification (ACCA, ACA, CPA, WP, or CA diplomas);
- the participant must have the status, reputation, and experience of working with companies whose shares are included in the quotation list of the second level of the Moscow Exchange (since JSC OGK-2 is a public company whose shares are included in the quotation list of the second level of Moscow Exchange).

The election of independent audit firms for 2018 was done through an open request for proposals. The contract for auditing services will be entered into by and between JSC OGK-2 and the winner of the public price inquiry after approval of the winner as the auditor of JSC OGK-2 by the Annual General Meeting of Shareholders of the Company.

The Annual General Meeting of Shareholders, which was held on June 26, 2018 (Minutes No. 12 dated June 26, 2016) appointed Joint Stock Company BDO Unicon the auditor of the financial statements of JSC OGK-2 under RAS and IFRS for 2018²⁶.

Auditor's	s remuneration	for 2018.	thousand rubles

Subject matter of contract	Value of services rendered in 2018 with VAT	Value of services paid in 2018 with VAT
Audit services to audit the accounting statements compiled in accordance with the RAS, and the financial statements in accordance with the IFRS, for 2017.	4,334	7,204
Audit services to audit the interim consolidated financial statements (IFRS) for Q1 and Q2 2018, the accounting statements (RAS) for 2018, and the financial statements (IFRS) for 2018.	3,932	3,932
TOTAL	8,266	11,136

6.5. Remuneration and Incentives

Procedure for Estimating the Remuneration for the Members of the Board of Directors

Members of the Board of Directors of OGK-2 can receive remuneration and/or reimbursement of expenses incurred as a part of their job. Remuneration and compensations for the members of the Company's Board of Directors are set forth in the Articles of Association as well as in the Regulations on the Procedure for Determining Remunerations for the Members of the Board of Directors, as adopted by the Annual General Meeting of Shareholders, Minutes No. 8 dated June 11, 2015).

In accordance with the Regulations, the remuneration of members of the Board of Directors consists of the main and additional components. The main remuneration is paid for participation in each meeting of the Board of Directors in an amount equivalent to four minimum monthly tariff rates of a first category worker set by the industry-specific tariff agreement in electric energy sector of the Russian Federation²⁷. The main remuneration component for each meeting that is paid to the Chairman of the Board of Directors, the Deputy Chairman, or any other person performing the functions of the Chairman of the Board of Directors will be increased by 50 %.

Additional remuneration component is payable to the members of the Board of Directors at the end of the fiscal year provided the Company has received net profits. The minimum monthly tariff rate of the first category established by the branch tariff agreement amounted to 7,194 rubles in the first half of 2016 and to 7,432 rubles in the second half of 2016. The additional remuneration

-

²⁶ Detailed information on the external auditor JSC BDO Unicon is provided in the Annex.

²⁷ Minimum monthly tariff rate of a first category worker is set by the industry-specific tariff agreement in electric energy sector of the Russian Federation; as such, it equaled 7,772 rubles in the first half of 2018, and 7,935 in the second half.

component is paid to the members of the Board of Directors based on the results of the fiscal year in case of receipt of net profit by the Company. The total amount of the additional remuneration element as a result of the Company's activities may not exceed 5 % of the net profit of the Company. The decision to pay additional remuneration to the members of the Board of Directors is adopted by the General Meeting of Shareholders of the Company. The additional remuneration component will not be paid to the members of the Board of Directors who participated in less than half the meetings held by the Board of Directors (from the date of appointment until the date of termination of powers). The additional remuneration component will be paid within one month after the date of the relevant General Meeting of Shareholders of the Company.

Remuneration of the members of the Board of Directors for 2018

Remuneration Elements	thousand rubles
thousand rubles Main remuneration component (for participation in meetings)	2,889
Additional remuneration (as shares in the Company) ²⁸	24,510
Total	27,399

Directors' Transactions Involving the Company's Shares in 2018

• receipt of shares in JSC OGK-2 by members of the Company's Board of Directors (ordinary registered uncertificated shares, GRN 1-02-65105-D dated April 19, 2007) as additional remuneration according to the decision of the annual General Meeting of Shareholders of JSC OGK-2 dated June 26, 2018 (Minutes No. 12 dated June 26, 2018):

Full name of a Board of Directors member	Transaction date	Number of received shares
Denis Vladimirovich Fedorov	August 14, 2018	6,694,957
Denis Viktorovich Kulikov	September 19, 2018	6,694,957
Yevgeniy Nikolaevich Zemlyanoy	August 31, 2018	6,694,957
Roman Eduardovich Abdullin	September 11, 2018	6,694,957
Irina Yurievna Korobkina	August 15, 2018	6,694,957
Aleksandr Vladimirovich Rogov	August 14, 2018	6,694,957
Yuriy Yefimovich Dolin	September 6, 2018	6,694,957
Stanislav Anatolievich Ananyev	August 22, 2018	6,694,957
Pavel Olegovich Shatskiy	August 29, 2018	6,694,957
Aleksandr Viktorovich Shevchuk	August 22, 2018	6,694,957

Remuneration of the members of the Management Board²⁹

The payment system for the members of the Management Board of OGK-2 is determined by applicable provisions of employment contracts as well as the Regulations "On Remuneration and Motivation of Top Managers" approved by the Board of Directors on June 10, 2015 (Minutes No. 127 dated June 10, 2015). These Regulations establish a system of bonuses based on the results of the key performance indicators (KPIs) for the reporting periods (quarter and year). Quarterly and

-

²⁸The amount paid based on the results of the fiscal year 2017.

²⁹ The Management Board was a collegial executive body managing the Company's current businesses until June 26, 2018, when the Board of Directors decided to terminate the Management Board's powers, see Minutes No. 195. Pursuant to the revised Articles of Association approved by the Annual General Meeting of Shareholders on June 26, 2018 and registered with the Interdistrict Inspectorate No. 11 of the Federal Tax Service in Stavropol Krai on August 16, 2018, the Company no longer has a collegial executive body.

annual KPIs, their values, method of calculation, and the procedure for calculating the amount of the premium must be approved by the Board of Directors.

The amount of the quarterly bonus constitutes up to 50% of the salary subject to compliance with established KPI values. The amount of the annual bonus constitutes up to six salaries subject to compliance with established KPI values. In addition, the Regulations on remuneration and motivation of top managers provide for the following one-off bonus payment types:

- bonuses for the performance of a particular indicator established by the Board of Directors (special bonuses);
- bonuses for the performance of critical tasks;
- bonuses in the event of awarding senior management with government, industry, and corporate awards.

Remuneration of the members of the Management Board (including the Chairman) for 2018

Remuneration Elements	thousand rubles
Remuneration for involvement with a governance body	2,883
Wage	26,374
Bonuses	23,513
Commissions	0
Other types of remuneration	11,571
Total	64,341

Remuneration of the Director General³⁰

Remuneration of the Director General of JSC OGK-2 is determined in compliance with the concluded employment contract and applicable provisions of the Regulations On Remuneration and Motivation of Top Managers approved by the Board of Directors of JSC OGK-2 on June 10, 2015 (Minutes No. 127 dated June 10, 2015). The Director General's remuneration includes a base salary and a performance bonus based on the performance of quarterly and annual key performance indicators (KPIs) established by the Board of Directors of the Company and in the event of performance of critical objectives of the Board of Directors and awarding the Director General with state and industry awards.

Remuneration for the Managing Organization

Remuneration for the managing organization is defined in the Agreement to Transfer the Powers of the Company's Sole Executive Body to the Managing Organization; in 2018, it totaled 39,530,205 rubles per quarter with VAT.

Compensations, thousand rubles

Name of the governance body

Board of Directors

14

Managing organization

Management Board

0

Remuneration of the Members of the Internal Audit Commission

³⁰ Prior to July 4, 2018 S.A. Ananyev acted as the Sole Executive Body, the Director General. By the OGK-2 AGMS Resolution dated June 26, 2018 the powers of the Sole Executive Body (SEB) were transferred to the managing organization, Gazprom energoholding LLC (197198 St. Petersburg, 16 Dobrolyubov ave., Bld. 2, Lit. A, office 11, TIN 7703323030, OGRN 1037739465004).

In compliance with the applicable provisions of the Articles of Association of the Company and the Regulations On the Payment of Remuneration and Compensation to Members of the Internal Audit Commission, the members of the Internal Audit Commission of JSC OGK-2 are paid remuneration and/or compensation for the expenses related to the performance of their functions.

Members of the Internal Audit Commission receive a one-off payment for their participation in the inspection of the Company's financial and business activities. The amount paid equals twenty-five minimum monthly wages of a first grade worker; the amount of minimum monthly wages is established by an industry-wide tariff agreement of the power sector of the Russian Federation for the period of inspection. Chairman of the Internal Audit Commission will be paid remuneration in the amount of 150%. In 2018, members of the Internal Audit Commission received remunerations in the amount of 930 thousand rubles.

6.6. Conflict of Interest Prevention and Settlement Policy

OGK-2 has the following measures in place to identify and prevent conflicts of interest:

- analyzes and systematizes information about the chain of owners of its counterparties, including beneficial owners (including ultimate beneficiaries) and mandatorily requests supporting documents, which are then used to perform security checks of the authenticity of provided information;1
- a Committee for Conflicts of Interest established in its current membership by Order No. 272 dated June 27, 2018 pursuant to the Regulations on the Committee for Conflicts of Interest as approved by Order No. 1307 dated December 3, 2014. Procedure for Interaction with Contractors for Obtaining Information about the Chain of Owners, including Beneficiary Owners (including Ultimate Beneficiaries) and/or the Members of Executive Bodies of Counterparties of OGK-2, as approved by the Order No. 926 dated September 22, 2014:
- to prevent any conflict of interest, every candidate seeking employment with the Company, the Company's employees and their close relatives are thoroughly checked in accordance with the effective law on personal data protection.

Committee for Conflicts of Interest

The Committee for Conflicts of Interest consists of 5 persons. The Committee is chaired by Igor Yurievich Podkin, OGK-2 Deputy Director General for Corporate Veil. The main objectives of the Committee are as follows:

- adoption of decisions on transactions in case of incomplete disclosure of information about the chain of owners of a counterparty or in case of refusal to disclose such information;
- adoption of decisions on the settlement of conflicts of interest should they arise;
- development of tactics and technique for identification, prevention, and settlement of conflicts of interest.
 - In 2018, the Committee held 16 meetings and discussed 39 matters.

Mostly, the matters considered in 2018 were associated with the adoption of decisions on the Company's transactions in cases of incomplete disclosure of information about the chain of owners of contractors of a counterparty or refusal to disclose such information. No conflicts of interest on the part of the Board of Directors or executive bodies were identified.

6.7. Anticorruption Policy

OGK-2 implements takes action to curb corruption in strict compliance with the applicable laws of the Russian Federation, in particular:

- Federal Law No. 273-FZ dated December 25, 2008 On Combating Corruption;
- Decree of the President of the Russian Federation No. 309 dated April 4, 2013 On the Implementation of Individual Provisions of the Federal Law On Combating Corruption;
- order of the Chairman of the Government of the Russian Federation No. VP-P13-9308 dated December 28, 2011;
- departmental and local regulatory acts.

There have been developed standards and procedures to ensure the Company operates on a fair basis; those include procedures adopted to identify and prevent corruption, including the bribery of foreign officials.

Systematically, the Company implements planned measures in order to ensure compliance with the corporate interests of the Company and to minimize the risks of causing economic damage. The Company has developed and implements a set of measures aimed at detecting, suppressing, and preventing corruption offenses and at minimizing the adverse effects from them. Pursuant to the corporate procedures, the Company monitors its procurement management, contractual operations, and the incoming inventory.

Since 2014, JSC Gazprom has had a hotline in place that covered the issues of combating fraud, corruption, and embezzlement within the Gazprom Group. Hotline-received complaints are carefully checked and analyzed.

7. Shareholder Value Generation

As a participant of the securities market whose securities are listed on the Russian trading floors (Public Joint Stock Company Moscow Stock Exchange) that recognizes the need to build relationship with securities market participants, shareholders, and other stakeholders, OGK-2 is committed to the principle of information transparency and openness. To this end, the Company regularly and fully informs all the stakeholders about its activities.

The Company discloses information in accordance with the Russian legislation, the Company's Articles of Association, as well as the international corporate governance practices, on the basis of the OGK-2 Regulation on Information Policy as approved by the Company's Board of Directors September 7, 2009 (Minutes dated September 3, 2009 No. 3).

When disclosing information to its shareholders, investors, and other stakeholders, OGK-2 is guided by the following principles:

- Regularity and Efficiency
- Accessibility of Information
- Completeness and reliability of disclosed information
- Maintenance of a reasonable balance between the Company's transparency and serving its commercial interests

Authorized Capital and Shareholder Structure

The authorized capital of the Company as at December 31, 2018 amounted to 40,057,009,047.549 rubles divided into 110,441,160,870 ordinary registered shares with a par value of 0.3627 ruble each. The Company did not issue preferred shares.

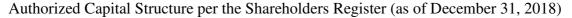
As at December 31, 2018, the register of shareholders of JSC OGK-2 contained 307,147 persons, comprising 306,398 natural persons, 729 legal entities, 16 nominal holders, 3 trustees, and 1 unidentified person's account. The Russian Federation, including constituent entities of the Russian Federation and municipalities, owns 0.000018% of the shares in OGK-2.

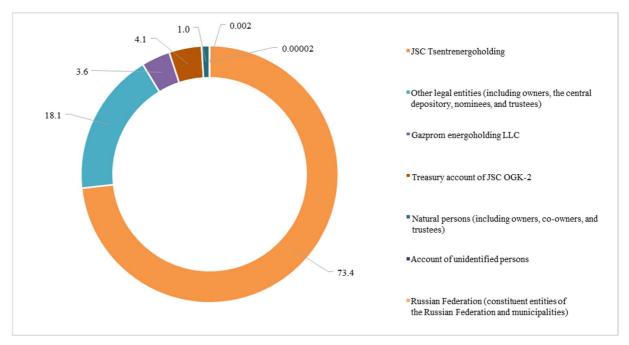
JSC Tsentrenergoholding is the only legal entity keeping over 5% of OGK-2 shares on its accounts as of December 31, 2018 ³¹(73.42% share in the authorized capital³²). There are no natural persons among the Company' shareholders that would hold more than 5% of OGK-2 shares.

-

³¹ Controlled by Gazprom Energoholding LLC (99.591%, direct control) and JSC Gazprom (indirect control).

³² The share of JSC Tsentrenergoholding in the authorized capital of OGK-2 as registered in its name in the Company's Shareholder Register, equaled 46.3% of the Company's authorized capital at December 31, 2018 according to the information from JSC DRAGA (the Company's Registrar). The remaining shares of JSC Tsentrenergoholding (27.1% of the Company's authorized capital) is registered in the name of the nominal holder.





The total share of beneficial ownership of Gazprom Group companies in JSC OGK-2 is 80.3%. In 2018, no changes in the amount of the authorized capital and the structure of major shareholders who have the right to dispose of no less than 5% of the votes of JSC "OGK-2" occurred.

Shares

Shares in JSC OGK-2 are traded on the main trading floor of the Russian stock market (Public Joint Stock Company Moscow Exchange MICEX-RTS). OGK-2 shares have been traded since July 2006 at the stock exchanges of CJSC MICEX Stock Exchange and JSC RTS. November 6, 2009 the Company's shares were included in the first-level A quotation list at MICEX. On May 28, 2013 the Company's shares were transferred from 1st Level Quotation List A to Quotation List B. June 6, 2014, the Company's shares were moved to the second level due to a listing reform.

The shares in JSC OGK-2 were included in the calculation base of the branch index of shares in energy companies MICEX PWR (RTSeu: the currency value) with the share weight of 3.74%, as well as in the calculation base of the index of wide market shares (MICEX BMI) with the share weight of 0.09%, and shares in the companies of small and medium capitalization (MCXSM) with a share weight of 1.42%

No.	Registered Issues of Shares OGK-2	Issue Registration Date	State identification number	Number of Ordinary Shares per Issue	Par Value, rubles
1.	Main issue	May 11, 2005	1-01-65105-D	10,769,803,935	1.0
2.	First issue	March 21, 2006	1-01-65105-D-001D	14,547,265,563	1.0
3.	Second issue	August 31, 2006	1-01-65105-D-002D	44,857,010	1.0
4.	Third issue	August 31, 2006	1-01-65105-D-003D	88,257,396	1.0
5.	Forth issue	August 31, 2006	1-01-65105-D-004D	621,543,725	1.0

6.	Fifth issue	August 31, 2006	1-01-65105-D-005D	409,168,128	1.0
7.	Sixth issue	August 31, 2006	1-01-65105-D-006D	61	1.0
8.	Main issue (after conversion)	April 19, 2007	1-02-65105D	26,480,895,818	0.3627
9.	First issue	August 7, 2007	1-02-65105-D-001D	6,252,026,095	0.3627
10.	Second issue	April 1, 2008	1-02-65105-D-002D	1,452,433	0.3627
11.	Third issue	April 1, 2008	1-02-65105-D-003D	194,036	0.3627
12.	Forth issue	August 25, 2011	1-02-65105-D-004D	26,593,358,578	0.3627
13.	Fifth issue	August 30, 2012	1-02-65105-D-005D	51,113,233,910	0.3627
The	The total number of outstanding shares			110,441,160,870	0.3627

Dynamics of quotations of ordinary shares of JSC OGK-2 as well as MICEX and MICEX Electrical Energy indices for 2017-2018.



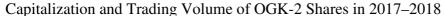
In 2017, the market price per share in JSC OGK-2, according to Bloomberg, dropped by 29.09% from RUB 0.4466 (closure price as of December 29, 2017) to RUB 0.3167 (closure price as of December 29, 2018).

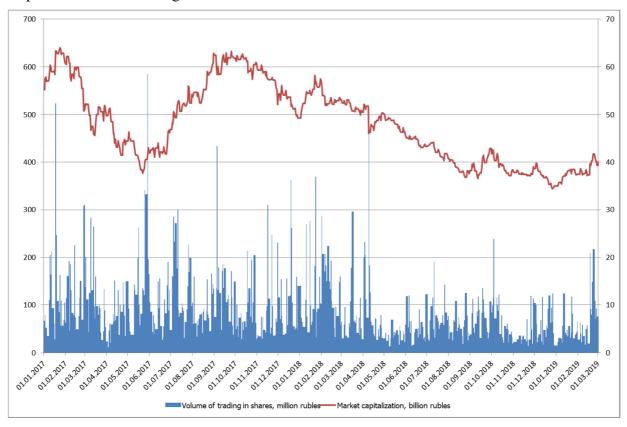
Over the year, the MICEX index dropped by 12.30% from 2,109.74 points as of December 29, 2017 to 2,369 points as of December 29, 2018. The MICEX-Energy index dropped by 11.42% from 1,816.30 points as of December 29, 2017 to 1,608.85 points as of December 29, 2018.

In 2017, the OGK-2 share price trend was in line with the general dynamics of electric power industry and the Russian stock market.

Investors are still interested in Russia's electric power industry as most companies have completed their CSA Investment Programs and have secured cash flow from new capacities for the next few years. However, this factor had already boosted the share prices in the industry in 2016, and did not have such a strong effect in 2017. Investors are so far cautions about the Russian Government-initiated Program for modernization of electricity generation assets, as they fear the risk of inefficient investments. However, they might become more interested in the electric power industry when more information on the program becomes available.

The Company's free-float coefficient calculated by the MICEX-approved method (Minutes No. 12 dated March 16, 2018) is 23%.





Depositary Receipts

Part of the OGK-2 shares is traded outside the Russian Federation in compliance with the applicable foreign laws on securities of foreign issuers that certify their rights in respect of such shares.

The program for global depositary receipts (GDRs) for the shares of JSC OGK-2 was launched in October 2007. This program was opened under the Regulation S and the Rule 144A. Each depositary receipt certifies the right against 100 ordinary registered shares in the Company. Opening the program was initiated in order to ensure the rights of holders of depositary receipts of RAO "UES of Russia" who received securities of spun-off companies in proportion to their share in the holding company after its liquidation. The depositary bank of JSC OGK-2 is Deutsche Bank Trust Company Americas.

Information about obtaining the permission of the Federal Committee for the admission of shares of this category (type) to circulation outside the Russian Federation: Order No. 07-1737/pz-n of the Federal Commission for Securities Market of the Russian Federation dated August 7, 2007

	According to the Regulation S	According to the Rule 144A
Number of GDRs (pcs.)	126,922	9,926
Type of GDRs	sponsored	
CUSIP Number	670848100	670848100
ISIN	US 6708482095	US 6708481006
Share of the GDRs in the authorized capital (%)	0.017	
GDR ratio (the number of ordinary shares that correspond	100	
to 1 GDR)		

The total volume of the GDR program for 2018 dropped to 132,969 shares as at December 31, 2018 (0.012% of the authorized capital). The number of GDRs decreased during the reporting period primarily due to the general decline of interest of foreign investors in Russia's power generation assets and, as a consequence, to the low liquidity of the GDR of the Company. In addition, concerns of Western investors who withdrew their money capitals from the Russian Federation in 2014 as a result of the unstable geopolitical situation, which also has an adverse impact both on the Russian stock market as a whole and on individual securities, remain.

Bonds

As at December 31, 2018 OGK-2 had three bonded loans in circulation:

Loan	Date of placement	Maturity date	Coupon Rate	Yield
1P-3R	April 2, 2018	March 31, 2023*	6.95%	6.95%
Б1Р1R	November 18, 2015	November 17, 2020	6.95%	6,95% to 11,50%
Б1Р2R	November 18, 2015	November 17, 2020	6.95%	6,95%% to 11,50%%

^{*}Expected maturity date Clause 9.5.1 of the Terms and Conditions of OGK-2 Stock Exchange Bond Issuance enumerates the cases when early repayment of bonds is possible upon the holder's request.

Credit ratings

February 2, 2018 Fitch Ratings raised:

- the long-term local- and foreign-currency IDR ratings of OGK-2 from BB to BB+ with a Stable outlook;
- the senior unsecured local-currency rating from BB to BB+

Date	Type of rating	Rating value	Rating institution	Link to the rating guideline
February 2 2018	 long-term foreign- and local-currency IDR ratings of the Issuer; senior unsecured local-currency rating 	BB+, Stable outlook		https://www.fitchratings.c om/site/pr/10019058

Dividends

The Dividend Policy of OGK-2 (approved by the Board of Directors August 30, 2017, Minutes No. 178 dated August 30, 2017) has been developed in compliance with the applicable laws of the Russian Federation, the Corporate Governance Code recommended for use by Central Bank of the Russian Federation, as well as by the Company's Articles of Association and internal documents. The Dividend Policy sets out the principles used by the Board of Directors of JSC OGK-2 when drafting recommendations to the General Meeting of Shareholders of the Company for decision-making on profit distribution options, including dividend payments.

The Articles of Association of OGK-2 specify that the Company may adopt decisions (declare) the payment of dividends on outstanding shares, unless otherwise provided for in Federal Law "On Joint Stock Companies", in the first quarter, six months, or nine months of the fiscal year and/or based on the performance in the financial year.

In order to make decisions about payment of dividends, the Board of Directors of OGK-2 submits its recommendations concerning the amount to be paid to the General Meeting of Shareholders of the Company. Dividends are payable after the General Meeting of Shareholders adopts a relevant decision.

In August 2017, the Board of Directors of OGK-2 approved a new revision of the Regulation on the Dividend Policy. It removes the threshold on the payment of dividends in the amount of 5% to 35% of the profits (per RAS). This might potentially increase the share of profits to be paid as dividends, as well as to tie the calculation of dividends to the IFRS-based profits.

In compliance with the Dividend Policy of JSC OGK-2, the amount of dividends is calculated based on the Company's net profit as reflected in the annual financial statements produced in accordance with the requirements of the applicable laws of the Russian Federation. The following principles are observed when calculating the amount of dividends:

- transparency of the mechanism for defining the amount of dividend payment;
- balance between short-term (immediate income) and long-term (Company development) shareholder interests;
- focus on increasing the Company's investment appeal and market capitalization.

The Company may decide to pay (declare) dividends on shares and pay them subject to restrictions per Article 43 of the Federal Law On Joint Stock Companies.

The term of payment of dividends to the nominal holder and to the trustee that is a professional participant of the securities market who have been registered in the register of shareholders must not exceed 10 business days; the term of payment of dividends to other persons/entities registered in the register of shareholders of the Company must not exceed 25 business days from the date on which persons entitled to receive dividends are determined. The date on which the persons entitled to receive dividends are determined in compliance with the decision on payment (declaration) of dividends must be neither earlier than 10 days from the date of adoption of the relevant decision nor later than 20 days from the date of adoption of such decision.

In compliance with the Articles of Association of the Company, the person/entity that has not received the declared dividends in connection with the fact that the Company or the Registrar

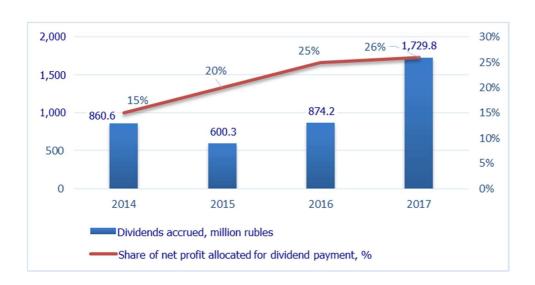
does not have accurate and appropriate information about addresses or bank details or in connection with a delay of the creditor will have the right to demand payment of such dividends (unclaimed dividends) within three years from the date of adoption of the relevant decision on their payment. Upon expiration of such period, declared and unclaimed dividends will be reversed in the retained earnings of the Company and the obligation for their payment will be terminated.

Information about the dividend history of OGK-2

For the period	AGMS resolution adoption date	Declared dividends on all shares, thousand rubles	Declared dividends per share, rubles
9 months 2005	December 23, 2005	67,462	0.006264
2005	April 21, 2006	127,471	0.011836
6 months 2006	September 25, 2006	89,597	0.003539
2006	June 22, 2007	49,599	0.001873
Q1 2007	June 22, 2007	40,402	0.0015257
2010	June 21, 2011	159,611	0.0048759
2011	June 22, 2012	56,905	0.000998761
2014	June 11, 2015	860,562	0.00814151591815
2015	June 8, 2016	600,346	0.00567376233395
2016	June 2, 2017	874,173.7	0.00825304739908
2017	February 26, 2018	1,729,820	0.016319020075

Information on the payment of accrued dividends for 2013–2017:

Indicator	2013	2014	2015	2016	2017
Dividends per ordinary share, rub.	During the	0.0081	0.0057	0.0083	0.0163
Dividends accrued, thousand rubles	specified period, the Issuer made	860,561.7	600,345.6	874,173.7	1,729,820
Share of net profit allocated for dividend payment, %33*	no decision to	14.99	20.00	25.00	26.00
Dividends paid, thousand rubles	dividends.	857,302.6	597,688.9	870,187.4	1,724,412.86



 $^{^{\}rm 33}$ Share of declared dividends in the net profit for the reporting year, %

Auditor's details

Full brand name	Joint Stock Company BDO Unicon
Abbreviated brand name	JSC BDO Unicon
Location	117587 Moscow, 125 Varshavskoye Shosse, Bld. 1,
	Section 11
TIN	7716021332
OGRN	1037739271701
Phone:	(495) 797-5665
Fax	(495) 797-5660
Email address	reception@bdo.ru
Website	www.bdo.ru
Auditor's membership in self-regulated auditor	Russian Union of Auditors (Association), ORNZ
organizations	11603059593

Registrar's details

Full brand name	Joint Stock Company Specialized Registrar, Holder of
	Gas Industry Shareholder Registers
Abbreviated brand name	JSC DRAGA
Location	Russian Federation, 117420 Moscow, 71/32
	Novocherkassushkinskaya ul.
Postal address	Russian Federation, 117420 Moscow, 71/32
	Novocherkassushkinskaya ul.
Phone:	(495) 719-40-44, fax: (495) 719-45-85, (495) 719-81-
	66
E-mail	info@draga.ru
Website	www.draga.ru

Contact details

Company's details

Full brand name	Public Joint Stock Company Second Generating Company of the Wholesale Electricity Market
Abbreviated brand name	JSC OGK-2
Legal address	356126 Russian Federation, Stavropol Krai,
Postal address	Izobilnensky District, Solnechnodolsk 196140 St. Petersburg, 66 Petersburgskoye Shosse, Bld. 1, Lit. A
Phone:	(812) 646-13-64
E-mail	office@ogk2.ru
State registration date	March 9, 2005
State registration authority	Inspectorate of the FTS of Russia in the Izobilnensky District, Stavropol Krai
TIN	2607018122
OGRN	1052600002180
KPP	997650001, 260701001
codes:	OKVED 35.11.1, OKPO 76851389
Settlement account	No.40702810750010004720
Bank	Central Branch of Rossiya Bank
BIC	044525220
Correspondent account	No. 30101 810 4 5250 000220

Managing Director	Artyom Viktorovich Semikolenov
Chief Accountant	Larisa Vladimirovna Klishch

Contact persons for shareholders and investors

Yelena Yegorova (Deputy Head of Office — Head of Department of Corporate and Property Relations, Office for Corporate and Legal Work)

Phone/Fax: (812) 646-13-64, e-mail: EgorovaEN@ogk2.ru

Natalya Grizel (Head of Projects, Department of Corporate and Property Relations, Office for Corporate and Legal Work):

Phone/Fax: (812) 646-13-64, e-mail: Grizel.Natalya@ogk2.ru

Contacts for Media

Alevtina Tolstykh (Head of the PR and Authorities Department)

Phone: (812) 646-13-64, email: Tolai@ogk.ru

Vadim Tikhonov (Press Secretary)

Phone: (812) 646-13-97, email: Tikhonov.Vadim@ogk.ru

List of Annexes

- 1. Additional Statistics
- 2. Corporate Governance Code Compliance Report
- 3. List of the Company's major transactions of 2018
- 4. List of the Company's related-party transactions of 2018
- 5. Characteristics of the Company's primary equipment
- 6. Company's IFRS statements and reporting for 2018
- 7. Company's RAS statements for 2018